CHAPTER 40

ROYAL MARINES OFFICERS AND OTHER RANKS

CONTENTS

SECTION 1 - INTRODUCTION

Para	
4001.	History
4002.	Dress Tables
4003.	Dress When Serving with RN or Other Services
4004.	Royal Marines Reserve Uniform
	SECTION 2 - DISTINCTIONS IN UNIFORM - SENIOR OFFICERS
4005.	General Officers
4006.	Brigadiers and Colonels
4007.	Colonels Commandant and Honorary Colonels
4008.	Distinctions in Uniform - Band Officers
4009.	Distinctions in Uniform - Warrant Officers Class 1
4010.	Distinction in Uniform - WO1 Bandmasters and WO1 Buglers
4011.	Distinctions in Uniform - Drum Majors, Bugle Majors, Musicians and Buglers
4012.	Cap and Beret Badge
4013.	Helmet Plate and Ball Ornament
4014.	Collar Badges
4015.	Corps Badge (Mess Dress for General Officers, Brigadiers and Colonels)
4016.	Letters 'RM' and Corps Pattern Belt
4017.	Rank Badges
4018.	Good Conduct Badges
4019.	Branch, Specialist Qualification, Skill and Special Badges
4020.	Buttons
4021.	Remembrance Poppies
	SECTION 3 - AIGILLETTES, CYPHERS AND LANYARDS
4022.	Aiguillettes
4023.	Royal Cyphers
4024.	Lanyards

ANNEXES

Annex 40A	Royal Marines Dress Tables
Annex 40B	Royal Marines Officers Outfit Scales
Annex 40C	Royal Marines WOs, NCOs and Other Ranks Kit Scales
Annex 40D	Royal Marines Badges and Insignia
Annex 40E	Ilustrations of Royal Marine Badges of Rank and Other Insignia
Annex 40F	Special Boat Service Dress Tables
Annex 40G	Royal Marines Band Service Dress Tables

CHAPTER 40

ROYAL MARINES OFFICERS AND OTHER RANKS

SECTION 1 - INTRODUCTION



Note. The contents of this Chapter should be read in conjunction with Chapter 37 and Chapter 38.

4001. History

The history of Marines in the UK commenced on 28 October 1664 when King Charles II signed an Order in Council for the formation of The Duke of York and Albany's Maritime Regiment of Foot (or The Admiral's Regiment), a regiment distinguished by its yellow coats with red facings. The subsequent century saw various disbandments and the raising of new regiments of Marines, some twenty-three in all, as well as four Invalid Companies. All of these had their own uniforms and distinctions. These early Marine Regiments provided men trained as soldiers for service at sea but were part of the Army. Accordingly, Marine uniforms were military rather than naval in style and followed the Army fashions of the day. The disastrous campaign at Cartagena, in Columbia, in 1741, led Admiral Lord George Anson to conclude that a principal fault had been the chaotic organisation and poor administration of the ten Marine Regiments then in the Army Order of Battle. In 1747 he carried through radical reforms which ensured that any future Marines should only be raised and administered by the Admiralty. As First Lord of the Admiralty in 1755, when war threatened once more, he was able to enact these reforms and thus an Order in Council of 5 April 1755 specified the creation of a Corps of Marines under Admiralty control. This Corps retained the tradition of military style uniforms along with military ranks and rank badges. Since 1755, the Corps has been in continuous existence as a distinct and separate part of the Naval Service. On 29 April 1802, King George III recognised the Corps' loyal service by directing that the Corps should be styled 'Royal' and, in consequence, the white facings on their scarlet coats were replaced by the blue of a Royal regiment. Although Marine Artillery Companies were formed in 1804 and the Royal Marines were designated a Light Infantry corps in 1855, it was not until 1862 that the Corps was formally split into the Royal Marine Light Infantry (RMLI) and the Royal Marine Artillery (RMA). The former wore infantry style uniforms with scarlet tunics whilst the latter wore artillery style uniforms with navy blue tunics. In 1923, the two arms of the Corps were re-merged to become once again the Royal Marines. This amalgamation led to the adoption of navy blue tunics for day dress whilst scarlet was retained for evening wear on mess jackets by officers, WOs and SNCOs. Khaki uniforms were adopted for field service in World War 1 and various forms of khaki uniforms remained in service until 1964, whilst khaki drill (and later stone) uniforms were introduced for tropical wear. In 1964, a lovat green uniform replaced Khaki Service Dress and Battledress for wear as a day undress uniform or alternative parade uniform. In addition to khaki battledress, various forms of combat clothing have been worn since World War 2, often theatre specific. Latterly, these are often tri-service items. In the late 19th Century and up until the 1980s, various orders of blue working dress, such as blue battledress, have been worn, particularly by ships' detachments.

In 1992, recruiting into the RM Band Service was opened to females so female variants of appropriate Orders of RM Dress were introduced. Further detail on the history of RM uniforms can be found in RM Historical Society Special Publication 41 - 'Personal Distinctions - 350 Years of RM Uniforms and Insignia' by John Rawlinson, published in 2014 (ISBN 978-1-908123-09-1).

4002. Dress Tables

Approved orders of dress are promulgated in Dress Tables. Whilst these lay down the standard configurations, commanders should note that, in some cases, variations may be authorized by the appropriate senior officer. This is to take account of particular circumstances which may include factors such as weather, location and context, or practical considerations such as being afloat or taking passage in boats. Details for RM General Service personnel are given in the tables at Annex 40A, whilst those for RM Special Boat Service (SBS) personnel are in Annex 40F and those for RM Band Service personnel are in Annex 40G. Numbers and names are assigned to the various orders of dress for convenience when referring to them. For the Orders of Dress to be worn at Court functions, or at Joint Service functions when members of the Royal Family are present, see the Joint Services Ceremonial Dress Table in Chapter 43. Associated items of equipment worn with various orders of dress are given in the Dress Tables at Annex 40A.

4003. Dress When Serving with RN or Other Services

Royal Marines will conform, when possible, to the number of dress ordered for the Royal Navy. When serving with the other Services, they are to wear the nearest appropriate Dress. For certain ceremonial occasions, however, where RN personnel are wearing No. 1B Dress, the senior RM officer may order No 1A Blue Dress (negative swords) to be worn in lieu of No. 1B Lovat Dress.

4004. Royal Marines Reserve Uniform

Royal Marines Reserve officers, WOs, NCOs and Marines wear the same uniform as regular RM personnel of the same rank. However, Lovat uniform is not on general issue to RMR personnel.

SECTION 2 - DISTINCTIONS IN UNIFORM - SENIOR OFFICERS

4005. General Officers

Articles of uniform for General Officers are of Corps pattern with the following modifications:

- a. **Greatcoat.** Corps pattern blue greatcoats are worn without gorget patches or globe and laurel collar insignia.
- b. **High Collar Blue Tunic.** In No. 1A Dress on ceremonial occasions a blue tunic with stand-up collar (Army pattern No. 1) is worn. The accessories for wearing with this dress comprise:
 - (1) Gold shoulder cords with silver-embroidered rank badges.
 - (2) Crimson and gold waist sash.
 - (3) General Officers' full-dress sword with metal scabbard, crimson and gold sword knot, gold sword slings.
 - (4) Plain white gloves.
 - (5) All buttons are 20mm Corps pattern.
 - (6) Army No. 1 Dress pattern gorget patches.
- c. **Badges**. Royal Marines General Officers wear the same cap/beret badges and badges of rank as prescribed for Army General Officers (see Fig 40E-1a). The large version of the General Officer's cap badge is worn on the peaked cap whereas the small version of the General Officer's cap badge is worn on the beret. Letters 'RM' are not worn.
- d. **Gorget Patches.** General Officers' gorget patches ie. scarlet patches with gold oak leaf embroidery and small 13mm General Officers' buttons (see <u>Fig 40E-4a</u> and <u>Fig 40E-6a</u>) are worn with all orders of dress other than Combat Dress and Mess Dress as follows:
 - (1) **High Collar Blue and White Tunics.** Army No. 1 Dress pattern gorget patches, which are 101mm long to the point and 33mm wide, triangular at the points and rectangular at the base.
 - (2) **Lovat and Stone Tunics.** Army No. 2 Dress pattern gorget patches, which are 90mm long to the point and 33mm wide, triangular at the points and shaped to fit the collar. Those worn on lovat tunics are to have bronze 13mm buttons rather than the anodised 13mm buttons worn on gorget patches on blue or stone tunics.
 - (3) **Shirts.** Patches to be 50mm long to the point and 25mm wide. Worn horizontally on each side of the opening of the collar, point to the rear, the top of the patch being 10mm from the top of the collar. Those worn with Shirt-sleeve

Order Lovat Dress are to be fitted with 13mm bronze buttons whereas those worn with Shirt-sleeve Order Stone Dress are to be fitted with 13mm anodised buttons.

- e. **Cap.** White, plastic-topped, Corps pattern but with gold-embroidered oak leaves all round the peak. ie. two bands of oak leaves (see <u>sub para c</u> above and <u>Fig 40E-2a</u>).
- f. Gloves. White, cotton.
- g. **Scarlet Mess Jacket.** Fitted with blue cloth shoulder straps edged with 13mm oak-leaf pattern gold lace and fastened at point with small 13mm General Officer's button. Silver-embroidered rank badges on shoulder straps. Corps badge (see Para 4015) on each lapel.
- h. White Mess Jacket. Fitted with white drill shoulder straps fastened at point with small 13mm General Officers' button. Miniature anodised rank badges on shoulder straps. Corps badges fitted with Velcro as above.
- i. **Blue Trousers and Overalls.** Scarlet cloth stripe 64mm wide in place of 6mm welt.
- j. **13mm General Officer's Button (Anodised and Bronze).** Raised round button 13mm in diameter with crossed sword and baton surrounded by laurel wreath. Worn by General Officers on gorget patches and the shoulder straps of mess jackets (see Fig 40E-4a).
- k. **20mm RM General Officer's Button.** A Corps pattern anodised button 20mm in diameter for wear only on high collar blue and white tunics.
- I. Items such as General Officers' dress swords, scabbards, sword knots, sword belts and sashes can be obtained from the Ceremonial Store, details of which are as follows:

G4 SNCO JSAU London London Central Garrison Wellington Barracks LONDON SW1E 6HQ

CIV: 0207 414 3351/0207 799 2924

MIL: 94631 3351

rqmsmodmain@hotmail.co.uk

4006. Brigadiers and Colonels

Articles of uniform for Brigadiers and Colonels are of Corps pattern with the following modifications:

a. **Greatcoat.** Blue greatcoats are worn without gorget patches or globe and laurel collar insignia.

- b. **Badges.** Royal Marines Brigadiers and Colonels wear the same cap/beret badges and badges of rank are worn as prescribed for Army Brigadiers and Colonels (see <u>Fig 40E-1b</u>). The large version of the General Staff cap badge is worn on the peaked cap whereas the small version of the General Staff cap badge is worn on the beret. Letters 'RM' are not worn.
- c. **Gorget Patches**. Staff gorget patches ie. scarlet patches with crimson gimp cord and small 13mm Army Staff (EIIR with garter emblem) buttons (see <u>Fig 40E-4b</u> and <u>Fig 40E-6b</u>) are worn with all orders of dress other than Combat Dress and Mess Dress, as follows:
 - (1) **High Collar White Tunics.** Army No. 1 Dress staff pattern gorget patches, which are 101mm long to the point and 33mm wide, triangular at the points and rectangular at the base.
 - (2) **Blue, Lovat and Stone Tunics.** Army No. 2 Dress staff pattern gorget patches, which are 90mm long to the point and 33mm wide, triangular at the points and shaped to fit the collar. Those worn on lovat tunics are to have bronze 13mm buttons rather than the anodised 13mm buttons worn on gorget patches on blue or stone tunics.
 - (3) **Shirts.** Staff clip-on gorget patches are to be 50mm long to the point and 25mm wide. Worn horizontally on each side of the opening of the collar, point to the rear, the top of the patch being 13mm from the top of the collar. Those worn with Shirt-sleeve Order Lovat Dress are to be fitted with 13mm bronze buttons whereas those worn with Shirt-sleeve Order Stone Dresses are to be fitted with 13mm anodised buttons.
- d. **Cap.** White, plastic-topped, Corps pattern but with gold-embroidered oak leaves round the front of the peak (see <u>Fig 40E-2b</u>).
- e. **Scarlet Mess Jacket.** As for General Officers, except that shoulder straps are edged with 13mm, Staff pattern gold lace and fastened at point with small Army Staff (EIIR with Garter Emblem) buttons.
- f. **White Mess Jacket.** As for General Officers, but with small 13mm Army Staff (EIIR with Garter Emblem) buttons for shoulder straps.
- g. **Blue Trousers and Overalls.** Scarlet cloth stripe 45mm wide in place of 6mm welt.
- h. **13mm Army Staff Pattern Button (Anodised and Bronze).** Raised round button 13mm in diameter with the cypher EIIR in the garter emblem. Worn by Colonels and Brigadiers on gorget patches and the shoulder straps of mess jackets.

4007. Colonels Commandant and Honorary Colonels

The policy for Colonels Commandant and Honorary Colonels uniforms is as follows:

a. **Colonels Commandant.** On special occasions Colonels Commandant of the Royal Marines may wear the uniform of their rank on retirement or the approved alternative, which is General Officer's uniform with Colonel's badges of rank.

b. **Honorary Colonels.** On special occasions, Honorary Colonels of the RM and RMR may wear the uniform of their rank on retirement or the approved alternative, which is Corps Uniform (ie. uniform worn by Lieutenant Colonels RM and below) with Colonel's badges of rank.

4008. Distinctions in Uniform - Band Officers

Articles of uniform for officers of the Royal Marines Band Service are of Corps pattern with the following modifications:

a. **No. 1 Dress - Ceremonial Blue Dress.** Blue cloth tunic with stand-up collar (pre-World War 2 Full Dress pattern); with the following accessories for wear with this Dress:

EITHER:

- (1) Gold shoulder cords with silver-embroidered rank badges.
- (2) Crimson waist sash.
- (3) Dress sword with metal scabbard, gold sword knot and sword slings.
- (4) Plain white cotton gloves.

OR

- (5) Blue frock coat with stand-up collar.
- (6) Crimson sash.
- (7) Gold embroidered rank badges.
- b. **No. 1AW Dress Tropical Ceremonial Dress.** White cloth tunic with stand-up collar, white trousers and white shoes. The accessories for wear with this Dress are as for Full Dress Blues above with anodised officers' pattern collar badges.
- c. Wellington Boots. Patent leather officers' pattern Wellington boots may be worn for all appropriate occasions.
- d. Helmet Plate. Officers of RM Band Portsmouth and RM Band CTCRM wear the same special insignia on the helmet plate (not cap or beret) as other ranks of these bands (see Para 4013).
- e. Blue Trousers and Overalls. Scarlet cloth stripe 45mm wide in place of 6mm welt. Overalls may be worn on all appropriate musical occasions.

4009. Distinctions in Uniform - Warrant Officers Class 1

Articles of uniform for WO1s are of RM WOs, NCOs and Marines' pattern with the following modifications:

- a. **Regimental Blue Uniform.** Officers' material and pattern, but tunics are to be fitted with a high collar worn with anodised officer pattern collar badges. Tunic sleeves are to have a subtle crease.
- b. Cap, Plastic, RM. Officers' pattern.
- c. **Helmet WP.** Officers' pattern helmet plate and ball ornament.
- d. Cap and Collar Badges. Officers' pattern.
- e. Blue Lanyard. Officers' pattern.
- f. Boots, Ankle. Officers' pattern.
- g. Tie, Light Khaki Braided. For wear with No. 1B and No. 1C Dress.
- h. **Shoes, Black.** Officers' pattern.

4010. Distinction in Uniform - WO1 Bandmasters and WO1 Buglers

In addition to the articles at <u>Para 4009</u>, WO1 Bandmasters and WO1 Buglers are also entitled to the following articles of uniform:

- a. **No. 1 Dress Ceremonial Blue Dress.** Blue cloth tunic officers' pattern and blue frock coat, both as <u>Para 4008</u> but with appropriate rank badges and worn with blue Band trousers and WO1 parade boots.
- b. **No. 1AW Dress Tropical Ceremonial Dress.** Officers' pattern as in <u>Para 4008</u>, with appropriate rank badges and worn with WO1 parade boots.
- c. **No. 2C Dress Red Sea Rig.** White short sleeved shirt, blue trousers (thick or thin stripe), red cummerbund, black shoes and white leather wrist strap for assignment or rank.

4011. Distinctions in Uniform - Drum Majors, Bugle Majors, Musicians and Buglers

Articles of uniform for ranks of the RM Band Service and Buglers are of RM WOs, NCOs and Marines pattern with the following modifications:

- a. No. 1 Dress Ceremonial Blue Dress (Drum Majors' Pattern). Drum Majors in complement billets are issued with a special, gold-braided ceremonial tunic.
- b. **Wellington Boots and Overalls.** Officers' pattern Wellington boots and overalls will be worn by Drum Majors on ceremonial parades.

c. **Drum Majors' Ceremonial Accessories.** All Drum Majors to wear worsted scarlet sash, dress belt, dress sword with metal scabbard, white sword knot and slings (WO1 Drum Majors to wear gold sword knot and slings), blue sword belt (worn under tunic) and Drum Majors' pattern white gauntlets.

- **Dress Cords Royal.** Dress Cords Royal, silk for Bugle Majors, worsted for other Buglers, are worn as ordered. The method of wearing is the hook at the tassel end is to be secured to a becket sewn underneath the left shoulder strap at the front, as near to the point of the shoulder as practicable. The tassels, when secured, should lie naturally at the front of the left shoulder. The running end should then be taken across the upper chest, over the right shoulder beneath the shoulder strap; the cord between the shoulders lying in a natural curve, being secured to the third button on No. 1 Dress - Ceremonial Blue Dress tunics, second button on No. 1A Dress - Regimental Blue Dress and No. 1AW Dress - Tropical Ceremonial Dress tunics and to the top button on No. 1B Dress - Lovat Dress tunics, between the two toggles provided. Securing of the cord is completed by bringing the running end round the back of the right shoulder, under the armpit, and, except for the lovat tunic, securing the eye at the end to the top button of the tunic. On the lovat tunic the eye is to be secured to a small hook sewn under the right lapel 90mm above the top button. The plait below the eye should curve naturally towards the right armpit. If a drum carriage is worn, the loop across the chest should be underneath, and that part of the cord running from the right armpit, secured over the top of the carriage.
- e. **No. 1 Dress Ceremonial Blue Dress.** A yellow-braided blue cloth tunic is provided for wear by Musicians and Buglers with No. 1 Dress Ceremonial Blue Dress on appropriate occasions. For Band Sergeants, Sergeant Buglers and above the tunic is gold-braided.
- f. **Blue Trousers.** Drum Majors and Musicians wear a broad scarlet stripe (45mm) on serge trousers. WO1 Drum Majors wear a thin stripe on serge trousers when in No. 1A, 1AS Dress and Frockcoat Order.
- g. Locket Union and White Belt. All RMBS personnel (SNCO and below) are to wear a gold-plated locket union with lion and crown design surrounded by 'Gibraltar' above and regimental motto 'Per Mare Per Terram' below. Locket unions are to be attached to a solid plastic white belt in No. 1 Dress Ceremonial Blue Dress (and other uniforms when ordered) and to be worn centrally around the waist. The plastic runners are to fit firmly against the metal bars with the 'tongue' behind (edge of plastic runners to point down). Metal side runners to be fitted as required, prong facing towards the front and pointing out.
- h. Cross Strap and Pouch with Device. With the exception of SNCOs, bass players, bass drummers, tenor drummers and Buglers, all RMBS personnel in No. 1 Dress Ceremonial Blue Dress are to wear a solid plastic cross strap and pouch. The cross strap is to be worn over the left shoulder with the brass buckle positioned immediately in front and below the left shoulder strap and is to lie diagonally across the front of the body, under the uppermost button on the tunic. The pouch is to be positioned centrally in the small of the back with the bottom of the device (lion and crown above regimental motto 'Per Mare Per Terram' scroll) fitted centrally on the pouch immediately above stitching.

- i. No. 1B/1C Dress Lovat Dress. Lovat suits are only to be issued and worn by Directors of Music, Bandmasters, Drum Majors, Bugle Majors (dress cords to be worn), HQBSRM SNCOs, Volunteer Band Instructors and designated RMBS personnel with authority from SO2 Band. Prince's Badge to be worn. Bandmaster, Drum Major and Bugle Major appointments to be worn (these badges are to be locally purchased as required). Musician and Bugler SQ badges are no longer worn (ranks already in possession of an SQ badge may continue to wear it).
- j. **No. 1AW Dress Tropical Ceremonial Dress.** White cloth tunic with stand-up collar, white trousers and white shoes. The accessories for wear with this dress are as for temperate No. 1 Full Dress Blues Ceremonial Dress.
- k. No. 2C (Band) Dress Red Sea Rig. White short sleeved shirt, gold on red rank badges, sewn on white brassard, (WO2s white leather wrist strap for badge of rank or assignment), white epaulette slides with anodised letters 'RM', blue serge trousers, red cummerbund and black shoes. May be worn by RMBS personnel (SNCOs may wear No. 2C Dress in place of Mess Dress if performing as part of an ensemble) when performing on band engagements where guests are wearing No. 2B Mess Undress or No. 2C Red Sea Rig, with the permission of the Mess President. 'Royal Band' shoulder flash (on brassard) and Prince's badges (Velcro attachment) are to be worn in this uniform.
- I. **Maternity Uniform.** Pregnant RMBS personnel are to wear Maternity Uniform iaw Para 3814. Rank/appointment badges and flashes to be worn iaw directions for Half Lovats (cardigan and shirts). Letters 'RM' (bronze) and rank (white on khaki) only to be worn on maternity dress (no Prince's Badge or shoulder flashes) with 'barely black' tights.

4012. Cap and Beret Badge

a. Officers and WO1s

- (1) The Corps badge is worn by all officers below the rank of Colonel and WO1. The Army pattern badge is worn by Colonels and Brigadiers (lion and crown) and General Officers (crossed sword and baton in wreath surmounted by a crown).
- (2) The Corps badge is in two parts: a globe in a laurel wreath and a lion on a crown; the globe in silver, remainder anodised (see <u>Fig 40E-1c</u>). The beret badge worn with Combat and Training Dress is similar but in bronze throughout. The manner of wearing on cap and beret is detailed below.
- b. **WO2s.** A divided (split) badge (ie. lion and crown separate from, and above, the globe and laurel) anodised (including the globe) or bronze, as appropriate, is worn by all WO2s (see Fig 40E-9b).
- c. **NCOs, Marines, Musicians and Buglers.** The globe, laurel, lion and crown badge, anodised or bronze, as appropriate, is worn by all NCOs and Marines in one piece (composite) (see <u>Fig 40E-9c</u>), with the following exceptions:

(1) **RM Band Portsmouth.** On the cap only (not beret) WO2 Bandmaster, Drum Major/Corps Drum Major and all Musicians (excluding Director of Music and WO1 Bandmaster) of RM Band Portsmouth wear a gilt 'bursting grenade' on which is mounted the royal cypher GRV and a St Edward's crown in silver surrounded by a laurel wreath. The 'bursting grenade is to be fitted centrally with the tips of the laurel wreath just touching the white of the cap. The royal cypher EIIR/PP with crown in silver is worn centrally 10mm above the grenade. Corps Bugle Major/Bugle Major and Buglers do not wear these cyphers.

(2) **RM Band CTCRM.** On the cap only, band ranks (not beret) WO2 Bandmaster, Drum Major and all Musicians (excluding Director of Music and WO1 Bandmaster) of RM Band CTCRM wear the anodised divided cap badge with the Prince of Wales' plumes in silver between the globe and laurel and the lion and crown. The globe and laurel is to be fitted centrally with the tips of the laurel wreath just touching the stitching at the top of the red band. The Prince of Wales' plumes to be fitted above the globe and laurel with the bottom of the quills just touching the stitching. The lion and crown is to be worn centrally 10mm above the Prince of Wales' plumes. Buglers do not wear this cypher.

d. Details for Wear

- (1) The composite badge is worn as follows:
 - (a) Caps. Centrally in front of the cap, with the top of the red band running through the crown.
 - (b) Berets. Immediately over the left eye: blue beret centrally within the red patch; green beret 5mm above the leather band. The lining is not to be removed.
- (2) The divided badge is worn as follows:
 - (a) Caps. With the tips of the wreath level with the top of the scarlet band but below the scarlet welt. The base of the lion and crown is to be 10mm above the scarlet band. The lining is not to be removed.
 - (b) Berets. As in Para 4012b but with the crown 10mm above the globe.
- e. SBS badged personnel wear the cloth SBS badge on their berets, 5mm above the leather band centrally over the left eye.
- f. SBS(R) ranks wear the cloth badge on completion of JSF Selection Course, when they reach the level of Sabre Squadron Ready.

4013. Helmet Plate and Ball Ornament

a. Helmet Plate

- (1) **Officers and WO1s.** A gilded metal eight-pointed star with dead and bright rays, and crown above (see Fig 40E-3). On the star a gilded metal laurel wreath and saw-pierced garter with regimental motto 'Per Mare Per Terram'; above the garter a scroll 'Gibraltar' and below it an anchor, in the centre a silver globe. Under the saw-pierced garter, blue enamel. The plate is to be positioned centrally on the front of the helmet with the top crown and bottom central ray in line with the central seam. The points of the lower two rays (either side of the centre) are to just touch the top edge of the helmet band. Directors of Music of the RM Bands wear the appropriate cyphers as detailed in Para 4013.a <u>sub para (3)</u> and Para 4013.a <u>sub para (4)</u>) below.
- (2) WO2s, NCOs, Marines, Musicians and Buglers. A gold-plated metal eight-pointed star with dead and bright rays, and crown above (see <u>Fig 40E-10</u>). On the star a laurel wreath and saw-pierced garter with regimental motto 'Per Mare Per Terram'; above the garter a scroll 'Gibraltar' and below it an anchor, in the centre a globe positioned iaw Para 4013.a <u>sub para (3)</u> above.
- (3) **RM Band Portsmouth.** The Director of Music, WO1/WO2 Bandmaster, Corps Drum Major/Drum Major and all Musicians of RM Band Portsmouth wear two royal cyphers in silver attached to the helmet plate, the cypher GVR over the anchor and below the globe and the cypher EIIR/PP below the crown. Corps Bugle Major/Bugle Major and Buglers do not wear these cyphers. Positioned iaw Para 4013.a <u>sub para (1)</u> above.
- (4) **RM Band CTCRM.** The Director of Music, WO1/WO2 Bandmaster, Drum Major and all Musicians of RM Band CTCRM wear the Prince of Wales' plumes in silver centrally upon the helmet badge above the globe and partially covering the crown. Buglers do not wear this cypher. Positioned iaw Para 4013.a <u>sub para (1)</u> above.

b. Ball Ornament

- (1) **Officers and WO1s.** A threaded gilded metal ball in a gilt leaf cup on a dome base with open vents. The ball ornament is to be worn on top of the helmet, screwed through the fitted lacquered metal ventilator with the central leaf of the cup in line with the front helmet seam and the middle vent hole of the dome in line with the rear helmet seam.
- (2) **WO2s, NCOs, Marines, Musicians and Buglers.** A threaded gold-plated metal ball in a leaf cup on a dome base with closed vents. Worn iaw Para 4013.b sub para (1) above.

4014. Collar Badges

a. Officers (Lt Col and below) and WO1s. A silver globe in anodised laurel wreath (see Fig 40E-11a) or the same badge all in bronze (the latter is only worn on lovat tunics). Worn centrally on the step of the collar of blue, lovat and stone prestige tunics (WO1s on blue tunics with badges set 4mm above the collar seam with the centre of the badge 50mm from the end of the collar). The badge is also worn on No. 1AW Dress - Tropical Full Ceremonial Dress. Worn in a miniature on each lapel of the mess jacket, both scarlet and white, with the centre of the badge 170mm below the neck point of the shoulder seam. On mess jackets, miniature medals are worn below the badge. On greatcoats, the badge is worn on the collar.

b. **WOs, NCOs Marines, Musicians and Buglers.** Metal globe and laurel badges on blue (see Fig 40E-11b) and lovat uniforms. On blue tunics the anodised badges are to be set 5mm above the collar seam with the centre of the badge 50mm from the end of the collar. On lovat tunics the bronze badges are to be worn centrally on the step of the collar, the bottom of the laurel wreath 5mm above the edge of the step. Worn in an anodised miniature version on each lapel of the mess jacket, both scarlet and white, with the centre of the badge 170mm below the neck point of the shoulder seam, by WO2s and SNCOs. On mess jackets, miniature medals are worn below the badge. Collar badges are not worn on other garments.

c. RM Band Service Personnel

- (1) **No. 1 Dress Ceremonial Blue Dress.** JNCOs, Musicians and Buglers wear embroidered yellow on scarlet collar badges on No. 1 Dress Ceremonial Blue Dress. SNCOs wear braided gold on scarlet collar badges. To be set centrally within the collar band, with the centre of the badge 40mm from the end of the collar. Officers and WO1s wear solid silver globe in gold braided laurel wreath collar badges. To be set centrally within the collar band, with the centre of the badge 70mm from the outside edge of the collar.
- (2) **No. 1 Dress Ceremonial Blue Dress (Frockcoat Order).** Officers and WO1s wear solid silver globe in gold braided laurel wreath collar badges. To be set centrally within the collar band, with the centre of the badge 50mm from the outside edge of the collar. With the exception of officers and WO1s (Para 4014 sub para a), RM Band Service personnel do not wear collar badges on No. 1AW Dress Tropical Ceremonial Dress.
- d. **SBS Badged Personnel**. SBS badged personnel including SBS(R) personnel qualified Sabre Squadron Ready wear the metal SBS badge on lovat tunics. Officers and SNCOs wear a miniature SBS badge on each lapel of the mess jacket, with the centre of the badge 170mm below the neck point of the shoulder seam.

4015. Corps Badge (Mess Dress for General Officers, Brigadiers and Colonels)

The Corps badge (globe, laurel, lion and crown, battle honour 'Gibraltar', fouled anchor and Corps motto 'Per Mare Per Terram'), embroidered in gold, is worn by Colonels and above on each lapel of the mess jacket, both scarlet and white, with the centre of the globe 230mm below the neck point of the shoulder seam. On white jackets the badge is to be mounted on Velcro to permit removal when the jacket is washed. Miniature medals are worn above the badge. Miniature pilot's wings (if entitled) are worn above the miniature medals.

4016. Letters 'RM' and Corps Pattern Belt

- a. Block Letters (Size 13mm Anodised or Bronze)
 - (1) Worn in the centre of the shoulder straps below badges of rank and 10mm above the shoulder seam. Worn with all forms of No. 1 Dress, 2C, 3A, 3AW, and 3BW dresses. Not worn by Colonels and above or on raincoats or Band and Buglers' No. 1 Dress Ceremonial Blue Dress.
 - (2) Badged SBS and Sabre Squadron Ready SBS(R) personnel wear the bronze letters SBS in place of RM in the centre of the shoulder straps below badges of rank and 10mm above the shoulder seam of the lovat suit.
- b. Corps Pattern Belt. Worn with the leather buckle on left hip and silver buckle adjusted to fit centrally.

4017. Rank Badges

- a. **Officers.** Rank badges are worn on the chest or shoulder straps, where fitted. On the mess jackets of officers below Colonel they are worn on both lapels, 5mm above the Corps badge.
 - (1) The following type of rank badges will be worn in the order of dress shown:

	No 1B Lovat Dress
Bronze	No 1C Lovat Undress
	No 3A Half Lovats
Black on Olive	No 3C Half Lovats 3B and 3D Training Rig
Green	No 4 Combat Dress
Sand on MTP	No 4 Combat Dress for Operations (if directed by an operational theatre commander)
Anodised	Remaining orders of dress

(2) The badges to be worn are as follows:

Second Lieutenant	Star
Lieutenant	2 Stars
Captain	3 Stars
Major	Crown
Lieutenant Colonel	Crown above 1 star
Colonel	Crown above 2 stars
Brigadier	Crown above 3 stars
Major General	Star above crossed sword and baton
Lieutenant General	Crown above crossed sword and baton
General	Crown above star above crossed sword and baton
Captain General (Duke of Sussex)	Star above crossed sword and baton.
Captain General (Duke of Edinburgh)	Crown above crossed batons surrounded by a laurel wreath

- (3) The devices, as in Para 4017 <u>sub para a</u>, above, are Army pattern. The sword and baton device reversed for right and left shoulders, with the point of the sword to the front in each case. Stars and crowns are to be 16mm size, except on the mess jacket of officers below Colonel, where they are to be 13mm. 13mm anodized miniature badges are also used by Colonels and above on white mess jackets. Crossed sword and baton badges worn on greatcoats, blue tunics, lovat tunics and stone tunics are to have batons which are 40mm long. White mess jackets are to have batons which are 33mm long. Army pattern crossed sword and baton of 48mm long worn on Army greatcoats are not worn by RM Generals. The distance apart of the devices is to be 5mm.
- b. **WOs.** Rank badges are worn on the lower right arm only, except as follows:
- c. Personal Clothing System Combat Uniform (PCS CU) Combat Jackets and Windproof Smocks. Worn on the chest.
- d. **SNCOs and Marines.** Rank badges are worn on the upper right arm only, except as follows:
 - (1) Blue Greatcoat. Gold on red lower right arm only.
 - (2) **PCS CU Combat Jacket and Windproof Smock**. Rank slide worn on chest.
- e. A table showing details is at Annex 40D.

4018. Good Conduct Badges

- a. 'V' shaped stripes, 13mm wide, 127mm across top. Worn point upwards on the left arm with the inner angle of the lowest stripe 7mm above the point of the sleeve slash on the regimental blue and stone tunics.
- b. Good Conduct Badges are only to be worn by Marines, Musicians and Buglers and then only on the regimental blue and stone tunics. They are not worn on Musician and Bugler full dress blue or white ceremonial tunics.

4019. Branch, Specialist Qualification, Skill and Special Badges

- a. The category, description and wear of Branch, Specialist Qualification, Skill and Special badges is shown in <u>Annex 40D</u>.
- b. **Stars and Crowns.** The following class distinction badges are no longer issued: current policy being that all classes of an SQ are to wear the same basic device without crowns or stars. However, an individual in possession of an old SQ badge showing the class of qualification may continue to wear that badge until they qualify for a higher class.
 - (1) Stars and crowns used to be added to the basic specialist qualification badges to indicate the classes of qualification, as follows
 - (a) **Instructor.** Crown above basic device and two stars below.
 - (b) First Class. Crown above basic device.
 - (c) **Second Class.** Star above and star below basic device.
 - (d) Third Class. Star above basic device.
 - (2) When there are letters as part of the basic device, the letters are placed below the star.
- c. **Badges Awarded During Former Service in RN, Army or RAF.** Badges from previous service are not to be worn unless they are badges currently authorised for wear by RM WOs, NCOs and Marines; provided also that the privilege of wearing the badge has not been withdrawn.
- d. **RM Provost Armlets.** The 'MP' armband, as provided for the Royal Military Police, is to be worn immediately above the right elbow. When chevrons are worn on the upper arm, the armband should just cover the lower point of the bottom chevron, with the letters 'M' and 'P' on either wide of the apex of the chevron.
- e. **Unit Police Armlets.** Ranks on unit police duties are to wear the authorised armlet ('NP', 'RP' or 'RMP' as appropriate) on the left sleeve immediately above the cuff of the tunic of greatcoat, or in a similar position on other uniform garments. The armlet is worn on the left wrist when long-sleeved garments are not worn.

f. **Flying Badges.** RN pilot's wings, comprising gold embroidered wings extended behind a silver foul anchor with a crown above with a laurel wreath, are to be worn by all entitled personnel, including all RM personnel who qualified after 1996 via the Defence Elementary Flying Training School. Prior to the institution of Joint Services Flying Training, trainee pilots were awarded wings by the Service whose course they attended: pilots awarded Army or RAF wings may wear these instead of RN wings. The badge is worn as follows:

- (1) **Blue, Lovat and Stone Tunics and Stone Shirts.** Centrally 65mm above the top row of medal ribbons, or if no medal ribbons are worn, 65mm above the left breast pocket.
- (2) **Mess Jackets.** For Lt Cols and below, flying badges are to be worn immediately below the globe and laurel badge on the left lapel, miniature medals being lowered accordingly. The exception is that officers of Colonel's rank and above wear their wings above their miniature medals, which are worn above the Corps Badge.
- (3) **PCS CU Combat Jackets and Windproof Smock.** Worn in approximately the same position as on blue, lovat or stone tunics, although these items do not have pockets.
- g. **Parachutist Badge.** The Army pattern parachutist badge, a parachute with wings, should be worn on the right arm 50mm below the shoulder seam, by personnel who are qualified parachutists, as follows:
 - (1) **Blue and White Tunics.** The full-sized badge in gold on extra dark navy blue. On white tunics the badge is to be mounted on Velcro to permit removal for washing.
 - (2) **Lovat Tunics.** A two-thirds size badge in gold on green.
 - (3) **Mess Jackets.** The miniature badge (length 51mm, height 20mm) gold on scarlet. On white mess jackets the badge is to be mounted on Velcro to permit removal for washing.
 - (4) **Stone Tunics and Shirts.** The full-sized badge in light blue/white on khaki drill.
 - (5) Combat Dress (PCS CU Combat Jackets and Windproof Smock). The full-sized badge in black on green. If black on green badges are not available, the full-sized badge in light blue/white on khaki drill may be worn as an alternative. Foreign parachute wings may be worn just above the top right breast pocket on combat uniforms, but only when serving with the Armed Forces that awarded the wings in the first place.
- h. **King's Badge and Prince's Badge.** The King's Badge and Prince's Badge are to be worn on all orders of dress, including PCS CU, on the left arm, 50mm below the shoulder seam. The colours vary according to the order of dress, as follows:

- (1) Blue Tunics. The full-sized badge in gold on extra dark navy blue.
- (2) **Lovat Tunics.** A two-thirds size badge in gold on green.
- (3) **Mess Jackets.** A two-thirds size badge in gold on scarlet.
- (4) Stone Tunics and Shirts. The full-sized badge in khaki on khaki drill.
- (5) **PCS CU Combat Jackets and Windproof Smocks.** The full-sized badge in black on olive green.
- i. The Commandant General's Shooting Badge. The Commandant General's Shooting Badge, a gold on extra dark navy blue, lovat and scarlet badge, is to be worn on the lower left sleeve of the regimental blue tunic, the lovat tunic and the red mess jacket in place of the standard marksman's badge, by personnel who form or have formed (from 1986 onwards) part of the RM Bisley Shooting Team.

j. Royal Marines Commando Flashes

- (1) All Royal Marines who have completed the Commando Course are to wear a red on extra dark navy blue 'ROYAL MARINES COMMANDO' flash on both sleeves of the jersey wool heavy. The flash is to be sewn centrally with its upper edge touching the shoulder seams.
- (2) A black on green 'ROYAL MARINES COMMANDO' flash is to be worn by all RM Commando trained personnel on both sleeves of all PCS CU combat jackets and windproof smocks. The flash is to be sewn centrally with its upper edge touching the shoulder seam.

k. Royal Marines Band Service Flashes

- (1) All RM Band Service personnel are to wear a red on extra dark navy blue 'ROYAL MARINES BAND SERVICE' flash on both sleeves of the jersey wool heavy and maternity cardigan. The flash is to be sewn centrally with its upper edge touching the shoulder seam.
- (2) A black on green 'ROYAL MARINES BAND SERVICE' flash is to be worn by all RM Band Service trained personnel on both sleeves of all PCS CU combat jackets and windproof smocks. The flash is to be sewn centrally with its upper edge touching the shoulder seam.
- I. 'Royal Band' Flash. All Musicians and Buglers (including the Director of Music Bandmaster (WO1/WO2), Corps Drum Major/Drum Major, Corps Bugle Major/Bugle Major and Buglers) of RM Band Portsmouth wear a 'ROYAL BAND' shoulder flash, in appropriate colours, on the upper right sleeve of all uniforms (replacing the Royal Marines Band Service Badge on the jersey wool heavy/maternity cardigan). The badge is to be sewn centrally with its upper edge 20mm below the shoulder seam.

m. **Special Boat Service Parachutist's Badge.** The appropriate SBS pattern parachutist's wings should be worn on the right arm 50mm below the shoulder seam, by personnel qualified as follows:

- (1) **Badged SBS.** On completion of the SF Parachute Course.
- (2) **SBS(R)**. On successful completion of the JSF Selection Hills Phase and completion of the SF Parachute Course.
- n. **Special Forces Communicators' Parachutist's Badge.** SF Communicators pattern parachutists' wings should be worn on the right arm 50mm below the shoulder seam, by personnel qualified on successful completion of the Special Forces Communications Course and the SF Parachute Course. These wings are only awarded by the CO SBS.
- o. **Background and Attachment of Badges.** The instructions in Chapter 39 regarding Naval ratings' badges are also applicable, as far as appropriate, to Royal Marines badges.
- p. **Formation Badges on Combat Dress.** Formation flashes are to be worn on the left sleeve patch of PCS CU combat jackets and windproof smocks by personnel serving in those formations, as follows:
 - (1) **3 Commando Brigade RM Formation Badge.** When serving with 3 Cdo Bde RM, all personnel are to wear a black 'Commando Fighting Knife' badge on a green background on the left sleeve of PCS CU combat jackets and windproof smocks. It is to be worn centrally on the Velcro patch provided on the upper arm.
 - (2) Amphibious Assault Badge. A black on green formation badge comprising the old Combined Operations device (anchor, eagle and rifle (pointing forwards)) surrounded by a circle, itself surrounded by the words 'Amphibious Assault' is to be worn centrally on the Velcro patch provided on the upper arm of the left sleeve of PCS CU combat jackets and windproof smocks by personnel serving in the following units:
 - (a) 1 Assault Group RM.
 - (b) Assault Squadrons RM of HM Ships.
 - (c) COMUKTG Staff.
 - (d) Royal Marines serving on FOST Staff.
 - (3) **COMUKAMPHIBFOR Badge.** A black on green formation badge comprising the old Combined Operations device (anchor, eagle and rifle (pointing forwards)) surrounded by a circle with the words 'COMMANDER UKAMPHIBFOR' is to be worn centrally on the Velcro patch provided on the upper arm of the left sleeve of PCS CU combat jackets and windproof smocks by personnel serving on the staff of COMUKAMPHIBFOR.

4020. Buttons

- a. **Corps Button.** The Corps button is a raised round button, anodised or bronze. At the centre is a fouled anchor under a crown surrounded by a double rim enclosing the words 'Royal Marines', and this in turn surrounded by a laurel wreath. In two general sizes 25mm and 18mm: the smaller button for pockets and shoulder straps. In addition, there are special 20mm buttons for use only by General Officers. All buttons are to face upwards with shoulder strap buttons orientated to face forwards on all uniforms.
- b. **Lion and Crown Button.** The Lion and Crown button is a raised round gilt button with a mounted lion and crown in silver. It is worn on peaked caps, blue field service caps (an optional item), mess jackets and mess waistcoats.

4021. Remembrance Poppies

RBL red paper poppies should be worn behind the beret cap badge from 1 November until 2359 on 11 November. Those ranks who cannot wear a poppy behind the cap badge are to wear one on the left chest. When wearing a cap, the poppy is worn on the left side behind the button.

SECTION 3 - AIGILLETTES, CYPHERS AND LANYARDS

4022. Aiguillettes

- a. Naval type aiguillettes are to be worn by the following Royal Marines officers in the same manner as prescribed for Naval officers (see Para 3913) and with equivalent dresses:
 - (1) ADCs to The Sovereign, Equerries and Extra Equerries to The Sovereign, or to other members of the Royal Family, and ADCs to Governors General.
 - (2) ADC to CGRM; officers specifically appointed as Flag Lieutenant to officers of Flag rank or Commodores; or as ADC or Military Assistant to officers of Flag, General or Air rank where the post is allowed by establishment; or as ADC to a Governor or Lieutenant Governor.
 - (3) Personal staffs of all members of the Defence Council and VCDS.
- b. Officers at Para 4021.a <u>sub para (1)</u> wear aiguillettes as for ADCs to The Sovereign ('Palace' type) and those at Para 4021.a <u>sub para (2)</u> as for Flag Lieutenants ('Staff' type).
- c. Aiguillette shoulder straps are not to be worn by Royal Marines officers. In Mess Dress, for officers below the rank of Colonel, the aiguillette is to be supported by a scarlet cloth shoulder strap of the same material as the jacket. In other dress, the shoulder strap of the garment is to be used, modified by the addition of a button to which the aiguillette cord is affixed.
- d. Aiguillettes and the various accoutrements are issued on Individual Loan from the Uniform Clothing Store, HMS NELSON.

4023. Royal Cyphers

- a. Royal Marines ADCs to The Sovereign, Equerries and Extra Equerries to The Sovereign are to wear the royal cypher and crown, in one piece, below their badges or rank; letters 'RM' are not worn. Equerries to other members of the Royal Family wear the cypher of that member in the same manner. In Mess Dress, Equerries and Extra Equerries wear the royal cypher and crown on shoulder straps of similar material. Cyphers are not worn on black on green rank badges.
- b. The full-sized badge (35 x 35 mm), in either dull silver metal or gilt metal, is worn as follows:
 - (1) **Dull Silver.** On full dress tunic, regimental blue tunic, blue greatcoat, scarlet mess jacket and white mess jacket.
 - (2) Gilt Metal. On stone tunic, stone bush jacket and stone shirt.
 - (3) Bronze Metal. On Lovat tunic.

c. Former ADCs to The Sovereign wear the badge similarly but in miniature (22×24 mm). ADCs to The Sovereign who vacate the appointment on promotion to the substantive rank of Major General are, however, to cease wearing the badge.

4024. Lanyards

a. Lanyard, Blue, Officers' Pattern. Braid of viscose rayon on cotton core. One end constructed with a loop closed with a Turk's head knot. Length of lanyard shall be no less than 800mm to be worn looped over the left shoulder. The running end is to be passed into the left side of the breast pocket and not allowed to hang loosely in a bight.

Unit Lanyards. Coloured lanyards are worn on the right shoulder in an ordinary loop with the running end passed directly into the right side of the breast pocket without forming a bight. All ranks on the posted strength of the following units are to wear a coloured lanyard with certain forms of dress as stated:

Headquarters 3 Commando Brigade RM	Green
43 Commando Fleet Protection Group RM	Old gold on scarlet
Commando Logistics Regiment RM	Navy blue
Commando Helicopter Force	Light and dark blue
40 Commando RM	Light blue
42 Commando RM	White
45 Commando RM	Scarlet
Special Boat Service	Mid green, black and light blue
30 Commando Information Exploitation Group RM	Sand and green
1 Assault Group RM (including ship's ASRMs)	Navy blue and scarlet

ANNEX 40A

RM DRESS TABLES

1. 1A Dress - Regimental Blue Dress

a. Occasions for Wear

- (1) When receiving The Sovereign, other crowned heads or heads of state.
- (2) When receiving royalty unless ordered to the contrary by the relevant senior officer.
- (3) Full ceremonial state events as ordered.
- (4) Inspections by Flag Officers and General Officers.
- (5) Funerals, parades and other appropriate ceremonial events.

b. **Description**

General Officers (Army No. 1 Dress)	Officers, WOs and SNCOs	Corporals and Marines
Cap (Note 2 and Note 9)	Cap/Wolseley pattern helmet (Note 2 and Note 3)	Cap/Wolseley pattern helmet (Note 2 and Note 9)
Blue high collar tunic	Blue tunic	Blue tunic
Blue overalls (Note 3)	Blue trousers/Overalls (Note 3)	Blue trousers
White long-sleeved shirt	White long-sleeved shirt	Black socks
Black socks	Black tie (Note 4)	Army pattern boots
Wellington boots	Officer pattern lanyard (Note 5)	White belt
Silver spurs	Black socks	Frog and bayonet (Note 6)
General Officer's ceremonial sword	Army pattern/officer pattern/ Wellington boots (Note 3)	Rifle (Note 6)
Crimson and gold sash	Sam Browne/WO sword belt/ white belt/sash (Note 5)	Greatcoat (Note 1 and Note 2)
Gold shoulder cords	Frog and bayonet (Note 6)	White gloves
White gloves	Sword/rifle (Note 6)	Braces
Greatcoat (Note 1 and Note 2)	Greatcoat (Note1 and Note 2)	
Braces	Gloves (Note 7)	
	Braces	

c. **Decorations/Medals**

- (1) Collar and/or broad riband.
- (2) Up to 4 stars of orders.
- (3) Up to 3 neck decorations.
- (4) Medals.
- d. Rank Insignia. See photographs at Annex 40D Para 18 and Para 40E-8a.

Notes:

- 1. Blue Corps pattern. Drawn from the loan pool in the RM Ceremonial Store at RMB Stonehouse. Greatcoat rank insignia photographed at Annex 40D <u>Para 16</u>. All ranks are to wear greatcoat collars fastened up. RM Band Service follow the instructions in <u>Annex 40G</u>.
- 2. WP helmets and/or greatcoats to be worn when ordered.
- 3. Overalls, Wellington boots and silver spurs (i.e. Mounted Order) are normally worn by Lt Cols and above plus Adjutants, Equerries, Military Assistants, Aides-de-Camp and Flag Lieutenants. Other officers and WO1s wear officer pattern boots. WO2s and below wear Army pattern boots. When ordered by the relevant senior officer, officers who normally wear Mounted Order may be ordered to wear Dismounted Order ie. blue trousers with officer pattern boots. This option may be appropriate for certain occasions of minor ceremonial, for occasions involving car travel in No. 1A Dress or if No. 1A Dress is being worn in HM Ships or afloat. Black shoes may be ordered in lieu of boots eg. for indoor receptions or where paving/flooring is unsuitable for studded parade boots.



- 4. Officers only wear a tie. WO1s wear officer pattern lanyard.
- 5. Officers and WO1s wear a Sam Browne belt (highly waxed or polished in dark tan), which is always worn with a frog, whether carrying swords or not. WO2s wear a WO2's brown leather sword belt (highly waxed or polished in dark tan), and a scarlet sash. SNCOs wear a white belt with locket union and a scarlet sash. On certain occasions, eg. indoor receptions, the senior officer may order that blue cloth belts are worn (usually without medals and gloves).
- 6. Swords/rifles are carried on parade or when ordered.

(Continued)

Notes (Continued):

- 7. WO2s, Drum and Bugle Majors on appointment and above wear brown cape gloves; the remainder wear white gloves. Gloves are normally worn on parade (all year round), when ordered and in winter. For those not on parade, gloves are not normally worn in summer (1 Apr to 30 Sep) and should normally be removed indoors.
- 8. For distinctions in RM Band Officers' Ceremonial Dress Uniform, see Para 4011 and Annex 40G.



- 9. Uniquely, the CTCRM King's Squad wear the peaked cap with the chinstay down and a double white lanyard on the left shoulder. After the passout parade, the King's Squad, when ordered, may wear their green beret with blue dress on the day of the pass out parade only. On any occasion when peaked caps are worn, the relevant senior officer may order chin-stays to be worn down in high wind conditions, particularly afloat.
- 10. For SBS No 1A Dress see Annex 40F.
- 11. When ordered, No 1A Dress (negative sword) may be worn without medals or gloves eg. for Buckingham Palace garden parties and medal investitures.

Fig 40A-1a. General Officer in Army No. 1

Dress





Fig 40A-1c. ADC in No. 1A Regimental Blue Dress (Mounted Order) (negative sword but with gloves)



Fig 40A-1d. Junior officer in No. 1A Regimental Blue Dress with peaked cap, sword and glove





Fig 40A-1e. WO1 in No. 1A Regimental Blue Dress with peaked cap, sword and gloves



Fig 40A-1g. WO2 in No. 1A Regimental Blue Dress with peaked cap, sword and gloves



Fig 40A-1f. WO1 in No. 1A Regimental Blue Dress with peaked cap, cane and gloves



Fig 40A-1h. SNCO in No. 1A Regimental Blue Dress with peaked cap and gloves



Fig 40A-1i. Cpl in No. 1A Regimental Blue Dress with peaked cap, rifle and gloves

Fig 40A-1j. Mne in No. 1A Regimental Blue Dress with peaked cap and gloves





2. 1B Dress-Lovat Dress

a. Occasions for Wear

- (1) Inspections by Flag Officers and General Officers.
- (2) Minor ceremonial occasions as an alternative to 1A Dress.
- (3) Courts martial as appropriate.
- (4) Other occasions as ordered.

b. **Description**

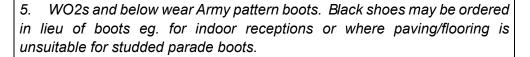
Officers	WOs and SNCOs	Corporals and Marines
Beret (Note 1)	Beret (Note 1)	Beret (Note 1)
Lovat suit	Lovat suit	Lovat suit
Lanyards (Note 2)	Lanyard (Note 8 and Note 2)	Unit lanyard (Note 2)
Stone long sleeved shirt	Stone long sleeved shirt	Stone long sleeved shirt
Light khaki tie	Khaki drab tie	Khaki drab tie
Lovat/green socks (Note 7)	Socks combat general service	Socks combat general service
Sam Browne belt (Note 3)	Ceremonial belt/sash (Note 3)	White belt
Sword (Note 4)	Frog and bayonet (Note 4)	Frog and bayonet (Note 4)
Officer pattern boots	Sword/rifle (Note 4)	Rifle (Note 4)
Brown cape gloves	Army pattern/officer pattern boots (Note 5)	Army pattern boots
	Gloves (Note 6)	White gloves

c. **Decorations/Medals**

- (1) Up to 2 stars of orders.
- (2) 1 neck decoration.
- (3) Medals.
- d. Rank Insignia. See photographs at Annex 40D Para 20.

Notes:

- 1. Beret with anodized cap badge for Lt Cols and below. General Officers, Brigs and Cols wear appropriate gold wire embroidered cap badges. The King's Squad wear peaked caps with chin-stay down.
- 2. Blue officer pattern lanyard is wom on the left shoulder by officers and WO1s. An appropriate unit lanyard is wom on the right shoulder by all ranks serving in an entitled unit.
- 3. Officers and WO1s wear a Sam Browne belt (highly polished or waxed in dark tan), which is always worn with a frog, whether with sword or not. WO2s wear a WO2's brown leather sword belt (highly polished or waxed in dark tan) and scarlet sash. SNCOs wear white belts and a scarlet sash.
- 4. Swords/rifles are carried on parade or when ordered if Lovat Dress is to be used as an alternative to No. 1A Blue Dress eg. for unit parades commemorating Commando actions.



- 6. WO2s, Drum and Bugle Majors on appointment and above wear brown cape gloves; the remainder wear white gloves. Gloves are normally worn on parade (all year round), when ordered and in winter. For those not on parade, gloves are not normally worn in summer (1 Apr to 30 Sep) and should normally be removed indoors.
- 7. Lovat coloured socks may be purchased, or socks combat general service worn.
- 8. WO1s wear light khaki tie and OP lanyard.
- 9. For SBS this uniform will be worn as No 1A Dress, as well as No 1B and No 1C Dress (SBS collar badges, SBS cap badge, SBS belt and SBS shoulder titles). See <u>Annex 40F</u>.



Fig 40A-2a. General Officer in No. 1B Lovat Dress with Sam Browne and gloves

Fig 40A-2b. Junior Officer in No. 1B Lovat
Dress with Sam Browne, sword and
gloves



Fig 40A-2c. WO1 in No. 1B Lovat Dress with white belt and gloves



Fig 40A-2d. WO2 in No. 1B Lovat Dress with Sword Belt, sword and gloves wearing unit lanyard





Fig 40A-2e. SNCO in No. 1B Lovat Dress with white belt and gloves







Fig 40A-2g. King's Squad Rct in No. 1B Lovat Dress with peaked cap, white belt and gloves



3. 1C Dress - Lovat Undress

a. Occasions for Wear. Occasions of duty or minor ceremonial.

b. **Description**

Officers	WOs and SNCOs	Corporals and Marines
Beret/cap (Note 1)	Beret/cap (Note 1)	Beret/cap (Note 1)
Lovat suit	Lovat suit	Lovat suit
Lanyards (Note 2)	Unit lanyard (Note 4)	Unit lanyard
Stone long sleeved shirt	Stone long sleeved shirt	Stone long sleeved shirt
Light khaki braided tie	Khaki drab tie (Note 4)	Khaki drab tie
Lovat/green socks (Note 3)	Socks combat general service	Socks combat general service
Lovat cloth belt	Lovat cloth belt	Cloth belt
Officer pattern shoes	Sash	Black shoes
	Black shoes (Note 5)	

c. **Decorations/Medals.** Medal ribbons (Note 6).

Notes:

- 1. Beret with anodised badge for Lt Cols and below. General Officers, Brigs and Cols wear appropriate gold wire embroidered cap badges. Band personnel wear caps (see <u>Annex 40G</u>).
- 2. Blue officer pattern lanyard on left shoulder plus appropriate unit lanyard on right shoulder.



- 3. Lovat coloured socks should be purchased, or socks combat general service worn.
- 4. WO1s wear light khaki tie and officer pattern lanyard.
- 5. WO1s wear officer pattern shoes.
- 6. **Medal Order.** Medals may be worn for certain occasions eg. media events if ordered by the relevant senior officer.

Fig 40A-3a. General Officer in No. 1C Lovat Undress

Fig 40A-3b. Junior Officer in No. 1C Lovat Undress



Fig 40A-3c. Junior officer (ADC) in No. 1C Lovat Undress



Fig 40A-3d. WO1 in No. 1C Lovat Undress





Fig 40A-3e. WO2 in No. 1C Lovat Undress



Fig 40A-3g. Mne in No. 1C Lovat Undress



Fig 40A-3f. SNCO in No. 1C Lovat Undress (Sash Order)



Fig 40A-3h. No. 1C Lovat Undress (Medal Order)



4. 2A Dress - Formal Evening Dress "Mess Dress"

a. Occasions for Wear

- (1) Official or public balls, dinners and evening receptions of a formal nature.
- (2) Full ceremonial evening events.

b. **Description**

Lt Colonels and Above	Other Officers	WOs and SNCOs	Corporals and Marines
Сар	Сар	Сар	Сар
Scarlet mess jacket (Note 4)	Scarlet mess jacket	Scarlet mess jacket	Blue tunic
Blue mess waistcoat	Blue mess waistcoat	Blue mess waistcoat	Blue trousers
White Marcella shirt (Note 3)	White Marcella shirt (Note 3)	White Marcella shirt	Blue cloth belt
Black bow tie	Blue mess trousers (Note 1)	Blue trousers	Black shoes
Overalls	Black bow tie	Black bow tie	Medals
Black socks	Black socks	Black socks	(Optionally, JNCOs may wear white shirt, blue trousers, red cummerbund and black bow tie for mess dinners etc.)
Wellington boots	Wellington boots/ officer pattern shoes	Black shoes	
Silver spurs			-

c. **Decorations/Medals**

- (1) Broad riband.
- (2) Up to 4 stars of orders.
- (3) One neck decoration.
- (4) Miniature medals.
- d. Rank Insignia. See photographs at Annex 40D Para 21.

Notes:

1. Adjutants, Equerries, Military Assistants, Aides-de-Camp and Flag Lieutenants wear overalls, Wellington boots and silver spurs.



- 2. Civilian equivalent dress is White Tie or Black Tie with medals and decorations as above.
- 3. Stiff-fronted shirt and wing collar (Wing Collar Order) is worn instead by Royal Equerries/Aides-de-Camp if acting in a Royal Household role when so required by Buckingham Palace or the relevant Royal Household.
- 4. Cols and above wear medals above the embroidered RM badge. Lt Cols and below wear medals below the Globe and Laurel badge.

Fig 40A-4a. General Officer in No. 2A Mess Dress







Fig 40A-4c. Junior officer in No. 2A Mess Dress

Fig 40A-4d. SNCO in No. 2A Mess Dress



Fig 40A-4e. Cpl in No. 2A Mess Dress



Fig 40A-4f. Cpl in No. 2A Mess Dress (Alternative Bow Tie Order)





5. 2B Dress - Formal Evening Dress 'Mess Undress'

a. Occasions For Wear

- (1) Dinner when 2A Dress is not appropriate eg. for ladies' night dinners.
- (2) Evening dances and entertainments.

b. **Description**

Lt Colonels and Above	Other Officers	WOs and SNCOs	Corporals and Marines
Peaked cap or blue field service cap (Note 2)	Cap peaked cap or blue field service cap (Note 2)	Peaked cap (Note 2)	Peaked cap (Note 2)
Scarlet mess jacket (Note 5 and Note 6)	Scarlet mess jacket (Note 5)	Scarlet mess jacket (Note 5)	Blue tunic (Note 4)
Blue mess waistcoat	Blue mess waistcoat	Blue mess waistcoat	Blue trousers
White Marcella shirt	White Marcella shirt	White Marcella shirt	Cloth belt
Blue mess trousers (Note 3)	Blue mess trousers (Note 3)	Blue trousers (Note 3)	Black shoes
Black bow tie	Black bow tie	Black bow tie	Medals
Black socks	Black socks	Black socks	
Wellington boots/ officer pattern shoes	Wellington boots/ officer patternshoes	Black shoes	

c. **Decorations/Medals**

- (1) Up to 2 stars of orders.
- (2) One neck decoration.
- (3) Miniature medals.
- d. Rank Insignia. See photographs at Annex 40D Para 21.

- 1. Civilian equivalent is black tie with medals and decorations as above.
- 2. Peaked caps are not usually worn unless ordered to do so or by senior officer taking the salute. Blue RM field service caps (also known as side hats) are optional items that may be purchased by officers and worn in lieu of peaked caps with Mess Undress and Red Sea Rig. They are particularly recommended for wear at sea in order to protect peaked caps from damage or dirt from low deckheads.



- 3. A kilt with sporran, kilt pin, long stockings, dirk and highland evening shoes may be worn by personnel in place of blue mess trousers, black socks and black shoes. Alternatively, appropriate tartan trews may be worn.
- 4. When ordered, JNCOs may, optionally, wear a plain white long-sleeved shirt, blue trousers, scarlet cummerbund and black bow tie in lieu of Regimental Blues for mess dinners etc.
- 5. Cols and above wear medals above the embroidered RM badge. Lt Cols and below wear medals below the Globe and Laurel badge.
- 6. Lt Cols and above may wear a discontinued RM Band cloak in inclement weather.

Fig 40A-5a. General Officer in No. 2B
Mess Undress



Fig 40A-5b. Officer in No. 2B Mess Undress



Fig 40A-5c. SNCO in No. 2B Mess Undress







Fig 40A-5e. Cpl in No. 2B Mess Undress (Alternative Bow Tie Order)



6. 2C Dress - Informal Evening Dress "Red Sea Rig"

a. Occasions for Wear. Informal evening uniform in ships and establishments.

b. **Description**

Officers	WOs and SNCOs	Corporals and Marines
Peaked cap or blue field service cap (Note 1)	No. 3A Shirt Sleeve Order Lovat Dress is to be worn	No. 3A Shirt Sleeve Order Lovat Dress is to be worn
Shoulder rank boards (Note 1)	Desert boots when ordered	Desert boots when ordered
White short sleeved shirt with epaulettes	Unit lanyard to be worn	Unit lanyard to be worn
Red cummerbund		
Blue trousers (Note 3)		
Black socks		
Black officer pattern shoes		

- Decorations/Medals. None.
- Rank Insignia for Officers. See photographs at Annex 40D Para 22.

Notes:

1. White shoulder boards (privately purchased) with anodized rank badges are optional. Alternatively, anodized rank badges should be worn on a white slide fitted over the epaulette.



- 2. Blue RM field service caps (also known as side hats) are optional items that may be purchased by officers and worn in lieu of peaked caps with Mess Undress and Red Sea Rig. They are particularly recommended for wear at sea in order to protect peaked caps from damage or dirt from low deckheads.
- 3. Not mess trousers. Blue day trousers that do not show rear points for braces above the cummerbund are to be worn. Officers may optionally purchase a pair of blue trousers in order to preserve their best trousers for wear in No 1A Dress (lightweight material is recommended in order that these trousers may also be worn in Red Sea Rig).

Fig 40A-6a. Junior officer in No. 2C Dress (Red Sea Rig)







Fig 40A-6c. Cpl in No. 2C Dress



7. 3A Dress - General Duty Dress "Half Lovats" (Shirt Sleeve Order)

a. Occasions for Wear. Semi formal day rig worn in summer in headquarters, barracks and for day-to-day duties by personnel not involved in field training or manual work. Worn by all ranks as night clothing at sea in temperate climates although No.2C Red Sea Rig should be worn for appropriate formal functions when at sea. Worn by drill instructors for parade training. The recommended rig for Commanding Officer's orderly rooms and other minor regimental occasions in units.

b. **Description**

Officers	WOs and SNCOs	Corporals and Marines
Beret/Cap (Note 1)	Beret (Note 1)	Beret/Cap (Note 1)
Stone short-sleeved shirt (Note 2)	Stone short-sleeved shirt (Note 2)	Stone short-sleeved shirt (Note 2)
Lanyards (Note 7)	Lanyards (Note 7)	Lanyard (Note 7)
Lovat trousers (Note 3)	Lovat trousers (Note 3)	Lovat trousers (Note 3)
Corps pattern belt (Note 6)	Corps pattern belt	Corps pattern belt (Note 6)
Bronze letter 'RM's (Note 4)	Bronze letters 'RM's (Note 4)	Bronze letter 'RM's (Note 4)
Lovat/combat socks/black socks	Lovat/combat socks/black socks	Lovat/combat socks/black socks
Officer pattern shoes (Note 5)	Black shoes (Note 5)	Black shoes (Note 5)

- c. Decorations/Medals. None.
- d. Rank Insignia. See photographs at Annex 40D Para 23.

Notes:

1. Beret with anodized cap badge for Lt Cols and below. General Officers, Brigs and Cols wear appropriate gold wire embroidered cap badges. The King's Squad wear peaked caps with chin-stay down.



- 2. Collar worn open.
- 3. Barrack dress trousers, not from suit.
- 4. Worn in shoulder strap. Officers also wear bronze rank insignia in strap or on slides.

(Continued)

Notes (Continued):

5. When Drill Order is ordered, officer pattern/Army pattern boots are to be worn in lieu for parade training. WO1s wear officer pattern shoes (or boots for Drill Order). When worn as night clothing at sea, desert boots should be worn.



- 6. Corps pattern belt to be worn with leather buckle over the left hip and silver buckle adjusted to fit centrally. When Drill Order is ordered, ceremonial belts (Sam Browne, WO2 leather belt or white belt) are to be worn in lieu for parade training.
- 7. All ranks wear unit lanyard (right shoulder) where appropriate. Officers and WO1s also wear an officer pattern lanyard (left shoulder).
- 8. Mandatory for wear as dress of the day within Navy Command HQ and Staff College (course instructors and students).

Fig 40A-7a. Junior officer in No. 3A Dress

Fig 40A-7b. SNCO in No. 3A Dress





Fig 40A-7c. Cpl in No. 3A Dress



Fig 40A-7d. Rct in No. 3A Dress (Drill Order)



8. 3B Dress - General Duty Dress Summer 'Training Rig'

- a. Occasions for Wear. Informal day rig worn in camp as dress of the day in barracks and for day-to-day duties in summer months and hot climates when engaged on military training or working party tasks (Note 8).
- b. **Description.** This rig is based on the Tri-Service Personal Clothing System Combat Uniform (PCS-CU).

Officers	WOs and SNCOs	Corporals and Marines
Beret (Note 1)	Beret (Note 1)	Beret (Note 1)
PCS-CU combat jacket (Note 2)	PCS-CU combat jacket (Note 2)	PCS-CU combat jacket (Note 2)
PCS-CU combat trousers (Note 4)	PCS-CU combat trousers (Note 4)	PCS-CU combat trousers (Note 4)
Rank slides (Note 3)	Rank slides (Note 3)	Rank slides (Note 3)
Combat socks	Combat socks	Combat socks
Boots (Note 5)	Boots (Note 5)	Boots (Note 5)
Belt (Note 6)	Belt (Note 6)	Belt (Note 6)

- c. Decorations/Medals. None.
- d. Wearing of Badges on PCS CU. See guidance relating to No. 4/4C/4T Dress.

Notes:

- 1. With bronze badge.
- 2. Worn tucked inside combat trousers with sleeves rolled up above the elbow. Patches are always to be worn over the Velcro squares, which are never to be left uncovered. 'Royal Marines Commando' shoulder flashes are to be worn on both shoulders by entitled personnel. Left arm patches are always to include the Union Flag at the top. Personnel serving in entitled formations are to wear the appropriate formation flash underneath the Union Flag on the left arm patch. Company logos are not to be worn. T-shirts are not to be worn underneath the PCS-CU combat jacket.



- 3. Black on green rank slides are to be worn.
- 4. Worn with elastics (not supplied) around top of boot.
- 5. One of 3 approved designs of brown combat boot is to be worn.

(Continued)

Notes (Continued):

6. PCS-CU web belt.



- 7. PCS-CU windproof smocks or waterproof clothing may be worn over this rig as ordered/required. Belts are not to be worn over windproof smocks. Windproof smock cords should be drawn tight.
- 8. Shirts may be worn outside of trousers when in tropical climates, as ordered.

Fig 40A-8a. Junior officer in No. 3B Dress

Fig 40A-8b. WO2 in No. 3B Dress





Fig 40A-8c. Cpl in No. 3B Dress (Waterproofs Order)



Fig 40A-8d. Cpl in No. 3B Dress (Windproof Smock Order)



9. 3C Dress - General Duty Rig 'Half Lovats' (Winter Order)

a. Occasions for Wear. Semi formal day rig worn in winter in headquarters, barracks and for day-to-day duties by personnel not involved in field training or manual work. Worn by drill instructors for parade training. The recommended rig for Commanding Officer's orderly rooms and other minor regimental occasions in units.

b. **Description**

Officers	WOs and SNCOs	Corporals and Marines
Beret (Note 1)	Beret (Note 1)	Beret (Note 1)
Stone long-sleeved shirt (Note 2)	Stone long-sleeved shirt (Note 2)	Stone long-sleeved shirt (Note 2)
Lovat trousers (Note 3)	Lovat trousers (Note 3)	Lovat trousers (Note 3)
Corps pattern belt (Note 6)	Corps pattern belt (Note 6)	Corps pattern belt (Note 6)
Lovat/combat socks/black socks	Lovat/combat socks/black socks	Lovat/combat socks/black socks
Jersey wool heavy (Note 7)	Jersey wool heavy (Note 7)	Jersey wool heavy (Note 7)
Officer pattern shoes (Note 4)	Black shoes (Note 4)	Black shoes (Note 4)

c. **Decorations/Medal**. None.

- 1. Beret with anodized cap badge for Lt Cols and below. General Officers, Brigs and Cols wear appropriate gold wire embroidered cap badges. The King's Squad wear peaked caps with chin-stay down.
- 2. Collar worn open.
- Barrack dress trousers, not from suit.



- 4. When Drill Order is ordered, officer pattern/Army pattern boots are to be worn in lieu for parade training. WO1s wear officer pattern shoes (or boots for Drill Order).
- 5. Corps pattern belt to be worn through lovat trouser belt loops with leather buckle over the left hip. When Drill Order is ordered, ceremonial belts (Sam Browne, WO2 leather belt or white belt) are to be worn additionally over the jersey wool heavy for parade training.
- 6. Mandatory for wear as dress of the day within Navy Command HQ, Staff College (course instructors and students).
- 7. The jersey wool heavy may require a piece of string/cord inserted into the collar to ensure it remains tight and smart.

Fig 40A-9a. Junior officer in No. 3C Dress



Fig 40A-9c. Cpl in No. 3C Dress



Fig 40A-9b. WO2 in No. 3C Dress



Fig 40A-9d. King's Squad Rct in No. 3C Dress (Drill Order)



10. 3D Dress - General Duty Dress 'Winter Training Rig'

- a. Occasions for Wear. Informal day rig worn as dress of the day in barracks and for day-to-day duties in winter months and cold climates when engaged on military training or working party tasks.
- b. **Description**. This rig is based on the Tri-Service Personal Clothing System-Combat Uniform (PCS-CU).

Officers	WOs and SNCOs	Corporals and Marines
Beret (Note 1)	Beret (Note 1)	Beret (Note 1)
PCS-CU combat jacket (Note 6 and Note 7)	PCS-CU combat jacket (Note 6 and Note 7)	PCS-CU combat jacket (Note 6 and Note 7)
PCS-CU combat trousers (Note 2)	PCS-CU combat trousers (Note 2)	PCS-CU combat trousers (Note 2)
Jersey wool heavy	Jersey wool heavy	Jersey wool heavy
Rank slides (Note 3)	Rank slides (Note 3)	Rank slides (Note 3)
Combat socks	Combat socks	Combat socks
Boots (Note 4)	Boots (Note 4)	Boots (Note 4)
Belt (Note 5)	Belt (Note 5)	Belt (Note 5)

- c. **Decorations/Medals**. None.
- d. Wearing of Badges on PCS-CU. See guidance relating to No. 4/4C/4T Dress.

- 1. With bronze badge.
- 2. Worn with elastics (not supplied) around top of boot.
- 3. Black on green rank slides are to be worn.



- 4. One of 3 approved designs of brown combat boot is to be worn.
- 5. PCS-CU web belt.
- 6. PCS-CU windproof smocks or waterproof clothing may be worn over this rig as ordered/required. Belts are not to be worn over windproof smocks. Windproof smock cords should be drawn tight.
- 7. Sleeves should be rolled down when worn with a jersey wool heavy.

Fig 40A-10a. Officer in No. 3D Dress



Fig 40A-10c. Cpl in No. 3D Dress (Windproof Smock Order)



Fig 40A-10b. WO2 in No. 3D Dress (Windproof Smock Order)



Fig 40A-10d. Cpl in No. 3D Dress (Waterproofs Order)



Fig 40A-10e. No. 3 Dress Left Arm with Commando Flash, King's Badge, Union Flag and Formation Flash

Fig 40A-10f. No. 3D Dress (Jersey Wool Heavy Order)





11. 4/4C/4T Dress - Combat Dress 'Combats'/Cold Weather Combats/Tropical Combats

a. Occasions for Wear. When deployed on operations and exercise, according to climate.

b. **Description**

No. 4 Dress - All Ranks	No. 4C Dress - All Ranks	No. 4T Dress - All Ranks
Helmet/Beret (Note 1)	Helmet/ECW cap (Note 1)	Jungle hat/beret (Note 1)
T shirt (Note 2)	ECW underwear (Note 1)	Jungle boots (Note 5)
PCS-CU under body armour combat shirt [UBACS] (Note 2 and Note 8)	Norwegian shirt	PCS CU tropical combat jacket or PCS-CU under body armour combat shirt [UBACS] (Note 1 and Note 8)
Fleece (Note 2)	Fleece (Note 1 and Note 2)	PCS CU tropical combat trouser (Note 3)
PCS-CU combat trousers (Note 4)	PCS CU windproof smock (Note 2 and Note 8)	Combat socks
Combat socks	Windproof trousers	Belt (Note 5)
Rank slides (Note 7)	Rank slides (<u>Note 7</u>)	Rank slides (Note 7)
PCS CU windproof smock (Note 2 and Note 8)	Ski boots (Note 2 and Note 6)	
Combat boots (Note 3 and Note 6)	PCS CU windproof trousers	
Belt (Note 5)	Camouflage white smock and over-trousers (Note 1)	
Gloves (Note)	ECW gaiters	
	ECW glove assembly (Note 2)	
	Belt (Note 5)	

- c. **Decorations/Medals**. None.
- d. Wearing of Badges on PCS-CU. Badges are to be worn as follows:
 - (1) Black on grenn 'Royal Marines Commando' or 'Royal Marines Band Service' shoulder flashes are to be worn by entitled personnel at th top of the shoulder on both arms. They are to be sewn directly onto the following:
 - (a) Combat Jacket.
 - (b) Windproof Smock.
 - (c) UBAC Shirt.

(2) A black on green 'King's Badge' or 'Prince's Badge' is to be worn by entitled personnel immediately below the shoulder flash on the left arm of the combat jacket. It is to be sewn directly onto the combat jacket. Due to design constraints, these badges are not to be worn on windproof smocks or items of PCS CU other than the combat jacket.

- (3) A black on green parachute wings qualification badge is to be worn by entitled personnel immediately below the shoulder flash on the right arm of the Combat Jacket. (Existing pattern badges may be worn until black on green parachute wings are issued.) It is to be sown directly onto the combat jacket. This may be of regular, SF or SFC design as appropriate to the individual's qualification. Parachute wings may also be worn on windproof smocks when they are to be sown onto the top pocket of the right arm blanking patch. Foreign parachute wings may be worn just above the top right breast pocket on combat uniforms, but only when serving with the Armed Forces that awarded the wings in the first place.
- (4) Pocket blanking patches are provided to be worn over the Velcro squares on both sleeves of the combat jacket and windproof smock. The blanking patch for the left arm is pre-fitted with a Union Flag, which is to be retained. One of the following formation flashes is to be worn on the centre of the left arm blanking patch by personnel serving in relevant formations or units:
 - (a) 3 Cdo Bde RM units 3 Cdo Bde RM formation flash (a black commando knife on a green background).
 - (b) 1 AGRM, Ships' Assault Squadrons, FOST and COMUKTG staffs amphibious assault flash.
 - (c) COMUKAMPHIBFOR staff COMUKAMPHIBFOR flash.
 - (d) PJHQ staff PJHQ flash.
- (5) Black on green pilot's badges may be worn by entitled personnel on the left breast of the combat jacket and the windproof smock.

- As required/ordered. Beret worn with bronze cap badge.
- 2. Appropriate to environment.
- 3. One of 3 approved designs of brown combat boot is to be worn.
- 4. Waterproofs may be worn as ordered/required.
- PCS-CU web belt.
- Worn with elastics (not supplied) around top of boot.



- 7. Black on green rank slides are normally to be worn. However, if ordered by the theatre commander for operations, sand on MTP rank slides are to be worn in lieu.
- 8. Windproof smock cords should be drawn tight. Patches are always to be worn over the Velcro squares on the outermost garment, which are never to be left uncovered. 'Royal Marines Commando' shoulder flashes are to be worn on both shoulders by entitled personnel. Left arm patches are always to include the Union Flag at the top. Personnel serving in entitled formations are to wear the appropriate formation flash underneath the Union Flag on the left arm patch. Company logos are not to be worn.
- 9. Combat Dress may be worn with:
 - a. Fighting Order (web belt with pouches and yoke as ordered).
 - b. Patrol Order (Fighting Order plus daysack as ordered).
 - c. Marching Order (Fighting Order plus large pack as ordered).

Fig 40A-11a. Junior officer in No. 4
Combat Dress with beret



Fig 40A-11b. No. 4C Cold Weather Combat Dress (ECW Cap Order)



12. 5 Dress – Specialist Working Rigs

- a. Occasions for Wear. Job specific working rigs worn at sea and ashore.
- b. **Description**

All Ranks

Occupational working rigs worn at sea and ashore for specific tasks (eg. chefs, divers, aircrew etc.)

c. **Decorations/Medals**. None.

ALL RANKS

Fig 40A-12a. Aircrew in No. 5 Dress







Fig 40A-12c. Vehicle Mechanic in No. 5
Dress



13. 1AW Dress - Tropical Ceremonial Dress

a. Occasions for Wear

- (1) When receiving The Sovereign, other crowned heads or heads of state in tropical climates.
- (2) When receiving royalty unless ordered to the contrary by the relevant senior officer.
- (3) Full ceremonial state events as ordered.
- (4) Inspections by Flag Officers and General Officers.
- (5) Funerals, courts martials, parades and other appropriate ceremonial events.

b. **Description**

Officers entitled to Tropical White Full Dress (Note 1)	Officers (Stone Prestige Suit Order) (<u>Note 9</u>)	Officers (Note 10)	WOs, SNCOs, Corporals and Marines
Сар	Wolseley pattern helmet/cap (Note 5)	Wolseley pattern helmet/cap (Note 5)	Wolseley pattern helmet/cap (Note 5)
White high-collar tunic (Note 2)	Stone Prestige Suit tunic	Stone bush jacket	Stone bush jacket
Blue overalls or trousers (Note 3)	Stone Prestige Suit trousers	Stone No. 6 trousers	Stone No. 6 trousers
Black socks	Officer pattern boots	Officer pattern boots	Army pattern boots
Wellington boots and silver spurs or black shoes (Note 3)	Anodized rank badges /letters 'RM'	Anodized rank badges /Letters 'RM'	Anodized rank badges /Letters 'RM'
White gloves	Stone socks	Stone socks	Stone socks
Full dress sword assembly with waist sash (Note 4)	Gloves (Note 6)	Gloves (Note 6)	Gloves (Note 6)
Sword (Note 4)	Lanyards (<u>Note 7</u>)	Lanyards (<u>Note 7</u>)	Lanyards (Note 7)
	Sam Browne belt	Sam Browne belt	Ceremonial belt (Note 8)
	Sword (Note 4)	Sword (Note 4)	Frog and bayonet
	Stone long-sleeved shirt		Sword/rifle (Note 4)
	Light khaki tie		

c. **Decorations/Medals**

- (1) Collar and/or broad riband.
- (2) Up to 4 stars of orders.
- (3) Up to 3 neck decorations.
- (4) Medals.

Notes:

1. The following personnel are entitled to Tropical White Full Dress (Half Whites): certain overseas Defence Attachés and General Officers with their Military Assistants/Aides-de-Camp, as required, in exceptional circumstances. The uniform is normally only required for those required to attend major ceremonial occasions in tropical Commonwealth countries (eg. ANZAC Day ceremonies in Canberra, Australia) and the USA. The uniform is to be routinely issued to the Commandant General Royal Marines and his personal staff and additionally to the Corps RSM.



- 2. All officers except General Officers wear white cloth shoulder straps and anodized badges of rank (Brigs to wear anodized badges of rank on white rank slide). General Officers wear gold embroidered shoulder boards. General Officers wear Army No. 1 Dress General Officer pattern gorget patches. Brigs and Cols wear Army No. 1 Dress staff officer pattern gorget patches. Other officers and WO1s wear anodized officer pattern collar badges. General Officers wear 20mm RM anodized buttons. All others wear 25mm RM anodized buttons. Gold on extra dark navy badges may be worn mounted on Velcro patches by appropriately entitled personnel.
- 3. Except for the RM Band who wear white trousers, RM General Service personnel wear No1A Regimental Blues overalls with Wellington boots and silver spurs or trousers and black shoes (as with Army No. 3 Dress), depending on the climate and the level of ceremonial event.

(Continued)

Notes (Continued):

4. General Officers wear a General Officers' full-dress sword with Army No. 1 pattern General Officer's gold and crimson cord sword knot, metal scabbard, ceremonial sword belt assembly with long and short Army No. 1 pattern gold and crimson sword slings and gold and crimson waist sash. Brigs and Cols wear a RM (infantry) pattern sword with Army No. 2 pattern long gold cord sword knot, metal scabbard, ceremonial sword belt assembly with long and short Army No. 2 pattern sword slings and crimson sash. Other officers and WO1s wear a RM (infantry) pattern sword with Army No. 3 pattern gold ribbon sword knot (worn long for Lt Cols and above plus Equerries, ADCs and Adjutants or short for all others), metal scabbard, ceremonial sword belt assembly with long and short Army No. 3 pattern sword slings and crimson sash.



- Helmet if ordered for wear on ceremonial parades.
- 6. White, or brown cape for officers and warrant officers (only when armed).
- 7. Blue officer pattern for officers and WO1s, plus unit lanyard.
- 8. WO1s wear Sam Browne belts. WO2s wear WO2 pattern brown leather sword belt and sword slings. WO2s and SNCOs wear scarlet sashes.
- 9. Stone Prestige Suits (Army No. 4 Dress) are issued to officers serving in staff appointments, as Defence Attaches or in ships' detachments. Stone Prestige Suits are not to be worn by officers on parade with troops: when on parade with troops, officers are to wear stone bush jackets.
- 10. Stone bush jacket suits are tri-service items also known as Army No. 6 Dress.

Fig 40A-13a. General Officer in No. 1AW Dress (White Full Dress)





Fig 40A-13c. Junior Officer in No. 1AW Dress (Cap and short sword knot)



Fig 40A-13d. SNCO in No. 1AW Dress (Cap)





14. 1BW Dress - Tropical Formal Dress

a. Occasions for Wear

- (1) Inspections by Flag and General Officers in tropical climates.
- (2) Ceremonial exchange visits as an alternative to No.1AW Dress.
- (3) Funerals and Courts Martial.
- (4) Other occasions as ordered.

b. **Description**

Officers (Stone Prestige Suit Order) (<u>Note 1</u>)	Officers and WO1s	WO2s, NCOs and Marines
Beret	Beret	Beret
Stone Prestige Suit tunic	Stone bush jacket	Stone bush jacket
Stone Prestige Suit trousers	Stone No 6 trousers	Stone No 6 trousers
Stone long-sleeved shirt	Anodized rank badges/ Letters 'RM'	Anodized rank badges/letters 'RM'
Light khaki tie	Lanyards (Note 2)	Lanyards (Note 2)
Anodized rank badges/letters 'RM'	Sam Browne belt	WO2 ceremonial leather belt or white belt
Lanyards (Note 2)	Officer pattern boots	Army pattern boots
Sam Browne belt	Sword and brown cape gloves (Note 3)	Sword and brown cape gloves (Note 3) for WO2s or rifle and white gloves
Officer pattern boots	Stone socks	Stone socks
Sword and brown cape gloves (Note 3)		

c. **Decorations/Medals**

Stone socks

- (1) Up to 2 stars of orders.
- (2) One neck decoration.
- (3) Medals.



- 1. Stone Prestige Suits (Army No. 4 Dress) are issued to officers serving in staff appointments, as Defence Attaches or in ship's detachments. Stone Prestige Suits are not to be worn by officers on parade with troops: when on parade with troops, officers are to wear stone bush jackets.
- 2. Officer pattern navy blue lanyard worn by officers and WO1s on left shoulder. Unit lanyards worn by entitled personnel of all ranks on right shoulder.
- 3. Swords and gloves may be ordered if attending or participating in a commando parade when troops are carrying weapons in No. 1BW Dress.

Fig 40A-14a. General Officer in No. 1BW Dress (Beret and Stone Prestige Suit Order with sword and gloves)

Fig 40A-14b. Junior officer in No. 1BW Dress (Beret and Stone Bush Jacket Order with sword and gloves)





15. 1CW Dress - Tropical Undress

a. Occasions for Wear. Occasions of duty or minor ceremonial in tropical climates.

b. **Description**

Officers (Stone Prestige Suit Order) (<u>Note 1</u>)	Officers and WO1s	WO2s, NCOs and Marines
Beret	Beret/Cap	Beret
Stone Prestige Suit jacket	Stone bush jacket	Stone bush jacket
Stone Prestige Suit trousers	Stone No. 6 trousers	Stone No.6 trousers
Stone Long-sleeved shirt	Anodised rank badges/letters 'RM's	Anodised rank badges/letters 'RM's
Light khaki tie	Lanyards (Note 2)	Lanyards (Note 2)
Anodized rank badges/letters 'RM'	Stone cloth belt	Stone cloth belt
Lanyards (Note 2)	Officer pattern shoes	Black shoes
Stone cloth belt	Stone socks	Stone socks
Officer pattern shoes (Note 3)		
Stone socks		

c. **Decorations/Medals.** Medal ribbons.

Notes:

1. Stone Prestige Suits (Army No. 4 Dress) are issued to officers serving in staff appointments, as Defence Attaches or in ships' detachments. Stone Prestige Suits are not to be worn by officers on parade with troops: when on parade with troops, officers are to wear stone bush jackets.



- 2. Officer pattern navy blue lanyard worn by officers and WO1s on left shoulder. Unit lanyards worn by entitled personnel of all ranks on right shoulder.
- 3. Desert boots may be worn as an alternative to black shoes if issued and ordered by the relevant senior officer.

Fig 40A-15a. Junior officer (ADC) in No. 1CW Dress (with desert boots)





Fig 40A-15c. SNCO in No. 1CW Dress



Fig 40A-15d. Cpl in No. 1CW Dress





16. 2AW Dress - Formal Evening Dress 'Tropical Mess Dress'

a. Occasions for Wear

- (1) Official or public balls, dinners and evening receptions of a formal nature in tropical climates.
- (2) Full ceremonial evening events in tropical climates.

b. **Description**

Lt Colonels and Above	Other Officers	WOs and SNCOs	Corporals and Marines
Сар	Сар	Сар	Сар
White mess jacket (Note 2 and Note 5)	White mess jacket (Note 2 and Note 5)	White mess jacket (Note 5)	Stone bush jacket tunic
White mess waistcoat	White mess waistcoat	White mess waistcoat	Stone No 6 trousers
White Marcella shirt (Note 3)	White Marcella shirt (Note 3)	White Marcella shirt	Stone cloth belt
Black bow tie	Blue mess trousers (Note 4)	Blue trousers	Black shoes
Overalls	Black bow tie	Black bow tie	Medals
Black socks	Black socks	Black socks	(Optionally JNCOs may wear white shirt, blue trousers, scarlet cummerbund and black bow tie for mess dinners etc.)
Wellington boots	Wellington/officer pattern shoes	Black shoes	
Silver spurs			-

c. **Decorations/Medals**

- (1) Broad riband.
- (2) Up to 4 stars of orders.
- (3) One neck decoration.
- (4) Miniature medals.

- 1. The civilian equivalent is Tropical White Tie or Black Tie with medals and decorations as above.
- 2. White mess jackets are fitted with left and right epaulettes for Cols and above. Left or right epaulettes are fitted if aiguillettes are worn.



- 3. Stiff fronted shirt and wing collar (Wing Collar Order) is worn instead by Royal Equerries/Aides-de-Camp if acting in a Royal Household role when so required by Buckingham Palace or the relevant Royal Household.
- 4. Adjutants, Equerries, Military Assistants, Aides-de-Camp and Flag Lieutenants wear overalls, Wellington boots and spurs.
- 5. Cols and above wear medals above the embroidered RM badge. Lt Cols and below wear medals below the Globe and Laurel badge.

Fig 40A-16a. General Officer in No. 2AW
Mess Dress

Fig 40A-16b. Junior officer in No. 2AW Mess Dress





Fig 40A-16c. Cpl in No. 2AW Mess Dress (Alternative Bow Tie Order)



BRd 3(1) Effective February 2019

17. 2BW Dress – Semi Formal Evening Undress 'Tropical Mess Undress'

a. Occasions For Wear

(1) Dinner in tropical climates when No. 2A Dress is not appropriate eg. for ladies' night dinners.

(2) Evening dances and entertainments in tropical climates.

b. Description

Lt Colonels and Above	Other Officers	WOs and SNCOs	Corporals and Marines (Note 3)
Peaked cap or blue field service cap (Note 2)	Cap peaked cap or blue field service cap (Note 2)	Peaked cap	Peaked cap
White mess jacket	White mess jacket	White mess jacket	Stone bush jacket tunic
Scarlet cummerbund	Scarlet cummerbund	Scarlet cummerbund	Stone No 6 trousers
White Marcella shirt	White Marcella shirt	White Marcella shirt	Stone cloth belt
Black bow tie	Blue mess trousers	Blue trousers	Black shoes
Blue mess trousers	Black bow tie	Black bow tie	Medals
Black socks	Black socks	Black socks	
Wellington boots/ officer pattern shoes	Wellington boots/ officer pattern shoes	Black shoes	

c. Decorations/Medals

- (1) Up to 2 stars of orders.
- (2) One neck decoration.
- (3) Miniature medals.

Notes:

1. Civilian equivalent Tropical Black Tie with or without medals and decorations as above.



- 2. Blue RM field service caps (also known as side hats) are optional items that may be purchased by officers and worn in lieu of peaked caps with Mess Undress and Red Sea Rig. They are particularly recommended for wear at sea in order to protect peaked caps from damage or dirt from low deckheads.
- 3. When ordered, JNCOs may, optionally, wear a plain white long-sleeved shirt, blue trousers, scarlet cummerbund and black bow tie in lieu of regimental blues for mess dinners etc.

Fig 40A-17a. General Officer in No. 2BW Mess Undress

Fig 40A-17b. Junior Officer in No. 2BW Mess Undress






Fig 40A-17c. Cpl in No. 2BW Mess Undress (Alternative Bow Tie Order)



18. 2CW Dress - Informal Evening Dress 'Red Sea Rig'

- a. Occasions for Wear. Informal evening uniform in ships and establishments.
- b. **Description**

Officers	WOs and SNCOs	Corporals and Marines
As for 2C Dress	As for 3AW Dress	As for 3AW Dress

c. **Decorations/Medals**. None.

Fig 40A-18a. Junior Officer in 2C Dress



19. 3AW Dress - General Duty Dress "Half Stones"

a. Occasions for Wear. Semi formal day rig worn in tropical climates in headquarters, barracks and for day-to-day duties by personnel not involved in field training or manual work. Worn by all ranks as night clothing at sea in tropical climates although No.2C Red Sea Rig should be worn for appropriate formal functions when at sea. Worn by drill instructors for parade training. The recommended rig for Commanding Officer's orderly rooms and other minor regimental occasions in units.

b. **Description**

Officers and WO1s	WO2s and SNCOs	Corporals and Marines
Beret (Note 1)	Beret (Note 1)	Beret (Note 1)
Stone short sleeved shirt (Note 2)	Stone short sleeved shirt (Note 2)	Stone short sleeved shirt (Note 2)
Stone No. 6 trousers	Stone No. 6 trousers	Stone No. 6 trousers
Stone socks	Stone socks	Stone socks
Lanyards (Note 7)	Lanyard (Note 7)	Lanyards (Note 7)
Corps pattern belt (Note 6)	Corps pattern belt (Note 6)	Corps pattern belt (Note 6)
Anodised rank badges/letters 'RM' (Note 3)	Anodised letters 'RM' (Note 3)	Anodised letters 'RM' (Note 3)
Black shoes (Note 4 and Note 5)	Black shoes (Note 4 and Note 5)	Black shoes (Note 4 and Note 5)

c. **Decorations/Medals.** None.

Notes:

- 1. Beret to be worn with an anodized cap badge.
- 2. Collar worn open.



- 3. Worn in shoulder strap. Officers also wear anodized rank insignia in strap or on slides.
- 4. Desert boots may be worn when issued (certain assignment/drafts only) and ordered by the relevant senior officer.
- 5. When Drill Order is ordered, officer pattern/Army pattern boots are to be worn in lieu for parade training. WO1s wear officer pattern shoes (or boots for Drill Order).

(Continued)

Notes (Continued):



- 6. Corps pattern belt to be worn with leather buckle over the left hip and silver buckle adjusted to fit centrally. When Drill Order is ordered, ceremonial belts (Sam Browne, WO2 leather belt or white belt) are to be worn in lieu for parade training.
- 7. All ranks wear a unit lanyard (right shoulder) where appropriate. Officers and WO1s also wear an officer pattern lanyard (left shoulder).

20. 3BW Dress - General Duty Dress "Tropical Shorts Order"

a. Occasions For Wear. Semi-formal day rig worn in tropical climates by ships' detachments or as an alternative to No. 3AW Dress (if issued) in headquarters, barracks and for day-to-day duties by personnel not involved in field training or manual work.

b. **Description**

Officers and WO1s	WO2s and SNCOs	Corporals and Marines
Beret (Note 1)	Beret/Cap (Note 1)	Beret/Cap (Note 1)
Stone short sleeved shirt (Note 2)	Stone short sleeved shirt (Note 2)	Stone short sleeved shirt (Note 2)
Stone shorts	Stone shorts	Stone shorts
Stone stockings	Stone stockings	Stone stockings
Black shoes (Note 4)	Black shoes (Note 4)	Black shoes (Note 4)
Corps pattern belt (Note 6)	Corps pattern belt (Note 6)	Corps pattern belt (Note 6)
Anodised rank badges/letters "RM" (Note 3)	Anodised rank badges/letters 'RM' (Note 3)	Anodised rank badges/letters 'RM' (Note 3)
Lanyard (Note 6)	Lanyard (Note 6)	Lanyard (Note 6)

c. Decorations/Medals. None.

Notes:

- 1. Beret to be worn with an anodised badge.
- 2. Collar worn open.



- 3. Worn in shoulder strap. Officers also wear anodized rank insignia in strap or on slides.
- 4. Desert boots may be worn when issued (certain drafts/appointments only) and ordered by the relevant senior officer.
- 5. Corps pattern belt to be worn with leather buckle over the left hip and silver buckle adjusted to fit centrally.
- 6. All ranks wear a unit lanyard (right shoulder) where appropriate. Officers and WO1s also wear an officer pattern lanyard (left shoulder).

BRd 3(1) Effective February 2019

Fig 40A-20a. Junior officer in No. 3BW Dress







Fig 40A-20c. Cpl in No. 3BW Dress



WO1/WO2 RM WEARING OF SWORD

Occasions for wear: As per RM Dress table

Fig 40A-21a. Front view

Fig 40A-21b. Side view





ANNEX 40B

RM OFFICERS OUTFIT SCALES

1. Scale 1 - RM Officers Entered for General Service

a. Entitlement to Scale

- (1) The uniform outfit shown at <u>sub para b</u> is to be issued to all Officers including SO(LE) on first entry.
- (2) Officers who resume full RM Service, or return on FTRS, after a break of more than 4 years are entitled to free issue of uniform in accordance with <u>sub para b</u>.
- (3) Officers who resume full RM Service, or return on FTRS, after a break of less than 4 years are to re reimbursed in accordance with JSP 754.

b. Basic Outfit

(1) Items Provided by Means of Cash Grant

	Scale	Notes
Boots, ankle, black	1 pr	
Cap, plastic, RM Officers	1	
Tie, Khaki, light braided	1	
Luggage allowance		
Cash grant paid automatically by Unit HR Cell on receipt of OAL. Gran scale 128 refers	ts and allow	ances

(2) Items Provided by Contract Arrangement

	Scale	Notes
Blue serge uniform suit (tunic and trousers)	1	
Lovat suit (tunic and trousers)	1	
Scarlet mess jacket	1	
Blue mess waistcoat	1	
Blue mess trousers	1 pr	

(3) Items Issued from Service Stocks

	Scale	Notes
Bag, daysack, black	1	
Bag, travelling	1	
Belt, waist, Corps pattern	1	
Beret, green, RM	1	1
Braces	1 pr	

	Scale	Notes
Buckle, anodised, 2 prong	1	
Buckle, Bronze, 2 prong	1	
Buttons, Corps, anodised, 2.54 cms size (blue tunic)	4	
Buttons, Corps, anodised, 1.90 cms size (blue tunic)	10	
Buttons, Corps, bronze, 2.54 cms size (lovat tunic)	4	
Buttons, Corps, bronze, 1.90 cms size (lovat tunic)	10	
Buttons, Lion and Crown, gilt, 1.90 cms size (mess jacket)	4	
Buttons, Lion and Crown, gilt, 1.27 cms size (mess jacket)	4	
Cummerbund, scarlet	1	
Gloves, brown cape	1 pr	
Holdall	1	
Jacket, lovat, foul weather	1	11
Jersey, wool, heavy, olive	1	2
Knife, clasp	1	
Knife, fork and spoon set	1	
Lanyard, blue (officers)	1	
Lanyard, AP	1	
Letters, 'RM' anodised	1 pr	
Letters, 'RM bronze	1 pr	
Mug	1	
Shirt, evening, collar-attached	2	
Shirt, stone, long sleeve	2	
Shirt, stone, short sleeve	3	
Shirt, white, double cuff	2	
Shirt, white, short sleeve	2	
Shoes, black leather, with toe-cap	1 pr	
Shoes, fitness	1 pr	
Shoes, training, indoor	1 pr	
Socks, black	3 prs	
Socks, combat, black	6 prs	
Tie, black	1	
Tie, evening, double ended	1	
Trousers, lovat, barrack dress	1 pr	10
Waist hooks, bronze	1 pr	
Waist hooks, black	1 pr	

	Scale	Notes
Badges		
Globe and Laurel silver/anodised small (collar badge)	1 pr	
Globe and Laurel silver/anodised large (cap/beret)	2	
Lion and Crown anodised (cap/beret)	2	
Globe and Laurel silver/anodised miniature (for mess jacket)	1 pr	
Globe and Laurel bronze small (collar badge)	1 pr	
Globe and Laurel bronze (for beret-combat dress)	1	
Lion and Crown (for beret-combat dress)	1	
Stars, rank anodised 1.59 cms (for raincoat and blue tunic)	4	
Stars, rank bronze 1.59 cms (for lovat tunic)	4	
Stars, rank anodised 0.95 cms (for mess jacket)	4	
Sliders		
Shoulder Rank Badges		
Black on green (for heavy wool jerseys and combat shirts)	4	
DPM (for combat jackets)	2	
Flashes		•
Royal Marines Commando, red on blue for heavy wool jerseys	1 pr	1
Royal Marines Band Service, red on blue for heavy wool jerseys	1 pr	3
Royal Marines Commando, Black on green for DPM garments	5 prs	

c. Additional Items for Certain Officers

(1) Young Officers on First Joining Officers Training Wing, Lympstone

	Scale	Notes
Beret, blue, RM	2	4
Boots, Army pattern (AP)	1 pr	5
Face veil	1	5
Jersey, wool, heavy, olive	1	5
Laces (for boots AP)	1 set	5
Shorts, PT, blue	2 prs	5
Socks, gortex	1	5
Vests, cotton, gym, blue	2	5

(2) Officers of the Rank of Lt Colonel Appointed as Equerries, MAs, ADCs and Flag Lieutenants or Major. (Items provided by means of a cash grant)

	Scale	Notes
Overalls	1 pr	
Wellington boots	1 pr	
Spurs	1 pr	
Cash grant paid automatically by Unit HR Cell on receipt of OAL. Gran scale 135 refers	ts and allow	/ances

(3) RM Adjutants on First Appointment. (Items provided by means of a cash grant)

	Scale	Notes
Overalls	1 pr	
Wellington boots	1 pr	
Spurs	1 pr	
Cash grant paid automatically by Unit HR Cell on receipt of OAL. Grants and allowances scale 133 refer		

(4) Officers Appointed to Royal Navy Students Presentation Team, Area Careers Liaison Officers and as Ethnic Minority Liaison Officers. (Items provided by contract arrangement)

	Scale	Notes
Lovat suit (tunic and trousers)	1	

d. Tropical Outfit. (Issued on first occasion of need)

(1) Items Provided Special Contract

	Scale	Notes
Jacket, mess, white (Made-to-measure)	2	
Waistcoats, mess white (Made-to-measure)	2	
Tunic, white, cloth (Made-to-measure)	2	6
Trousers, white (Made-to-measure)	2	6
Shoes, white	1 pr	6

(2) Items Issued from Service Stocks

	Scale	Notes
Badge: Globe and laurel, anodised: sm (collar badge)	1 pr	
Badge: Globe and laurel, silver/anodised miniature (for mess jacket)	1 pr	
Buttons, Corps, anodised: 2.54 cms size (stone jacket)	4	
Buttons, Corps, anodised: 1.90 cms size (stone jacket)	6	
Buttons, Lion and Crown, gilt: 1.90 cms size (white mess jacket)	4	
Buttons, Lion and Crown, gilt: 1.27 cms size (white mess coat)	4	
Stars, rank, anodised: 1.59 cms size (stone jacket)	1 set	
Stars, rank, anodised: 1.27 cms size (white mess jacket)	1 set	
Buckle, anodised, 2 prong	1	
Waist hooks, brass	1 pr	
Trousers, stone	2 prs	
Jacket, stone	2	

e. Additional Items for Certain Officers

(1) Officers Serving in Detachments Afloat

	Scale	Notes
Shorts, tropical stone	2 prs	
Stockings, stone	2 prs	
Shirt, AWD	3	
Trousers, AWD	2	

(2) Officers Serving with Naval Party 1002, Diego Garcia

	Scale	Notes
Shirts, stone, short sleeve	4	
Shoes, boat	1 pr	
Shorts, stone	6 prs	
Stockings, stone	2 prs	
Boots, desert	2 prs	

(3) Officers Serving in Prestige Posts Appointed by CGRM

	Scale	Notes
Trousers, stone (white prestige)	1 pr	7
Tunic, stone (white prestige)	1	7

(4) General Officers - Ceremonial Accoutrements for No 1 Dress

	Scale	Notes
Gold Shoulder cords	1 pr	
Waist sash, crimson and gold	1	
Dress sword with metal scabbard	1	
Gloves, white, wash leather	1 pr	
Sword knot, crimson and gold	1	
Swords slings, gold	2	

(5) Band - Officers No 1 Dress

	Scale	Notes
Gloves, white, wash-leather	1 pr	
Frock-coat, blue with stand-up collar	1	
Waist sash, crimson and gold	1	
Tunic cloth, blue with stand up collar	1	
Cape, cloth, blue	1	
Sword with metal scabbard	1	
Sword knot, gold	1	
Sword slings, gold	2	

f. Personal Loan Items

	Scale	Notes
Bag, linen	1	
Belt, green, waist	1	
Bergen liner medium	1	
Bivvy poles	1	
Cap cold weather	1	
Boots, combat, assault	2 prs	
Combat 95 to scale	1 set	8
Disc, identity, stainless steel (with 8 de of bead chain and 2 connectors)	2	
Drawers, cold weather	2 prs	
Gun fenders (peltor)	1 pr	
Helmet, combat	1	
Helmet, cover	1	
Insoles for boots, combat, assault	2 prs	
Liner for ECW Trousers	1 pr	
Respirator, S10 (complete with haversack spare canister and w/bottle cap)	1	

	Scale	Notes
Sam Browne belt, right brace and frog	1 set	
Towels, hand, green	2	
Vest, cold weather	2	

Notes:

- 1. Issued when qualified (except Band Officers).
- 2. Only one JWH to be maintained after initial training.
- 3. Issued to Band Officers.
- 4. Green beret to be maintained in lieu when qualified.
- 5. Not required to be maintained after initial training.
- 6. Band Officers only. Other Officers serving in prestige appointments are to have approval from RMSTO Navy Command HQ.
- 7. RMSTO Navy Command HQ will advise supply procedure.
- 8. CS95 comprising of:

CS95 jacket	Qty 2
CS95 shirt	Qty 3
CS95 trousers	Qty 3
Shirt, field, cw (Norwegian)	Qty 2
Shirt, 'T' olive	Qty 2
Glove, contact	Qty 1 pr
Glove, CS95	Qty 1 pr
CS95 gaiters	Qty 1 pr
Gortex outer jacket	Qty 1
Gortex outer trousers	Qty 1
Fleece	Qty 1



- 9. MSF Officers who ceased active service more than four years before taking up their MSF appointment, are entitled to a gratuitous issue of uniform. Due to the variety of RMs uniforms RM MSF Officers are required to wear uniform are to obtain a list of required items of dress from their employing authority and submit to RMSTO Navy Command HQ for approval.
- 10. Barrack dress trousers, not from suit. Personnel serving within NCHQ, Staff College (Course Instructors and Students), HQ Staff as directed by Unit Commanding Officers and Drill Instructors who wear Lovats within the working environment are entitled to an additional pair of Lovat Trousers.
- 11. Issued as a gratuitous issue to all RM Band members, personnel serving within NCHQ, Staff College (Course Instructors and Students), HQ Staff as directed by Unit Commanding Officers and Drill Instructors who wear Lovats within the working environment.

2. Scale 2 - RMR Officers

a. **Entitlement to Scale.** The uniform outfit shown at $\underline{\text{sub para b}}$ is to be issued to all Officers on first entry.

b. Basic Outfit

(1) Items Provided by Means of Cash Grant

	Scale	Notes
Cap, plastic, RM Officers	1	
Blue serge uniform suit (tunic and trousers)	1	
Boots, Angle, Black	1	
Tie, Khaki	1	
Cash grant paid automatically by Unit HR Cell on receipt of OAL. Gran scale 305 refer.	ts and allow	vances

(2) Items Issued from Service Stocks

	Scale	Notes
Badge: Globe and Laurel, silver/anodised, Ige (cap/beret)	1 pr	
Badge: Globe and Laurel, silver/anodised, sm (collar badge)	2	
Badge: Lion and Crown, anodised (cap/beret)	1	
Badge: Globe and Laurel, bronze (beret-combat dress)	1	
Badge: Lion and Crown (beret - combat dress)	1	
Stars, rank anodised 1.59 cms (blue tunic)	4	
Stars, rank bronze 1.29 cms (lovat tunic)	4	
Slide: Shoulder rank badges:		
Slide: Black on green (jersey h/w and shirt)	4	
Slide: DPM (combat jacket)	2	
Flashes: Royal Marines Commando, red on blue (jersey h/w)	1 pr	1
Flashes: Royal Marines Commando, black on green (DPM)	1 pr	1
Belt, waist, Corp pattern	1	
Beret, blue, RM	1	2
Braces	1 pr	
Clasp, knife	1	
Gloves, brown, cape	1 pr	
Jersey, Olive H/W	1	
Lanyard, blue (officers)	1	
Lanyard, AP	1	

	Scale	Notes
Letters, "RM"	1 pr	
Mug	1	
Shirts, stone, long sleeve	2	
Shirts, stone, short sleeve	3	
Shirts white, double-cuff	2	
Shoes black leather, with toe-cap	1 pr	
Shorts, blue	1 pr	
Shoes, fitness	1 pr	
Socks black	2 prs	
Socks combat, olive drab	3 prs	
Tie black	1	
Trousers, lovat barrack dress	1 pr	
Vest, blue, gym	2	

c. Personal Loan Items

	Scale	Notes
Belt, waist, green	1	
Boots, combat, assault	1 pr	
Bergen liner medium & large	1	
Bivvy poles	1	
Cap cold weather	1	
C95 to scale	1 set	3
Disc identity	2	
Drawers, cold weather	2	
Gun fenders (peltor)	1	
Insoles, for boots, combat assault	1 pr	
Liner, for combat jacket	1	
Sam Browne belt, right brace and frog	1 set	
Towels, hand, green	2	

d. **Mess Dress.** RMR Officers may provide themselves at their own expense with RM Officer's temperate mess dress. The alternative is mess undress uniform with white Marcella fronted shirt and black bow tie. Honorary Officers of the RMR may be issued with a Mess Undress Uniform at public expense on first appointment.

Notes:

- 1. Issued when qualified.
- 2. Green beret to be maintained in lieu when qualified
- 3. C95 comprising of:



C95 jacket	Qty 2	Glove, CS95	Qty 1 pr
C95 shirt	Qty 3	C95 gaiters	Qty 1 pr
C95 trousers	Qty 3	Gortex outer jacket	Qty 1
Shirt, field, cw (Norwegian)	Qty 2	Gortex outer trousers	Qty 1
Shirt, 'T' olive	Qty 2	Fleece	Qty 1
Glove, contact	Qty 1 pr		

4. RMR Officers undertaking FTRS are entitled to a gratuitous issue of those item that make up the shortfall between Scales 2 and 1. Gratuitous items will be made on first assignment only.

3. Scale 3 - RMR Officers - Additional Items Required on Transferring to the Regular Corps on a Special Short Service Commission

- a. No Cash Grant
- b. Items Issued from Service Stocks

	Scale	Notes
Bag, travelling	1	
Belt, waist, Corps pattern	1	
Cummerbund, scarlet	1	
Flashes, Royal Marines Commando, black on green (DPM)	5 pr	1
Holdall	1	
Knife, fork and spoon set	1	
Jersey, H/W Olive	1	
Lanyard, coloured (when required)	1	
Letters 'RM', bronze	1 pr	
Letters 'RM' anodised	1 pr	
Socks, black	1 pr	
Socks, combat, black	3 prs	
Whistle	1	

c. Personal Loan Items

	Scale	Notes
Boots, combat, assault	1 pr	
Combat 95 to scale	1 set	2
Headover	1	
Helmet, combat	1	
Helmet, cover	1	
Insoles for boot, combat assault	1	
Respirator, S10	1	
Vest, cold weather	2	

Notes:

1. For CS95



2. CS95 – comprising of:

CS95 jacket	Qty 2	Glove, CS95	Qty 1 pr
CS95 shirt	Qty 3	CS95 gaiters	Qty 1 pr
CS95 trousers	Qty 3	Gortex outer jacket	Qty 1
Shirt, field, cw (Norwegian)	Qty 2	Gortex outer trousers	Qty 1
Shirt, 'T' olive	Qty 2	Fleece	Qty 1
Glove, contact	Qty 1 pr		

4. Scale 4 - RMR Officers - Officers Uniform to be Returned on Early Discharge

- a. Officers discharged within the first six months of service are to return all clothing issued in accordance with Chapter 40 Annex 40B Para 1 Scale 1.
- b. Officers discharged after six months but with less than four years service are to return all items in <u>sub para d</u>.
- c. Officers discharged with more than 4 years service are to return all items on Personal Loan and their General Service Respirator.

BRd 3(1)

d. Item

	Scale	Notes
Respirator, haversack and canister	1	
Blue	1	
Lovat Suit	1	
Jacket, Mess, scarlet,	1	
Waistcoat, Mess, blue	1	
Cap, plastic officers	1	
Bag, travelling	1	
Waistcoat, white	2	1
Jacket, Mess, white	2	1
Jersey, H/W Green	1	
Luggage		2
All items held on Personal Loan as detailed in Kit rec	ord Book.	'

Notes:



1. Only if issued with Tropical Clothing.

2. Officers are required to refund the cash grant that is paid for the purchase of suitable luggage, unless they can provide the appropriate receipts for luggage bought. Officers who are unable to provide a receipt may submit an application for waiver to BRNC or CTCRM as appropriate. Each case will be dealt on its merits. JSP 754.

ANNEX 40C

RM WOS, NCOS AND OTHER RANKS KIT SCALES

1. Scale 1 - RM WOs, NCOs and Men Compulsory Kit Scales (Except Buglers and Band Ranks)

a. Basic Outfit. Items Issued from Service Stocks

	Scale	Notes
Badge: Globe and Laurel, anodised, Ige (collar badge)	1 pr	
Badge: OR's, anodised (cap/beret)	2	
Badge: Globe and Laurel, bronze, sm (collar badge)	1 pr	
Badge: OR's, bronze (beret-combat dress)	1	
Letters: 'RM' anodised	1 pr	
Letters: 'RM' bronze	2 pr	
Bag, daysack, black	1	
Bag, linen, brown	1	
Bag travelling	1	
Belt, waist, Corps pattern	1	
Beret, blue, RM	2	1
Boots, ankle, army pattern (AP)	1 pr	
Braces	1 pr	
Cap, plastic, RM	1	
Flashes: Royal Marines Commando, red on blue (jersey h/w)	1 pr	1
Flashes: Royal Marines Commando, black on green (DPM5)	5 pr	1
Gloves cotton, white	1 pr	
Holdall	1	
Jacket, lovat, foul weather	1	9
Jersey, olive, H/W	1	
Knife, clasp	1	
Knife, fork and spoon set	1	
Lanyard, army pattern	1	
Mug	1	
Pillow slips, cotton	2	
Sheets, white	3	
Shirts, stone, long sleeve	2	
Shirt, stone, short sleeve	3	
Shoes, black, leather, DMS	1 pr	
Shoes fitness	1 pr	
Socks, combat black	5 prs	

	Scale	Notes
Suit, Lovat (tunic and trousers)	1	
Tie, worsted, braid, drab	1	
Trousers, blue, serge No 1 Dress RM	1 pr	
Trousers, lovat (barrack dress)	1	8
Tunic blue, serge No 1 Dress RM	1	

b. Additional Items for New Entrants. Items Issued from Service Sources

	Scale	Notes
Face veil	2	2
JWH	1	2
Sheet	1	2
Shoes, training, indoor	1 pr	2
Shorts, PT, blue	2 prs	2
Socks, Gortex	1	2
Vest, blue	2	2

c. Additional Items for Certain Ranks

(1) Ranks in Detachments Afloat

(a) Items Issued from Service Sources

	Scale	Notes
Jacket WP	1	
Shirt, AWD	3	3
Trousers, AWD	2 prs	3

(b) Items Provided on Personal Loan

	Scale	Notes
Helmet, white, Wolseley pattern	1	
Ball ornament, GM	1	
Front, plate	1	
Chain, chin, GM	1	
Boots, DMS	1 pr	

(c) Ranks in Commando Units

	Scale	Notes
Lanyard, coloured	1	

I

(2) Chefs (issued immediately before qualifying course)-(items issued from Service stocks)

	Scale	Notes
Jacket, food handlers	6	
Neckerchief	6	
Trousers, food handlers	4 prs	
Apron, food handlers	6	
Cap, food handlers	4	
Boots, DMS	1 pr	

(3) Tradesmen (VMs, ARM, MM)-(items provided on personal loan)

	Scale	Notes
Coveralls, green	5 prs	
Boots, DMS	1 pr	

(4) Drivers-(items on personal loan)

	Scale	Notes
Coveralls, green	2	
Boots, DMS	1 pr	

(5) Mountain Leaders-(items on personal loan)

	Scale	Notes
Tracksuit	1	

(6) Physical Training Instructors - (items issued from Service stocks)

	Scale	Notes
Tracksuit	2	
Shorts, white	3	
Socks, white	5	
Trousers, gym	2	
Waist, belt	1	
Vest, gym	5	
Indoor top, white,	2	
Sweatshirt, grey	2	
Shoe, fitness training	2	
Training shoe, indoor	2	6
Track suit, Gortex, blue	1	

d. Additional Items Issued on Promotion

(1) Sergeant

(a) Items Provided by Uniform Grant via Unit HR Cell

	Class I	Class II	Notes
Sergeant Mess Undress (Jacket & Trousers)	1		10



Note. Claims for Mess Dress uniform grants are to be submitted manually through JPA on form JPA F011.

(b) Items Issued from Service Sources

	Class I	Class II	Notes
Bow tie	1		
Sash, worsted, scarlet	1		
Shirt, evening, male/female	1		

(2) Warrant Officer 1

(a) Items Provided by Means of a Cash Grant

	Scale	Notes
Tunic, blue No 1 Dress, officers' pattern material with stand-up collar	1	
Boots, officers pattern	1 pr	
Cap, plastic, officers pattern	1	

(b) Items Provided from Service Sources

	Scale	Notes
Badge, beret, anodised, officer's pattern	1	
Badge, cap, officer's pattern	1	
Badge, collar, anodised and silver	2	
Lanyard, blue, officers' pattern	1	
Shoes, black leather with toe caps, officers pattern	1 pr	

(3) Warrant Officer 2-(items provided from Service sources)

	Scale	Notes
Badge, split anodised (for cap & beret)	2	
Badge, split bronze (for beret)	1	
Gloves, brown, cape	1 pr	

e. Tropical Outfit (issued on first occasion of need)

	Scale	Notes
Buttons, anodised, large	4	
Buttons, anodised, small	6	
Jacket, stone	2	
Trousers, stone	2	
Rings, split	10	
Waist hooks, brass	1 pr	

Additional Items for Certain Ranks (Ranks in detachment afloat)

	Scale	Notes
Shorts, stone	2 prs	
Stockings, stone	2 prs	
Shoes Boat	1 pr	

f. Personal Loan Items (all ranks)

	Scale	Notes
Bag, kit, seaman's (large)	1	
Bag, kit, universal (small)	1	
Belt sword, brown leather	1	5
Belt, waist, green	1	
Boots, combat, assault	2 prs	
Bergen Liner, medium & large	1	
Bivouac poles	1	
Cap cold weather	1	
Combat 95	1 set	6
Disc, identity	2	
Drawers, cold weather	1 pr	
Gun fenders (Peltor)	1	
Helmet, combat	1	
Helmet cover	1	
Insoles for boots, combat assault	2 prs	
Plastic Equipment:		
Belt, waist, white	1	3
Locket union	1	3

	Scale	Notes
Respirator, S10 (canister, haversack, w/bottle cap)	1	
Sam Browne Belt, right brace and frog	1 set	7
Towels, hand, green	2	
TRS ECW liner	1 pr	
Vest, cold weather	2	

Notes:

- 1. Only when qualified Beret Blue replaced with Beret Green.
- 2. Not required to be maintained after initial training.
- 3. Not Warrant Officers.
- 4. Local purchase only, further information available from SO Policy HMS TEMARAIRE.
- 5. WO2 and Provost Sergeant only.
- 6. CS95 comprising of:



CS95 jacket	Qty 2	CS95 shirt	Qty 3
CS95 trousers	Qty 3	Shirt, field, cw (Norwegian)	Qty 2
Shirt, 'T' olive	Qty 2	Glove, contact	Qty 1 pr
Glove, CS95	Qty 1 pr	CS95 gaiters	Qty 1 pr
Gortex outer jacket	Qty 1	Gortex outer trousers	Qty 1
Fleece	Qty 1		

- 7. WO(1) only.
- 8. Barrack dress trousers, not from suit. Personnel serving within NCHQ, Staff College (Course Instructors and Students), HQ Staff as directed by Unit Commanding Officers and Drill Instructors who wear Lovats within the working environment are entitled to an additional pair of Lovat Trousers.
- 9. Issued as a gratuitous issue to all RM Band members, personnel serving within NCHQ, Staff College (Course Instructors and Students), HQ Staff as directed by Unit Commanding Officers and Drill Instructors who wear Lovats within the working environment.
- 10. This Uniform Grant is not retrospective, is a one-time only issue and applicable to new promotes to Sergeant from 01/04/09. Future maintenance costs are to be met at the individuals own expense.

2. SCALE 2 - Royal Marines Band Service WOs, NCOs, Buglers and Musicians Compulory Kit Scales

a. Basic Kit (Males and Females)

(1) Items Provided Under Service Sources

	Bugler	Musician	Notes
Card, identity (MOD Form 90)	1	1	12
Disc, identity (and chain)	2	2	12
Sheets, white	3	3	1 & 28
Slips, pillow	2	2	1 & 28

(2) Items Issued from Naval Stores

	Bugler	Musician	Notes
Badge, beret, bronze (combat dress)	2	2	12
Badge, caps and beret, anodised	4	4	12
Badge, collar, anodised (for use in No 1A Dress - Regimental Blue Dress)	1 pr	1 pr	-
Bag, operational, black	1	1	12
Belt, waist, Corps pattern	1	1	12
Beret, blue	1	1	12
Boots, RM Band (George boot)	1 pr	1 pr	29
Boots, safety, Steel tow cap (PPE)	1 pr	1 pr	30
Braces	1 pr	1 pr	-
Cap, plastic, RM (male or female pattern)	2	2	29
Daysack, black	1	1	12
Dress cords, royal, silk	1	-	2
Dress cords, royal, worsted	1	-	3
Gloves, cotton, white (for use in No. 1A Dress - Rdegimental Blue Dress)	1 pr	1 pr	4 & 12
Greatcoat	1	1	5
Holdall, field, roll	1	1	12
Jersey, wool, heavy, olive	2	2	12
Letters 'RM', anodised (for use in No. 1A Dress - Regimental Blue Dress)	1 pr	1 pr	-
Letters 'RM', bronze (for use in stone shirts)	2 prs	2 prs	12
Raincoat, green	1	1	6

BRd 3(1)

'Royal Marines Band Service' shoulder flash, red on navy (jersey, wool, heavy)	1 pr	1 pr	7
'Royal Marines Band Service' shoulder flash, black on green	5 pr	5 pr	7
'Royal Band' shoulder flash, red on navy (jersey, wool, heavy)	1	1	8
'Royal Band' shoulder flash, navy on white	5	5	8
'Royal Band' shoulder flash, gold on navy (Band Ceremonial tunic & Blues tunic)	2	2	8
'Royal Band' shoulder flash, gold on green (Lovat jacket)	1	1	9
Shirts, stone, long sleeve	2	2	12
Shirts, stone, short sleeve	5	5	12
Shoes, black leather, DMS	1 pr	1 pr	10 & 12
Shoes, court style (females only - for use in Lovat and Mess Undress skirt)	1 pr	1 pr	7
Shoes, fitness (for indoor and outdoor use)	2 prs	2 prs	12
Socks, black	5 prs	5 prs	12
Trousers, blue, No. 1A Dress - Regimental Blue Dress	3 prs	-	11
Trousers, Lovat - barrack dress (males only)	2 prs	2 prs	12 & 27
Tunic blue, No. 1A Dress - Regimental Blue Dress	1	1	-
Shorts, PT, blue	2 prs	2 prs	12
Socks, PT, white	2 prs	2 prs	12
T-shirt, gym, white	2	2	12

(3) Personal Loan Items Issued from Specialist Clothing

	Bugler	Musician	Notes
Armour, body, cover	1	1	12 & 28
Armour, body, fill	1	1	12 & 28
Bag, linen	1	1	12
Bag, shelter	1	1	12
Bag, sleeping	1	1	12
Belt, PLCE			12
Belt, waist, green	1	1	12
Bergen, pack	1	1	12

Bottles, water	Boots, combat, assault, brown	2 prs	2 prs	12
Cap, cold weather 1 1 1 12 Case, tool, entrenching 1 1 12 Cover, bag, sleeping 1 1 12 Cover, helmet 1 1 12 Daysack, MTP 1 1 12 Defenders, ear 1 1 12 Drawers, thermal 2 2 12 Galters 1 pr 1 pr 12 Gloves, contact 1 1 1 12 Gloves, leather 1 1 1 12 Headover 1 1 1 12 Helmet 1 1 1 12 Helmet 1 1 1 12 Helmet 1 1 1 12 Jacket, buffalo 1 1 1 12 Karabiner 1 1 1 12 Knife, clasp (and lanyard) 1 1 1 12 <	Bottles, water	2	2	12
Case, tool, entrenching 1 1 12 Cover, bag, sleeping 1 1 12 Cover, bag, sleeping 1 1 12 Cover, helmet 1 1 12 Daysack, MTP 1 1 12 Defenders, ear 1 1 12 Drawers, thermal 2 2 12 Galters 1 pr 1 pr 1pr Gloves, contact 1 1 1 Gloves, leather 1 1 12 Headover 1 1 12 Headover 1 1 12 Helmet 1 1 12 Helmet 1 1 12 Helmet 1 1 12 Helmet 1 1 12 Jacket, buffalo 1 1 12 Jacket, buffalo 1 1 12 Karabiner 1 1 12	Bungees	4	4	12
Cover, bag, sleeping 1 1 12 Cover, helmet 1 1 12 Daysack, MTP 1 1 12 Defenders, ear 1 1 12 Drawers, thermal 2 2 12 Gaiters 1 pr 1 pr 12 Gloves, contact 1 1 12 Gloves, leather 1 1 12 Headover 1 1 12 Helmet 1 1 12 Helmet 1 1 12 Jacket, buffalo 1 1 12 Karabiner 1 1 12 Knife, clasp (and lanyard) 1 1	Cap, cold weather	1	1	12
Cover, helmet 1 1 1 12 Daysack, MTP 1 1 12 Defenders, ear 1 1 12 Drawers, thermal 2 2 12 Gaiters 1 pr 1 pr 12 Gloves, contact 1 1 12 Gloves, leather 1 1 12 Headover 1 1 12 Helmet 1 1 12 Helmet 1 1 12 Jacket, buffalo 1 1 12 Jacket & trousers, thermal 1 1 12 Karabiner 1 1 12 Kinfe, clasp (and lanyard) 1 1 12 Knife, clasp (and lanyard) 1 1 12 Knife, fork and spoon set 1 1 12 Liner, bag, large 1 1 12 Mat, sleeping 1 1 12 Mug, plastic, green	Case, tool, entrenching	1	1	12
Daysack, MTP 1 1 12 Defenders, ear 1 1 1 12 Drawers, thermal 2 2 12 Gaiters 1 pr 1 pr 12 Gloves, contact 1 1 12 Gloves, leather 1 1 12 Headover 1 1 12 Helmet 1 1 12 Helmet 1 1 12 Jacket, buffalo 1 1 12 Krife, clasp (and lanyard) 1 1 12 Knife, clasp (and lanyard) <td< td=""><td>Cover, bag, sleeping</td><td>1</td><td>1</td><td>12</td></td<>	Cover, bag, sleeping	1	1	12
Defenders, ear 1 1 12 Drawers, thermal 2 2 12 Gaiters 1 pr 1 pr 12 Gloves, contact 1 1 12 Gloves, leather 1 1 12 Headover 1 1 12 Helmet 1 1 12 Helmet 1 1 12 Jacket, buffalo 1 1 12 Karabiner 1 1 12 Knife, clasp (and lanyard) 1 1 12 Knife, fork and spoon set 1 1 12 Liner, bag, large 1 1	Cover, helmet	1	1	12
Drawers, thermal 2 2 12 Gaiters 1 pr 1 pr 12 Gloves, contact 1 1 1 Gloves, leather 1 1 12 Headover 1 1 12 Helmet 1 1 12 Helmet 1 1 12 Jacket, buffalo 1 1 12 Karbiner 1 1 12 Karbiner 1 1 12 Knife, clasp (and lanyard) 1 1 12 Knife, fork and spoon set 1 1 12 Liner, bag, large 1 1 12 Mat, sleeping 1 1 12 Mug, metal 1 1 <	Daysack, MTP	1	1	12
Gaiters 1 pr 1 pr	Defenders, ear	1	1	12
Gloves, contact	Drawers, thermal	2	2	12
Gloves, leather	Gaiters	1 pr	1 pr	12
Headover	Gloves, contact	1	1	12
Helmet	Gloves, leather	1	1	12
Jacket, buffalo 1 1 12 Jacket & trousers, thermal 1 1 12 Karabiner 1 1 12 Knife, clasp (and lanyard) 1 1 12 Knife, fork and spoon set 1 1 12 Liner, bag, large 1 1 12 Liner, bag, small 2 2 12 Mat, sleeping 1 1 12 Mug, metal 1 1 12 Mug, plastic, green 1 1 12 Pad, hip 1 1 12 Pouch, ammunition 2 2 12 Pouch, bottle, water 1 1 12 Pouch, bottle, water 1 1 12 Pouches, side 2 2 12 Respirator and haversack 1 1 12 Sack, compression 1 1 12 Shirt, MTP 3 3 12 Smock, combat, MTP 2 2 12	Headover	1	1	12
Jacket & trousers, thermal 1 1 12 Karabiner 1 1 12 Knife, clasp (and lanyard) 1 1 12 Knife, fork and spoon set 1 1 12 Liner, bag, large 1 1 12 Liner, bag, small 2 2 12 Mat, sleeping 1 1 12 Mug, metal 1 1 12 Pad, hip 1 1 12 Pouch, ammunition 2 2 12 Pouch, bottle, water 1 1 12 Pouch, bottle, water 1 1 12 Pouches, side 2 2 12 Respirator and haversack 1 1 12 Sack, compression 1 1 12 Sheet, shelter 1 1 12 Shirt, MTP 3 3 12 Smock, combat, MTP 2 2 12	Helmet	1	1	12
Karabiner 1 1 12 Knife, clasp (and lanyard) 1 1 12 Knife, fork and spoon set 1 1 12 Liner, bag, large 1 1 12 Liner, bag, small 2 2 12 Mat, sleeping 1 1 12 Mug, metal 1 1 12 Mug, plastic, green 1 1 12 Pad, hip 1 1 12 Pouch, ammunition 2 2 12 Pouch, bottle, water 1 1 12 Pouch, utility 1 1 12 Pouches, side 2 2 12 Respirator and haversack 1 1 12 Sack, compression 1 1 12 Sheet, shelter 1 1 12 Shirt, MTP 3 3 12 Smock, combat, MTP 2 2 12	Jacket, buffalo	1	1	12
Knife, clasp (and lanyard) 1 1 12 Knife, fork and spoon set 1 1 12 Liner, bag, large 1 1 12 Liner, bag, small 2 2 12 Mat, sleeping 1 1 12 Mug, metal 1 1 12 Mug, plastic, green 1 1 12 Pad, hip 1 1 12 Pouch, ammunition 2 2 12 Pouch, bottle, water 1 1 1 Pouch, utility 1 1 12 Pouches, side 2 2 12 Respirator and haversack 1 1 1 Sack, compression 1 1 12 Sheet, shelter 1 1 12 Shirt, MTP 3 3 12 Smock, combat, MTP 2 2 12	Jacket & trousers, thermal	1	1	12
Knife, fork and spoon set 1 1 12 Liner, bag, large 1 1 12 Liner, bag, small 2 2 12 Mat, sleeping 1 1 12 Mug, metal 1 1 12 Mug, plastic, green 1 1 12 Pad, hip 1 1 12 Pouch, ammunition 2 2 12 Pouch, bottle, water 1 1 12 Pouch, utility 1 1 12 Pouches, side 2 2 12 Respirator and haversack 1 1 12 Sack, compression 1 1 12 Sheet, shelter 1 1 12 Shirt, MTP 3 3 12 Smock, combat, MTP 2 2 12	Karabiner	1	1	12
Liner, bag, large 1 1 12 Liner, bag, small 2 2 12 Mat, sleeping 1 1 12 Mug, metal 1 1 12 Mug, plastic, green 1 1 12 Pad, hip 1 1 12 Pouch, ammunition 2 2 12 Pouch, bottle, water 1 1 12 Pouch, utility 1 1 12 Pouches, side 2 2 12 Respirator and haversack 1 1 12 Sack, compression 1 1 12 Sheet, shelter 1 1 12 Shirt, MTP 3 3 12 Smock, combat, MTP 2 2 12	Knife, clasp (and lanyard)	1	1	12
Liner, bag, small 2 2 12 Mat, sleeping 1 1 12 Mug, metal 1 1 12 Mug, plastic, green 1 1 12 Pad, hip 1 1 12 Pouch, ammunition 2 2 12 Pouch, bottle, water 1 1 12 Pouch, utility 1 1 12 Pouches, side 2 2 12 Respirator and haversack 1 1 12 Sack, compression 1 1 12 Sheet, shelter 1 1 12 Shirt, MTP 3 3 12 Smock, combat, MTP 2 2 12	Knife, fork and spoon set	1	1	12
Mat, sleeping 1 1 12 Mug, metal 1 1 12 Mug, plastic, green 1 1 12 Pad, hip 1 1 12 Pouch, ammunition 2 2 12 Pouch, bottle, water 1 1 12 Pouch, utility 1 1 12 Pouches, side 2 2 12 Respirator and haversack 1 1 12 Sack, compression 1 1 12 Sheet, shelter 1 1 12 Shirt, MTP 3 3 12 Smock, combat, MTP 2 2 12	Liner, bag, large	1	1	12
Mug, metal 1 1 12 Mug, plastic, green 1 1 12 Pad, hip 1 1 12 Pouch, ammunition 2 2 12 Pouch, bottle, water 1 1 12 Pouch, utility 1 1 12 Pouches, side 2 2 12 Respirator and haversack 1 1 12 Sack, compression 1 1 12 Sheet, shelter 1 1 12 Shirt, MTP 3 3 12 Smock, combat, MTP 2 2 12	Liner, bag, small	2	2	12
Mug, plastic, green 1 1 12 Pad, hip 1 1 12 Pouch, ammunition 2 2 12 Pouch, bottle, water 1 1 12 Pouch, utility 1 1 12 Pouches, side 2 2 12 Respirator and haversack 1 1 12 Sack, compression 1 1 12 Sheet, shelter 1 1 12 Shirt, MTP 3 3 12 Smock, combat, MTP 2 2 12	Mat, sleeping	1	1	12
Pad, hip 1 1 12 Pouch, ammunition 2 2 12 Pouch, bottle, water 1 1 12 Pouch, utility 1 1 12 Pouches, side 2 2 12 Respirator and haversack 1 1 12 Sack, compression 1 1 12 Sheet, shelter 1 1 12 Shirt, MTP 3 3 12 Smock, combat, MTP 2 2 12	Mug, metal	1	1	12
Pouch, ammunition 2 2 12 Pouch, bottle, water 1 1 12 Pouch, utility 1 1 12 Pouches, side 2 2 12 Respirator and haversack 1 1 12 Sack, compression 1 1 12 Sheet, shelter 1 1 12 Shirt, MTP 3 3 12 Smock, combat, MTP 2 2 12	Mug, plastic, green	1	1	12
Pouch, bottle, water 1 1 12 Pouch, utility 1 1 12 Pouches, side 2 2 12 Respirator and haversack 1 1 12 Sack, compression 1 1 1 12 Sheet, shelter 1 1 1 12 Shirt, MTP 3 3 12 Smock, combat, MTP 2 2 12	Pad, hip	1	1	12
Pouch, utility 1 1 12 Pouches, side 2 2 12 Respirator and haversack 1 1 12 Sack, compression 1 1 1 12 Sheet, shelter 1 1 12 Shirt, MTP 3 3 12 Smock, combat, MTP 2 2 12	Pouch, ammunition	2	2	12
Pouches, side 2 2 12 Respirator and haversack 1 1 12 Sack, compression 1 1 12 Sheet, shelter 1 1 12 Shirt, MTP 3 3 12 Smock, combat, MTP 2 2 12	Pouch, bottle, water	1	1	12
Respirator and haversack 1 1 12 Sack, compression 1 1 12 Sheet, shelter 1 1 12 Shirt, MTP 3 3 12 Smock, combat, MTP 2 2 12	Pouch, utility	1	1	12
Sack, compression 1 1 12 Sheet, shelter 1 1 12 Shirt, MTP 3 3 12 Smock, combat, MTP 2 2 12	Pouches, side	2	2	12
Sheet, shelter 1 1 12 Shirt, MTP 3 3 12 Smock, combat, MTP 2 2 12	Respirator and haversack	1	1	12
Sheet, shelter 1 1 12 Shirt, MTP 3 3 12 Smock, combat, MTP 2 2 12	Sack, compression	1	1	12
Shirt, MTP 3 3 12 Smock, combat, MTP 2 2 12	-	1	1	12
Smock, combat, MTP 2 2 12		3	3	12
				+
				+

BRd 3(1)

Socks, Gortex	1 pr	1 pr	12
Strap, utility	2	2	12
Tins, mess	1 set	1 set	12
Tool, entrenching	1	1	12
Towel, green	2	2	12
Trousers, Gortex	1	1	12
Trousers, MTP	3	3	12
T-shirt, green/brown	4	4	12
Undershirt, thermal, fleece	2	2	12
Vest, thermal	2	2	12
Whistle	1	1	12
Yoke, main	1	1	12

(4) Items Provided Under Contract – Naval Stores (Special Measure)

(a) Male Ranks

	Bugler	Musician	Notes
Apron, leg, white	3	-	-
Trousers, blue, No. 1 Dress, RM Band (thick stripe)	-	3 prs	-
Tunic, blue, No. 1a Dress	1	1	-
Tunic, blue, yellow braided, No. 1 Dress - Ceremonial Blue Dress (Band Corporal and below) with yellow embroidered collar badge	1	1	-
Tunic, blue, gold braided, No. 1 Dress - Ceremonial Blue Dress (Band Sergeant and above) with gold embroidered collar badge	1	1	-
Tunic, blue, gold braided, No. 1 Dress - Ceremonial Blue Dress (Drum Majors' pattern) with gold embroidered collar badge	1	-	13
Trousers, overalls, blue, officers' pattern (thick stripe)	1 pr	-	13
Frockcoat	1	1	14

(b) Female Ranks

	Bugler	Musician	Notes
Apron, leg, white	3	-	-
Skirt, Lovat - barrack dress	1	1	-
Trousers, Lovat - barrack dress	1	1	-
Trousers, blue, No. 1 Dress (thin stripe)	3 prs	-	-
Trousers, blue, No. 1 Dress (thick stripe)	-	3 prs	-
Tunic, blue, No. 1A Dress	1	1	-
Tunic, blue, yellow braided, No.1 Dress - Ceremonial Blue Dress (Band Corporal and below) with yellow embroidered collar badge	1	1	-
Tunic, blue, gold braided, No. 1 Dress - Ceremonial Blue Dress (Band Sergeant and above) with gold embroidered collar badge	1	1	-
Tunic, blue, gold braided, No. 1 Dress - Ceremonials Blue Dress (Drum Majors' pattern) with gold embroidered collar badge	1	-	13
Trousers, overalls, blue, officers' pattern (thick stripe)	1 pr	-	13
Frockcoat	1	1	14

b. Tropical Clothing Issued from Naval Stores - initial issue during final year of training - scale to be maintained (Male & Female Ranks)

(1) Items Issued from Naval Stores

	Bugler	Musician	Notes
Badge, collar, anodised (for use in white tunic)	1 pr	1 pr	-
Brassard, white (for rank badges and/or "Royal Band" shoulder flash)	1	1	15
Buckle, anodised (for use in white tunic - cloth belt)	2	2	-
Buttons, anodised (5 x large & 4 x small) and 9 x split rings (for use in white tunic)	1 set	1 set	-
Cummerbund, red	1	1	-
Hooks, waist, brass (for use in white tunic - sides)	2	2	-
Letters 'RM', anodised (for use in white tunic and red sea rig)	2 prs	2 prs	-
Shirt, white, short sleeve	2	2	-

BRd 3(1)

Shoes, white, tropical	1 pr	1 pr	-
Shoulder flash, 'Royal Band', gold on navy (for brassard)	1	1	8
Shoulder straps, white (for letters: "RM", anodised)	1 pr	1 pr	15
Socks, white	2	2	-
Trousers, white, No. 1AW Dress - Tropical Ceremonial Dress, officers' pattern (provided under contract)	2	2	14
Trousers, white, No. 1AW Dress - Tropical Ceremonial Dress, other ranks	2	2	-
Tunic, white, No. 1AW Dress - Tropical Ceremonial Dress, officers' pattern (provided under contract)	2	2	14
Tunic, white, No. 1AW Dress - Tropical Ceremonial Dress, other ranks	2	2	-

(2) Additional Items Issued to Buglers and Musicians when Serving Afloat

	Bugler	Musician	Notes
Shorts, stone	2 prs	2 prs	-
Stockings, stone	2 prs	2 prs	-
Trousers, stone	2 prs	2 prs	-

c. Additional Items to be Provided by the Individual (Male & Female Ranks)

	Bugler	Musician	Notes
Brush, clothes	1	1	-
Brush, shoe cleaning	1	1	-
Brush, shoe polishing	1	1	-
Nightwear	2	2	-
Sewing kit	1	1	-
Scissors	1 pr	1 pr	-
Towels, hand	2	2	-

d. Additional Items Issued from Naval Stores for RM Bands Portsmouth and CTCRM Ranks (Male & Female Ranks)

	Bugler	Musician	Notes
Cap, plastic (male or female pattern)	-	1	16

e. Additional Items issued on Promotion

(1) Band Sergeant and Sergeant Bugler

(a) Items Issued from Naval Stores

i. Male Ranks

	Bugler	Musician	Notes
Badge, collar, bronze (for use in Lovat suit)	1 pr	1 pr	17
Bow tie	1	1	-
Letters: "RM", bronze (for use in Lovat suit)	1 pr	1 pr	17
Sash, worsted, scarlet	1	1	-
Shirt, white (Marcella style)	1	1	-
Suit, No. 1B Dress - Lovat Dress (tunic and trousers)	1	1	17
Tie, worsted, braid, drab (for use in Lovat suit)	1	1	17

ii. Female Ranks

	Bugler	Musician	Notes
Badge, collar, bronze (for use in Lovat suit)	1 pr	1 pr	17
Bow tie	1	1	-
Cummerbund, black	1	1	-
Letters: "RM", bronze (for use in Lovat suit)	1 pr	1 pr	17
Sash, worsted, scarlet	1	1	-
Shirt, white (Marcella style – female officers' pattern)	1	1	-
Suit, No. 1B Dress - Lovat Dress (tunic and trousers)	1	1	17
Tie, worsted, braid, drab (for use in Lovat suit)	1	1	17

(b) Items Provided Under Contract

iii. Male Ranks

	Bugler	Musician	Notes
Sergeant Mess Dress (jacket & waistcoat)	1	1	-
Sergeant Mess Dress (trousers)	1	1	-

iv. Female Ranks

	Bugler	Musician	Notes
Sergeant Mess Dress (jacket)	1	1	-
Sergeant Mess Dress (skirt)	1	1	-
Suit, Lovat (tunic and trousers)	1	1	17

(2) Warrant Officer Class 2 (Male & Female Ranks)

(a) Items Issued from Naval Stores

	Bugler	Musician	Note
Badge, beret, bronze, split (combat dress)	1	1	-
Badge, cap and beret, anodised, split	2	2	-
Gloves, brown, cape	1 pr	1 pr	-

(3) Warrant Officer Class 1 (Male & Female Ranks)

(a) Items Issued from Naval Stores

	Bugler	Musician	Note
Badge, beret, anodised and silver, officers' pattern	1	1	-
Badge, cap, anodised and silver, officers' pattern	1	1	-
Badge, collar, anodised and silver, officers' pattern	3 prs	3 prs	-
Lanyard, officers' pattern, blue	1	1	-
Shoes, leather with toe caps, black, officers' pattern	1 pr	1 pr	-
Tie, braided, light khaki (for use in Lovat suit)	1	1	17

(b) Items Provided by Means of a Cash Grant

	Bugler	Musician	Note
Boots, officers' pattern	1 pr	1 pr	-
Cap, plastic, officers' pattern	1	1	-
Tunic, No. 1A Dress - Regimental Blue Dress (officers' pattern material with stand-up collar)	1	1	-

f. Personal Loan Items issued from Supply Officer Music (Male & Female Ranks)

	Bugler	Musician	Notes
Ball ornament, helmet (WO1s wear officers' pattern)	1	1	18
Belt, dress, Drum Major's pattern	1	-	13
Belt, sword, band ceremonial (white or gold straps)	1	1	19
Belt, Sam Browne, leather (issued on WO1 course)	1	1	14
Belt, sword, leather, brown	1	1	-
Belt, waist, white, plastic (including plastic runners and backing piece)	1	1	-
Carriage, drum, white, plastic	1	1	20
Cane, parade	1	-	21

Chain (stay), chin, helmet	1	1	18
Cord, bugle	1	-	-
Cross strap, white, plastic (for use with pouch)	-	1	22
Drum, case (for drum)	1	-	-
Front, plate, helmet (WO1s wear officers' pattern)	1	1	18
Gloves, white, pimpled	3 prs	-	-
Gauntlets, Drum Major's pattern	1	-	13
Gauntlets, bass drummer's pattern	-	1	23
Helmet, white, Wolseley pattern	1	1	-
Locket Union & side brasses, gold plated	1	1	18
Instrument(s), musical (according to category)	1 set	1 set	-
Pouch, device, metal (for use with cross strap)	-	1	22
Pouch, music, plastic	-	1	22
Protector, drum, cushioned (red)	1	-	-
Staff, Drum Major's	1	-	13
Sword and scabbard, ceremonial (white or gold sword knot)	1	1	19
Sword and scabbard, leather, brown (when required)	1	1	19

g. Additional Items Supplied from Naval Stores (Special Measure) Local Purchase (Male & Female Ranks)

	Bugler	Musician	Note
Apron, bass, blue (for use in No, 1/1A Dress)	-	1	24
Apron, bass, white (for use in No. 1AW Dress - Tropical Ceremonial Dress)	-	2	24
Cover, suit, protective	1	1	-
Sash, waist, crimson (officers' pattern)	1	1	14
Wellington boots (officers' pattern)	1 pr	-	13

h. Additional Items Supplied from Naval Stores as Required (Female Ranks)

	Bugler	Musician	Note
Cardigan, maternity	1 set	1 set	25
Dress, maternity	1 set	1 set	25
Shirt, maternity	1 set	1 set	25
Trousers, Lovat	1 pr	1 pr	26
Trousers, blue, No. 1 Dress	1 pr	1 pr	26

Notes:

- Issued from the Accommodation Office.
- 2. Only issued to Bugle Majors on appointment.
- 3. Not Bugle Majors.
- 4. Buglers issued additional 3 x pairs annually from SO(M) for use in Band Ceremonials.
- 5. Greatcoat issued during the final year of M3/B3 training.
- 6. Gratuitous issue to all RMBS personnel.
- 7. Only issued when M3/B3 qualified.
- 8. Only issued to RM Band Portsmouth ranks.
- 9. Only issued to RM Band Portsmouth Bandmaster, Drum Major & Bugle Major.



- 10. Females to be issued with either one pair of Gibson Shoes or male equivalent RN style shoes (individual's preference).
- 11. Male Buglers requiring No. 1 trousers 'outside stock ranges' are entitled to trousers provided under contract iaw Para 2.a.4.<u>sub para (a)</u>. above. Female Buglers are not entitled to No. 1 trousers from Naval Stores (Special Measure) if already issued under contract.
- 12. Issued to New Entries on arrival at CTCRM.
- 13. Only issued on successful completion of the Drum Major course.
- 14. Only issued to WO1s.
- 15. For wear in Red Sea Rig and Full Whites (provided under contract).
- 16. Only issued to Musicians on joining Portsmouth or CTCRM Band. For wear with appropriate band 'royal cypher(s)'.
- 17. Only issued to WOs, SNCOs or other RMBS ranks law BRd 3(1), Part 6, Chapter 40, Section 2, <u>Para 4011</u>.
- 18. Trainees to be issued gold plated locket union, helmet plate, ball ornament and chin stay during Term 2.

- 19. Only issued to Bandmasters, Drum Majors and Bugle Majors.
- 20. Only issued to Buglers and percussionists.
- 21. Only issued to Drum Majors on successful completion of the Drum Major course and Bugle Majors on appointment.
- 22. Not issued to tuba players.
- 23. Only issued to bass drummers.
- 24. Only issued to tuba and euphonium players.



- 25. Clothing combinations to be issued in accordance with BRd 3(1), Part 6, Chapter 38, Section 1, Para 3814.
- 26. Previously issued Lovat and No 1 trousers are to be altered to fit. Replacement trousers to be issued on return to work following pregnancy.
- 27. Females to receive 1 pr of 'male' lovat barrack dress trousers for use during IMT.
- 28. Temporary loan.
- 29. Item provided by Naval Stores and issued to New Entries during Initial Military Training.
- 30. Trainees to be issued Personal Protective Equipment (PPE) safety boots during Term 2. Coveralls and gloves to be held in each RMBS Unit as pool items. PPE is for use during band loading/unloading parties.

3. Scale 3 - Home Retention Scale of Kit for Male RM RFR Personnel

The Home Retention Scale of Kit listed below is to be retained on discharge from active service by RM WOs, NCOs with a Reserve liability.

Item	Scale
Respirator and haversack	1
Badges G&L/L&C, bronze (as appropriate)	1 of each
Badges, rank, slides, on green	2 sets
Bag travelling	1
Belt, waist, Corps pattern	1
Belt, waist, green	1
Beret. green	1
Boots, combat, assault	1 pr
C95 Shirt	2
C95 Trousers	2
C95 Field Jacket	1
C95 Rank Slides	(as appropriate)
Disc, identity	2
Jersey, H/W olive	1
Kit, record, book	1
Kit bag, universal	1
Knife, fork and spoon	1 set
Mug, green	1
Shoes, fitness training	1 pr
Towel, hand, green	1

4. Scale 4 - Home Retention Scale of Kit for Female RM RFR Personnel

The Home Retention Scale of Kit listed below is to be retained on discharge from active service by female RM WOs, NCOs Musicians and Buglers with a Reserve liability.

Item	Scale
Beret, blue	1
Badges, G&L/L&C, bronze (as appropriate)	1 of each
Badges, rank slides, black on green	2 prs
Belt, waist, Corps, pattern	1
Belt, waist, green	1
Boots, combat, assault	1 pr
Boots, combat, assault, insoles	2
Defenders, ear	1 pr
Disc, identity, stainless steel c/w chain and connectors	2
Jersey, wool, heavy	1
Kit record book	1
Kitbag, universal	1
Knife, fork and spoon	1 set
Mug, green	1
Shoes, fitness, training	1 pr
Skirt, lovat, barrack dress	1
Socks, GS, olive drab	2 prs
Towel, hand, green	1

5. Scale 5 - Royal Marines/RM Band - Scale of Uniform to be Taken to Military Corrective Training Centre

a. Items Available from Service Sources

	Scale	Notes
Badge, beret, anodised	1	
Badge, beret, bronze	1	
Badge, bronze letter, 'RM'	2	
Badge, collar, bronze	2	
Bag, kit, seaman's	1	
Beret green or blue	1	
Belt, Corps, pattern	1	
Belt, waist, white and locket union	1	
Boots, combat, assault	1 pr	
Boots, ankle, Army pattern	1 pr	
Cap, plastic, RM	1	
Combat, 95	1 set	See Note
Jersey, wool, heavy	2	
Respirator, complete with haversack and canister	1	
Shirt, short sleeve, stone	2	
Shirt, long sleeve, stone	2	
Shoes, black, leather, DMS	1 pr	
Shoes, PT	1 pr	
Socks, GS	4 prs	
Suit, lovat (tunic and trousers)	1	
Tie, worsted, braid, drab	1	
Towel, hand, green	2	
Trousers, lovat, barrack dress	1 pr	

b. Items to be Provided by the Individual

	Scale	Notes
Brush, clothes	1	
Brush, hair	1	
Brush, shoe, cleaning	1	
Brush, shoe, polishing	1	
Cloth, face	1	
Comb	1	
Dusters	2	
Razors (disposable) (male personnel)	1 pkt	
Shampoo (unopened)	1	
Shoe polish (unopened)	1	
Soap	3 bars	
Toothpaste	1	
Toothbrush	1	
Twisters/elastics	4	
Underwear	5	
Washing powder (unopened)	1	

c. Female Personnel

	Scale	Notes
Bun, nets and grips (long hair)	-	
Sanitary Towels	-	
Tights	-	



Note. CS95 – comprising of:	
CS95 jacket	Qty 2
CS95 shirt	Qty 3
CS95 trousers	Qty 3
Shirt, field, CW (Norwegian)	Qty 2
Shirt, 'T' olive	Qty 2
Glove, contact	Qty 1 pr
Glove, CS95	Qty 1 pr
CS95 gaiters	Qty 1 pr
Gortex outer jacket	Qty 1
Gortex outer trousers	Qty 1
Fleece	Qty 1

6. Scale 6 - Naval Careers Service Male RM/RM Band Service RFR Careers Adviser (CA)

a. Items Provided by Contract

	Scale	Replacement Rates	Notes
Badge, breast, Naval Careers Service	2	As required	1
Trousers, blue, No 1 Dress RM (including Buglers)	1	Nil	4
Trousers, blue, No 1 Dress RM Band (Band Ranks)	1	Nil	4
Tunic, blue, No 1 Dress RM	1	Nil	4

b. Items Issued from Service Sources

	Scale	Replacement Rates	Notes
Badge, Anodised (for cap and beret)	2	As required	
Badge, Anodised, collar (for blue tunic)	2	As required	
Anodised, letters 'RM'	2	As required	
Bronze, letters 'RM', collar (for lovat tunic)	2	As required	
Bronze, letters 'RM'	4	As required	
Belt, waist, Corps pattern	1	As required	
Beret, green (except RM Band Service)	1	As required	
Cap, plastic, officers	1	As required	6
Cap, plastic, RM	1	As required	7
Flashes, shoulder (for jersey, wool, heavy, olive)	2	As required	
Gloves, brown, cape	1 pr	As required	8
Gloves, cotton, white	1 pr	As required	9
Jacket, Wet Weather, RM, Olive Green	1	As required	10
Jersey, wool, heavy, olive		As required	
Lanyard, blue, officers' pattern	1	As required	6
Shirt, mans, stone, long sleeve	4	As required	
Shirt, mans, stone, short sleeve	4	As required	
Shoes, black leather, DMS	1 pr	As required	7
Shoes, black leather, with toe caps, officers' pattern	1 pr	As required	6
Socks, combat GS, olive drab	2 prs	As required	
Socks, black, officers		As required	
Suit, lovat (tunic, trousers and belt with bronze buckle) inc ex RM Band	1	Every 5 years	4
Tie, worsted, braid, drab	2	As required	7
Tie, khaki, light braided	2	As required	6
Trousers, lovat (barrack dress)	2	1 every year	4

Notes:

- 1. These items are to be issued on initial entry into the Naval Careers Service in addition to the Home Retention Scale of kit retained on discharge from active service in accordance with Scale 4.
- 2. Consistent with <u>Para 4009</u>, a CA2 is entitled on advancement to CA1 to a gratuitous initial issue, if not previously received, of 2 ties, khaki, light braided together with the additional W01 items laid down in Para 1 d <u>sub para</u> (2) of Scale 1 in Annex 40C, and WO1 badges in accordance with the scales laid down in <u>Section 1</u> of Annex 40D.
- 3. The Naval Careers Service breast badges, (one with pin fastener and one with magnetic fastener), to be provided by Captain Naval Recruiting contract.
- 4. These items may be exchanged for new items, if necessary, at the intervals specified or earlier if there is sufficient evidence that respectable wear or damage is due to Service reasons beyond the owner's control.



- 5. A CA3 is entitled on advancement to CA2 to a gratuitous initial issue, if not previously received, of Colour Sergeant badges in accordance with the scales laid down in <u>Section 1</u> of Annex 40D.
- 6. Issued only to CA1s and those CA2s and CA3s wearing the rank of W01.
- 7. Not issued to CA1s and those CA2s and CA3s wearing the rank of W01.
- 8. Issued only to CA1s and those CA2s and CA3s wearing the rank of W01 or W02.
- 9. Issued only to CA2s and CA3s wearing the rank of Colour Sergeant or Sergeant.
- 10. Issued as a gratuitous issue to all RMs and RM Band members, personnel serving within NCHQ, Staff College (Course Instructors and Students), HQ Staff as directed by Unit Commanding Officers, RM Careers Service personnel and Drill Instructors who wear Lovats within the working environment.

7. Scale 7 - Naval Careers Service Female RM Band Service RFR Careers Adviser (CA)

a. Items Provided by Contract

	Scale	Replacement Dates	Notes
Badge, breast, Naval Careers Service	2	As required	3
Cap, plastic, female musicians	2	As required	3
Shirt, stone, long sleeve	4	As required	
Skirt, lovat (barrack dress)	1	Every 2 years	4
Trousers, lovat (barrack dress)	1	Every 2 years	4
Trousers, blue, No 1 Dress RM (Buglers)	1	Nil	4
Trousers, blue, No 1 Dress RM Band (Musicians)	1	Nil	4
Tunic, blue, No 1 Dress RM	1	Nil	4

b. Items Issued from Service Sources

	Scale	Replacement Dates	Notes
Badge, Anodised (for cap)	2	As required	
Badge, Anodised, collar (for blue tunic)	2	As required	
Anodised, letters 'RM'	2	As required	
Bronze, letters 'RM' collar (for lovat tunic)	2	As required	
Bronze, letters 'RM'	4	As required	
Belt, waist, Corps pattern	1	As required	
Flashes, shoulder (for jersey, wool, heavy, olive)	2	As required	
Jacket, Lovat, foul weather	1	As required	9
Jersey, wool, heavy, olive	1	As required	
Lanyard, blue, officers' pattern	1	As required	6
Shirt, stone, short sleeve	4	As required	
Shoes, black leather, DMS	1 pr	As required	7
Shoes, black leather, non-slip soles, officers' pattern	1 pr	As required	6 and 8
Slides, shoulder, white on lovat rank badge	1 pr	As required	
Socks, combat GS, olive drab		As required	
Socks, thin, black 2 prs As requir		As required	
Tie, khaki, light braided	2	As required	7
Tie, worsted, braid, drab	2	As required	8

Notes:

- 1. These items are to be issued on initial entry into the Naval Careers Service in addition to the Home Retention Scale of kit retained on discharge from active service in accordance with <u>Para 4</u> Scale 5.
- 2. Consistent with <u>Para 4009</u>, a CA2 is entitled on advancement to CA1 to a gratuitous initial issue, if not previously received, of 2 ties, khaki, light braided together with the additional W01 items laid down in Para 1 d <u>sub para</u> (2) of Scale 1 in Annex 40C, and W01 badges in accordance with the scales laid down in <u>Section 1</u> of Annex 40D.
- 3. The Naval Careers Service breast badges, (one with pin fastener and one with magnetic fastener), to be provided by Captain Naval Recruiting contract.



- 4. These items may be exchanged for new items, if necessary, at the intervals specified or earlier if there is sufficient evidence that respectable wear or damage is due to Service reasons beyond the owner's control.
- 5. A CA3 is entitled on advancement to CA2 to a gratuitous initial issue, if not previously received, of Colour Sergeant badges in accordance with the scales laid down in <u>Section 1</u> of Annex 40D.
- 6. Issued only to CA1s and those CA2s and CA3s wearing the rank of W01.
- Not issued to CA1s and those CA2s and CA3s wearing the rank of W01.
- 8. As issued to females in the Royal Navy.
- 9. Issued as a gratuitous issue to all RM Band members, personnel serving within NCHQ, Staff College (Course Instructors and Students), HQ Staff as directed by Unit Commanding Officers, RM Careers Service personnel and Drill Instructors who wear Lovats within the working environment.

8. Scale 8 - RM Ranks Uniform to be Returned on Early Discharge

- a. Ranks discharged within the first six months of service are to return all clothing issued in accordance with Chapter 40 Annex 40C Scales 1, 2 and 3.
- b. Ranks discharged after six months but with less than four years' service are to return all items in <u>sub para d</u>.
- c. Ranks discharged with more than 4 years' service are to return all items on personal Loan and their Respirator.

d. Items

	Scale	Notes	
Respirator and haversack	1		
Bag, travelling	1		
Beret, green/blue	1		
Cap, plastic, RM	1		
Tunic, white	2	See Note	
Trousers, white, PV	2	See Note	
Jersey H/W, olive	1		
Lovat Uniform	1		
Trousers, blue, No 1 Dress	1		
Tunic, blue, No 1 Dress	1		
Trousers, lovat	1		
Pillow slip	2		
Sheets ratings	3		
Shoes, black leather, DMS	1		
Boots Army Pattern	1		
All items held on Personal Loan as detailed in Kit Record Book.			



Note. Band Ranks only.

ANNEX 40D

RM BADGES AND INSIGNIA

SECTION 1 - GRATUITOUS ISSUE OF BADGES AND INSIGNIA

1. On Entry (All Ranks)

ltem	NSN	Scale		
item	NON	General Service	Band Service	
Cap/beret badge	8455-99-416-5493	2 anodised (for cap and beret)	4 anodised (for caps and beret)	
	8455-99-416-5492	2 bronze (for beret with combat dress)	2 bronze (for beret with combat dress)	
Collar badge (globe & laurel	8455-99-416-5503	2 anodised (for blue tunic)	6 anodised (for blue and white tunics and greatcoat)	
wreath)	8455-99-416-5499	2 bronze (for lovat tunic)	2 bronze (for lovat tunic). See Para 4011. <u>sub para i</u>	
	8455-99-416-5502	N/A	2 yellow on red embroidered (for ceremonial tunic)	
Letters RM	8455-99-416-5508	2 anodised (for blue, white and stone tunics, stone shirts and greatcoat	6 anodised (for blue and white tunics and greatcoat)	
	8455-99-416-5506	4 bronze (for lovat tunic and stone shirts)	4 bronze (for lovat tunic and stone shirts). See Para 4011. <u>sub para i</u>	
Buttons	8455-99-137-4687	Large (23mm) anodized		
(issued with uniforms/	8455-99-137-4688	Small (17mm) anodized (for p	ocket/cuff)	
headdress)	8455-99-977-2540	Large (23mm) bronze		
	8455-99-977-2541	Small (17mm) bronze (for pocket/cuff)		
	8455-99-869-1192	Gilding metal with silver plated crown & lion (for officer/WO1 cap)		
	8455-99-869-2206	Small anodized (for other ranks cap)		

2. On Promotion

a. Lance Corporal, Corporal, Sergeant

ltem	NSN	Scale	
item	NON	General Service	Band Service
Rank badge (sets of 1, 2 or 3 chevrons as	8455-99-978-6085	1 set gold on red (for blue tunic)	4 sets gold on red (for ceremonial and blue tunics, greatcoat and Red Sea Rig)
appropriate)	8455-99-416-5564	1 set gold on green (for lovat tunic)	1 set gold on green (for lovat tunic). See Para 4011.sub
	8455-99-974-0092	N/A	1 set gold on blue (for white tunic)
	8455-99-416-5566	3 sets white on khaki drill (for stone shirts)	5 sets white on khaki drill (for stone shirts)
	8455-99-135-9864	2 sets black on olive (for JWH)	2 sets black on olive (for JWH)
	8455-99-132-9927	2 black on olive rank slides (for combat dress)	2 black on olive rank slides (for combat dress and raincoat)
Collar badge (globe & laurel wreath)	8455-99-416-5501	N/A	2 sets gold on red embroidered (for ceremonial tunic - SNCOs and WO2s only)

b. Colour Sergeant

Item	NSN	Scale	
item	NON	General Service	Band Service
Globe, crossed flags, anchor and laurel wreath arm badge	8455-99-416-5545	1 set gold on blue (for blue tunic)	5 sets gold on red (for ceremonial, blue and white tunics, greatcoat and Red Sea Rig)
Crown for addition to chevrons	8455-99-416-5526	1 set gold on green (for lovat tunic)	1 set gold on green (for lovat tunic). See Para 4011. <u>sub</u> para i
	8455-99-136-6108	3 sets white on khaki drill (for stone shirts)	5 sets white on khaki drill (for stone shirts)
	8455-99-135-9862	2 sets black on olive (for JWH)	2 sets black on olive (for JWH)
CSgt rank slides	8455-99-132-9927	2 black on olive rank slides (for combat dress)	2 black on olive rank slides (for combat dress and raincoat)

c. Additional Issues to Cook Ranks (Colour Sergeant and below)

Item	NSN	Scale
Rank badge	8455-99-974-0411	6 sets chrome – issued to ranks for wear on jackets food handlers

d. Warrant Officer Class 2

Item	NSN	Scale		
item	NON	General Service	Band Service	
	8455-99-416-5520	1 gold on blue (for blue tunic)	1 gold on blue (for blue tunic) - non appointed RMBS WO2s	
	8455-99-416-5521	1 gold on green (for lovat tunic)	1 gold on green (for lovat tunic) - non-appointed RMBS WO2s. See Para 4011.sub para i	
Rank badge (crown & laurel	8455-99-132-3364	2 black on olive (for JWH)	2 black on olive (for JWH) - non appointed RMBS WO2s	
wreath)	8455-99-416-5522	1 anodised (for shirt-sleeve order)	1 anodised (for shirt-sleeve order)	
	8455-99-973-8940	1 black - japanned finish (for combat dress)	1 black - japanned finish (for combat dress)	
	8455-99-132-9927	2 black on olive rank slides (for combat dress)	2 black on olive rank slides (for combat dress and raincoat)	
Rank badge -	8455-99-416-5547	N/A	4 gold on blue (for ceremonial, blue and white tunics and greatcoat)	
WO2 Bdmr (crown & laurel wreath with	Local purchase	N/A	1 gold on green (for lovat tunic). See Para 4011.sub	
lyre)	Local purchase	N/A	2 black on olive (for JWH)	
	Local purchase	N/A	2 black on olive rank slides (for combat dress and raincoat)	
Wrist strap	8455-99-974-0617	1 wrist strap, leather, brown	1 wrist strap, leather, brown	
	8455-99-139-0960	1 wrist strap, leather, white	1 wrist strap, leather, white	
Cap badge - split (crown)	8455-99-416-4223	2 anodised (for cap and beret)	2 anodised (for cap and beret)	
Cap badge - split (globe & laurel wreath)	8455-99-416-5503	2 anodised (for cap and beret)	2 anodised (for cap and beret)	
Cap badge - split (crown)	8455-99-416-5490	1 bronze (for beret with combat dress)	1 bronze (for beret with combat dress)	
Cap badge - split (globe & laurel wreath)	8455-99-416-5500	1 bronze (for beret with combat dress)	1 bronze (for beret with combat dress)	

e. Warrant Officer Class 1

Item	NSN	Scale		
item	NON	General Service	Band Service	
Rank badge (Royal Arms)	8455-99-977-9918	1 gold on blue (for blue tunic)	5 gold on blue (for ceremonial, blue and white tunics, frockcoat and greatcoat)	
	8455-99-138-2361	1 gold on green (for lovat tunic)	1 gold on green (for lovat tunic). See Para 4011. <u>sub</u> <u>para i</u>	
	8455-99-496-1903	2 scarlet boarder on khaki (for JWH)	2 scarlet boarder on khaki (for JWH)	
	8455-99-416-5518	1 anodised (for shirt-sleeve order)	1 anodised (for shirt-sleeve order)	
	8455-99-973-9220	1 black - japanned finish (for combat dress)	1 black - japanned finish (for combat dress)	
	8455-99-132-9927	2 black on olive rank slides (for combat dress)	2 black on olive rank slides (for combat dress and raincoat)	
Wrist strap	8455-99-974-0618	1 wrist strap, leather, brown	1 wrist strap, leather, brown	
	8455-99-139-0960	1 wrist strap, leather, white	1 wrist strap, leather, white	
Collar badges (globe & laurel	8455-99-869-1569	2 anodised and silver (for blue tunic)	6 anodised and silver (for blue and white tunics and greatcoat)	
wreath - officer pattern)	Local purchase	N/A	4 silver and gold embroidered (for ceremonial tunic and frockcoat)	
Cap badge - split (crown)	8455-99-416-4223	2 anodised (for cap and beret)	2 anodised (for cap and beret)	
Cap badge - split (globe & laurel wreath - officer pattern)	8455-99-416-4222	2 anodised and silver (for cap and beret)	2 anodised and silver (for cap and beret)	
Cap badge - split (crown)	8455-99-416-5490	1 bronze (for beret with combat dress)	1 bronze (for beret with combat dress)	
Cap badge - split (globe & laurel wreath)	8455-99-416-5500	1 bronze (for beret with combat dress)	1 bronze (for beret with combat dress)	

3. On Award of Good Conduct Badge - Marines, Musicians and Buglers

Item	NSN	Scale
Good Conduct Badges (sets of 1, 2 or 3 inverted chevrons as appropriate)	8455-99-978-6085	1 set gold on red (for blue tunic)

4. On Appointment - Drum Majors, Bugle Majors and Provost Sergeants

Item	NSN	Scale		
item		General Service	Band Service	
Drum Major (set of 4 inverted chevrons	8455-99-978-6088	N/A	3 sets inverted chevrons gold on red (for ceremonial and blue tunics and greatcoat)	
surmounted by a drum)	8455-99-416-5619	N/A	4 drums gold on blue (for ceremonial, blue and white tunics and greatcoat)	
	Local purchase	N/A	1 sets inverted chevrons gold on green (for lovat tunic). See Para 4011.sub para i	
	Local purchase	N/A	1 drums gold on green (for lovat tunic). See Para 4011. sub para i	
	8455-99-974-0092	N/A	1 set inverted chevrons gold on blue (for white tunic)	
	Local purchase	N/A	2 black on olive (for JWH)	
	Local purchase	N/A	1 chrome (for shirt-sleeve order)	
	Local purchase	N/A	2 black on olive appointment slides (for raincoat)	
of 4 inverted chevrons	8455-99-978-6088	N/A	3 sets chevrons gold on red (for ceremonial and blue tunics and greatcoat)	
surmounted by a bugle)	8455-99-416-5539	N/A	4 bugles gold on blue (for ceremonial, blue and white tunics and greatcoat)	
	Local purchase	N/A	1 set chevrons gold on green (for lovat tunic). See Para 4011. sub para i	
	Local purchase	N/A	1 bugle gold on green (for lovat tunic). See Para 4011. sub para <u>i</u>	
	8455-99-974-0092	N/A	1 set chevrons gold on blue (for white tunic)	
	Local purchase	N/A	2 black on olive (for JWH)	
	Local purchase	N/A	1 chrome (for shirt-sleeve order)	
	Local purchase	N/A	2 black on olive appointment slides (for raincoat)	

Provost Sergeant (3 x inverted chevrons)	8455-99-978-6085	1 set chevrons gold on red (for blue tunic)	N/A
	8455-99-974-0411	1 chrome (for shirt-sleeve order)	N/A
Cap badge	8455-99-416-4223	2 anodised (crown)	2 anodised (crown)
(divided pattern)	8455-99-416-5503	2 anodised (globe & laurel)	2 anodised (globe & laurel)
	8455-99-416-5490	1 bronze (crown)	1 bronze (crown)
	8455-99-416-5500	1 bronze (globe & laurel)	1 bronze (globe & laurel)
Wrist strap	8455-99-974-0617	1 wrist strap, leather, brown	1 wrist strap, leather, brown
	8455-99-139-0960	1 wrist strap, leather, white	1 wrist strap, leather, white

5. On Qualifying for Branch, Specialist Qualification, Skill or Special Badges

Item	NSN	Scale		
		General Service	Band Service	
'ROYAL	8455-99-135-3357	4 red on blue (for JWH)	N/A	
MARINES COMMANDO' shoulder flash	8455-99-869-5495	8 black on olive (for combat dress)	N/A	
3 Commando Brigade Dagger	8455-99-498-8640	4 black on olive (for combat dress)	N/A	
Amphibious Assault	8455-99-000-5209	4 black on olive (for combat dress)	N/A	
Special Boat Service	8455-99-732-2583	1 gold on green (for lovat tunic)	N/A	
'ROYAL	8455-99-132-6493	N/A	4 red on blue (for JWH)	
MARINES BAND SERVICE' shoulder flash	8455-99-462-0892	N/A	5 black on olive (for combat dress)	
King's Badge	8455-99-416-5623	1 gold on blue (for blue tunic)	N/A	
	8455-99-416-5624	1 gold on green (for lovat tunic)	N/A	
	8455-99-869-5643	5 black on green (for JWH and combat dress)	N/A	
	8455-99-869-5645	3 khaki drill (for stone shirts)	N/A	
Prince's Badge	8455-99-139-9486	N/A	4 silver on blue (for ceremonial, blue and white tunics and Red Sea Rig)	
	Local purchase	N/A	1 silver on green (for lovat tunic). See Para 4011. <u>sub</u> <u>para i</u>	
	8455-99-869-5642	N/A	7 black on olive (for JWH and combat dress)	
	8455-99-869- 5644	N/A	5 khaki drill (for stone shirts)	

Effective October 2017

Musician badge (lyre)	8455-99-135-4245	N/A	1 gold on blue (for blue tunic)
Bugler badge (drum)	8455-99-416-5619	N/A	4 gold on blue (for ceremonial, blue and white tunics and greatcoat)
Assault Engineer	8455-99-236-5807	1 gold on blue (for blue tunic)	N/A
Clerk	8455-99-236-5816	1 gold on blue (for blue tunic)	N/A
Combat Intelligence	8455-99-968-4742	1 gold on blue (for blue tunic)	N/A
Communications Technician	8455-99-732-6770	1 gold on blue (for blue tunic)	N/A
Drill Leader	8455-99-236-5811	1 gold on blue (for blue tunic)	N/A
Driver	8455-99-236-5809	1 gold on blue (for blue tunic)	N/A
Heavy Weapons	8455-99-236-5814	1 gold on blue (for blue tunic)	N/A
Landing Craft	8455-99-236-5818	1 gold on blue (for blue tunic)	N/A
Royal Marine Police	8455-99-236-5820	1 gold on blue (for blue tunic)	N/A
Mountain Leader	8455-99-236-5817	1 gold on blue (for blue tunic)	N/A
Physical Training	8455-99-236-5808	1 gold on blue (for blue tunic)	N/A
Instructor	8455-99-416-5587	2 scarlet on white (for PT2 vest, sweater)	N/A
	8455-99-416-5585	2 scarlet on white (for PT1 vest, sweater)	N/A
Commandant	Local purchase	1 gold on blue (for blue tunic)	N/A
General's Shooting Badge	Local purchase	1 yellow thread on green (for lovat tunic)	N/A
Parachutist	8455-99-416-5486	1 gold on blue (for blue tunic)	N/A
badge	8455-99-416-5629	1 gold on green (for lovat tunic)	N/A
	8455-99-416-5632	3 light blue on khaki drill (for stone shirts)	N/A
	8455-99-486-6189	2 light blue on olive (for JWH)	N/A
Pilot and Observer badges	8455-99-135-5781	2 gold/silver on blue (for blue and lovat tunics)	N/A
	8455-99-135-5780	3 light blue/gold on blue (for stone shirts)	N/A
Army Parachute Jump Instructor (APJI) badge	8455-99-973-9148	2 gold on blue (for blue and lovat tunics)	N/A

6. Additional Issues to Ranks Provided with Tropical Clothing

Item	NSN	Scale
Rank badges (Lance Corporal, Corporal, Sergeant and Colour Sergeant - sets of 1, 2 or 3 chevrons as appropriate)	8455-99-416-5569	2 sets khaki on khaki drill (for stone jackets)
Crown (CSgt) for addition to chevrons	8455-99-416-5530	2 khaki on khaki drill (for stone jackets)
Rank badge (WO2)	2 khaki on khaki drill (for stone jackets)	2 khaki on khaki drill (for stone jackets)
Rank badge (WO1)	2 khaki on khaki drill (for stone jackets)	2 khaki on khaki drill (for stone jackets)
King's Badge	2 khaki on khaki drill (for stone jackets)	2 khaki on khaki drill (for stone jackets)
Parachutist and APJI badges	2 light blue on khaki drill	2 light blue on khaki drill
Pilot, Observer and Air Gunner badges	2 light blue/gold on blue	2 light blue/gold on blue
Good Conduct badge (sets of 1, 2 or 3 chevrons as appropriate)	2 white on khaki drill	2 white on khaki drill

7. Ceremonial Items

Item	NSN	Scale
Locket union (General Service)	8315-99-812-6427	Buckle (90mm x 64mm) crown surmounted by lion in centre and 'GIBRALTAR PER MARE PER TERRAM' lettering around outer edge (used by General Service Royal Marines)
Locket union (RMBS)	8315-99-741-0711	Buckle (90mm x 57mm) crown surmounted by lion in centre and 'GIBRALTAR PER MARE PER TERRAM' lettering around outer. 18ct hard gold plate (used by Royal Marines Band Service)
Helmet Plate (other ranks)	8455-99-741-0710	Gold plated metal eight-pointed star with dead and bright rays, and crown above. On the star a laurel wreath and saw-pierced garter with regimental motto 'PER MARE PER TERRAM'; above the garter a scroll Gibraltar and below it an anchor, in the centre a globe. Worn on front of the helmet (used by WO2s and below)
Helmet Plate (officers pattern)	8455-99-758-5327	Gilded metal eight-pointed star with dead and bright rays, and crown above. On the star a gilded metal laurel wreath and saw-pierced garter with regimental motto 'PER MARE PER TERRAM'; above the garter a scroll <i>Gibraltar</i> and below it an anchor, in the centre a silver globe. Under the sawpierced garter, blue enamel. Worn on front of the helmet (used by officers and WO1s)
Ball Ornament (other ranks)	8465-99-741-0709	Threaded gold plated metal ball in a leaf cup on a dome base with closed vents worn on top of the helmet (60mm x 48mm)

Effective October 2017

Ball Ornament (officers pattern)	Local Purchase	Threaded gilded metal ball in a gilt leaf cup on a dome base with open vents worn on top of the helmet (60mm x 50mm)
Pouch device	8455-99-741-0713	Crown surmounted by a lion with "PER MARE PER TERRAM" below on scroll (80mm x 85mm). Gilding metal with 18ct hard gold plate (used by Royal Marines Band Service - Bd Cpls and below)

8. Additional Issues to Ranks Joining Portsmouth and CTCRM Bands

Item		NSN	Scale
Portsmouth Band only	'ROYAL BAND' shoulder flash	8455-99-498-8509	4 gold on blue (for ceremonial, blue and white tunics and Red Sea Rig)
		Local purchase	1 gold on green (for lovat tunic). See Para 4011.i
		8455-99-498-8506	2 red on blue (for JWH)
		8455-99-498-8510	5 light blue on white (for stone shirts)
	'Bursting Grenade' and (cap badge)	8455-99-416-5494	1 gilt and silver (for cap)
	Royal cypher EIIR and crown (pin)	8455-99-416-5497	1 silver (for cap)
	Royal cypher EIIR and crown (screw thread)	8455-99-416-5498	1 silver (for helmet plate)
	Royal cypher GVR and crown (screw thread)	8455-99-416-5495	1 silver (for helmet plate)
CTCRM Band	Crown (pin)	8455-99-416-4223	1 anodized (for cap)
only	Royal cypher Prince of Wales plume (pin)	8455-99-416-5496	1 burnished silver (for cap)
	Globe & laurel (cap badge)	8455-99-416-5503	1 anodized (for cap)
	Royal cypher Prince of Wales plume (screw thread)	8455-99-925-0450	1 silver (for helmet plate)

SECTION 2 - GENERAL SERVICE - LOCATION AND MEASUREMENTS

9. Rank Badges

Badge	Description	Location and Measurements	
WO1	Royal Arms	Lower right arm - centrally, bottom point of	
WO2	Crown in laurel wreath	badge 10mm above point of slash on blue tunic and 140mm above cuff on greatcoat.	
Provost Sergeant	Three chevrons, point upwards	Bottom point of badge 100mm above turned up edge of cuff on JWH	
In all shirt sleeve dres	ses the badges listed above are w	vorn on a leather wrist strap (when in camp)	
Colour Sergeant	Three chevrons, point downwards, immediately surmounted by a crown (on blue uniform – surmounted by a globe, crossed flags, fouled anchor and laurel wreath)	Upper right arm - centrally, bottom point of lowest chevron 140mm above cuff on greatcoat. 170mm below shoulder seams on JWH, stone shirts (short sleeves) and Mess Dress. 270mm below shoulder seam on all other garments	
Sergeant	Three chevrons, point downwards		
Corporal	Two chevrons, point downwards		
Lance Corporal	One chevron, point downwards		

10. Good Conduct Badges

Badge	Description	Location and Measurements
Good Conduct Badges (4, 8, 12 years' qualifying service)	Sets of 1, 2 or 3, point upwards	Lower left arm - centrally, inner angle of the lowest chevron 10mm above the point of sleeve slash.

11. Branch Badges

Badge	Description	Location and Measurements
WOs do not wear brai	nch badges	
Telecommunications Technician	Circle with three lightning flashes each side	Marines - upper right arm, 150mm below shoulder seam.
Other Tradesmen	Crossed hammer and pincers	NCOs - upper right arm, above the chevrons, badge immediately above inside angle of upper chevron.
		Colour Sergeants - lower right arm, 10mm above point of slash

12. Skill Badges

Badge	Description	Location and Measurements
Marksman	Crossed rifles	Lower left arm, 10mm above point of slash
Sniper	Crossed rifles with letter S	unless an SQ badge is worn in this position, in which case the skill badge is worn 10mm above the SQ badge

13. SQ Badges

Badge	Description	Location and Measurements
WOs do not wear SQ badges. Not more than one SQ badge to be worn		
Cook/Caterer	Letter K in wreath	Colour Sergeants - lower right arm, 10mm
Assault Engineer	Letters AE in wreath	above point of slash.
Clerk	Letter C in wreath	Other NCOs with Instructor or 1st class SQ badge - right arm, badge immediately above
Drill and Platoon Weapons	Crossed rifles	inside angle of upper chevron.
Driver	Steering wheel	PT Instructor's badge also worn central on chest of PT vest and sweater.
Heavy Weapons	Letters HW in wreath	Gliost of 1 1 vest and sweater.
Landing Craft	Letters LC in wreath	Other NCOs and Marines - left arm, 10mm above point of slash
Mountain Leader	Letters ML in wreath	above point of sideri
Physical Training	Crossed clubs	
Royal Marines Police	Letters MP in wreath	
Signaller	Crossed flags	
Store Accountant	Letters SA in wreath	
Swimmer Canoeist	Letters SC in wreath	

14. Special Badges

Badge	Description	Location and Measurements
'ROYAL MARINES COMMANDO' shoulder flash	Embroidered shoulder flash, red on blue/ black on olive	Both arms, immediately below shoulder seams
King's Badge	Royal cypher 'GVR' in a laurel wreath	Upper left arm - For combat dress, worn centrally, immediately below 'ROYAL MARINES COMMANDO' shoulder flash. For all other uniforms worn centrally, 50mm below shoulder seam.
Commandant General's Shooting Badge	Crossed SA 80 rifles with RM VIII below the device	Lower left sleeve in lieu of marksman's badge by serving and past members (1986 onwards) of RM Bisley Shooting Team

Pilot Unit Light Aircraft	The RN Pilots' Badge - wings extended, laurel wreath and anchor in middle surmounted by a lion and crown	The same badge as for officers worn in the same position, (10mm above top row of medal ribbons or 10mm above left breast pocket if no medal ribbon worn)
Observer Unit Light Aircraft	Single wing of silver embroidery lifted to the right and attached to a gold 'O' surmounted by a crown	
Air Gunner Unit Light Aircraft	As for Observer but attached to a gold 'G;	
Parachutist Army	Parachute with wings	Right arm, 65mm below shoulder seam
Parachute Jump Instructor	Parachute with wings. Letters APJI in wreath below.	
Section Leader's Diamond	Scarlet diamond on brassard	Left arm, 50mm below shoulder seam, on all uniforms. Worn by recruits under training appointed Section Leaders

SECTION 3 - BAND SERVICE - LOCATION AND MEASUREMENTS

15. 1/1F Dress – Ceremonial Blue Dress/Undress

Description	Image	Location and Measurements
Globe & Laurel badges: Officer and WO1 (solid silver globe in gold braided laurel wreath)		Stand-up collar - either side of the collar fastening edge set centrally within the collar band with the centre of the badge 70mm from outside edge of collar braiding
Globe & Laurel badges: WO2 and SNCO - braided (gold on red)		Stand-up collar - either side of the collar fastening edge set centrally within the collar band with the centre of the badge 40mm from outside edge of collar braiding
Globe & Laurel badges: JNCO and below - embroidered (yellow on red)		Stand-up collar - either side of the collar fastening edge set centrally within the collar band with the centre of the badge 40mm from outside edge of collar braiding
Lieutenant Colonel rank badge: Embroidered crown (silver and red - size 25mm x 20mm) above Bath star (size 18mm x 18mm) on gold braid strap fitting		Shoulder straps - attached by a strap and screw/thread assembly (screw base sewn into the uniform material). Crown sewn centrally over lowest scroll
Major rank badge: Embroidered crown (silver and red - size 25mm x 20mm) on gold braid strap fitting		Shoulder straps - attached by a strap and screw/thread assembly (screw base sewn into the uniform material). Crown sewn centrally over lowest scroll

Captain rank badge: Embroidered Bath stars (gold on silver - size 18mm x 18mm) on gold braid strap fitting



Shoulder straps - attached by a strap and screw/thread assembly (screw base sewn into the uniform material). Stars sewn centrally over lowest three scrolls

Lieutenant rank badge: Embroidered Bath stars (gold on silver - size 18mm x 18mm) on gold braid strap fitting



Shoulder straps - attached by a strap and screw/thread assembly (screw base sewn into the uniform material). Stars sewn centrally over lowest two scrolls

WO1 rank badge: Embroidered Royal Arms (gold on dark blue)



Lower right arm - centrally, bottom edge of badge **10mm** above sleeve slash

Bandmaster rank badge: Embroidered lyre in laurel wreath, surmounted by crown (gold on dark blue)



Lower right arm - centrally, bottom edge of badge **10mm** above sleeve slash

Drum Major appointment badge: Four inverted chevrons (gold on red) surmounted by an embroidered drum (gold on dark blue)



Lower right arm - centrally, lowest point of chevron **10mm** above sleeve slash. Chevrons to be separated by **5mm**. Drum badge **10mm** above top chevron point

Bugle Major appointment badge: Four inverted chevrons (gold on red) surmounted by an embroidered bugle (gold on dark blue)



Lower right arm - centrally, lowest point of chevron **10mm** above sleeve slash. Chevrons to be separated by **5mm**. Bugle badge **10mm** above top chevron point

Effective October 2017

CSgt Bugler/Bd CSgt rank badges: Chevrons (gold on red) surmounted by an embroidered globe on crossed flags with a fouled anchor below in a laurel wreath surmounted by a crown (gold on dark blue)	Upper right arm (Note 2) - centrally, point of lowest chevron 270mm below shoulder seam. Bottom edge of CSgt badge 10mm above inside angle of upper chevron
CSgt Bugler (drum badge): Embroidered drum (gold on dark blue)	Lower right arm - centrally, bottom edge of badge 10mm above sleeve slash
Sgt Bugler rank badge: Chevrons (gold on red) surmounted by an embroidered drum (gold on dark blue)	Upper right arm - centrally, point of lowest chevron 270mm below shoulder seam. Drum badge immediately above inside angle of upper chevron
Cpl Bugler rank badge: Chevrons (gold on red) surmounted by an embroidered drum (gold on dark blue)	Upper right arm - centrally, point of lowest chevron 270mm below shoulder seam. Drum badge immediately above inside angle of upper chevron
LCpl Bugler rank badge: Chevrons (gold on red) surmounted by an embroidered drum (gold on dark blue)	Upper right arm - centrally, point of lowest chevron 270mm below shoulder seam. Drum badge immediately above inside angle of upper chevron
Bugler's drum badge: Embroidered drum (gold on dark blue)	Upper right arm - centrally, top edge of badge 150mm below shoulder seam

Bd Sgt rank badge: Chevrons (gold on red)		Upper right arm - centrally, point of lowest chevron 270mm below shoulder seam
Bd Cpl rank badge: Chevrons (gold on red)		Upper right arm - centrally, point of lowest chevron 270mm below shoulder seam
Bd LCpl rank badge: Chevrons (gold on red)		Upper right arm - centrally, point of lowest chevron 270mm below shoulder seam
"ROYAL BAND" shoulder flash: Embroidered letters surmounted by a crown (gold on dark blue)	BOYAL BAND	Below right shoulder (Note 1) - centrally, top edge of badge 20mm below shoulder seam
Prince's badge: Embroidered royal cypher 'PP' in a lyre surmounted by a coronet (silver on dark blue)		Upper left arm - centrally, top edge of badge 50mm below shoulder seam

16. 1 Dress – Ceremonial Blue Dress (Greatcoat Order)

Description	Image	Location and Measurements
Letters 'RM': (anodised)	RM	Shoulder straps - centrally, bottom edge of letters 10mm above shoulder seams
Globe & Laurel: Officer and WO1 (silver globe in anodized laurel wreath)		Collar tips - centrally, bottom edge of badge 20mm from collar step (point)
Globe & Laurel: WO2 and below (anodized)		Collar tips - centrally, bottom edge of badge 20mm from collar point (point)
Lieutenant Colonel rank badge: Crown (size 22mm) above Bath star (size 16mm) with red enamel inlay (anodized)	© di RM	Shoulder straps - centrally, bottom edge of lower star 5mm above 'RM' with crown 5mm above star
Major rank badge: Crown (size 22mm) with red enamel inlay (anodized)	EM.	Shoulder straps - centrally, bottom edge of crown 5mm above 'RM'

Captain rank badge: Shoulder straps - centrally, bottom edge Bath stars (size 16mm) with red of lowest star immediately above 'RM' enamel inlay (anodized) (remaining stars positioned above each other to fit on shoulder strap) Shoulder straps - centrally, bottom edge Lieutenant rank badge: Bath stars (size 16mm) with red of lowest star above 'RM' (remaining enamel inlay (anodized) star positioned immediately above the first) WO1 rank badge: embroidered Lower right arm - centrally, bottom edge Royal Arms (gold on dark blue) of badge 140mm above sleeve cuff Bandmaster rank badge: Lower right arm - centrally, bottom edge Embroidered lyre in laurel of badge 140mm above edge of sleeve wreath, surmounted by crown cuff (gold on dark blue) Drum Major appointment Lower right arm - centrally, lowest point badge: Four inverted chevrons of chevron 140mm above sleeve edge. (gold on red) surmounted by an Chevrons to be separated by 5mm. embroidered drum (gold on Drum badge **10mm** above top chevron dark blue) point **Bugle Major appointment** Lower right arm - centrally, lowest point badge: Four inverted chevrons of chevron 140mm above sleeve edge. (gold on red) surmounted by an Chevrons to be separated by 5mm. embroidered bugle (gold on Bugle badge **10mm** above top chevron dark blue) point

CSgt rank badge: Embroidered globe on crossed flags with a fouled anchor below in a laurel wreath surmounted by a crown (gold on dark blue)	Lower right arm - centrally, lowest point of chevron 140mm above edge of sleeve cuff. Bottom edge of CSgt badge immediately above inside angle of upper chevron
Bd Sgt/Sgt Bugler rank badge: Chevrons (gold on red)	Lower right arm - centrally, lowest point of chevron 140mm above edge of sleeve cuff
Bd Cpl/Cpl Bugler badge: Chevrons (gold on red)	Lower right arm - centrally, lowest point of chevron 140mm above edge of sleeve cuff
Bd LCpl/LCpl Bugler rank badge: Chevrons (gold on red)	Lower right arm - centrally, lowest point of chevron 140mm above edge of sleeve cuff

17. 1 Dress – Ceremonial Blue Dress (Frockcoat Order)

Description	Image	Location and Measurements
Globe & Laurel: Officer and WO1 (solid silver globe in gold embroidered laurel wreath)		Stand-up collar - either side of the collar fastening edge set centrally within the collar band with the centre of the badge 50mm from outside edge of the collar
Lieutenant Colonel rank badge: Embroidered crown (gold and red - size 25mm x 20mm) above Bath star (green on gold - size 18mm x 18mm)		Shoulder straps - centrally, bottom edge of star 10mm above shoulder seams with crown above
Major rank badge: Embroidered crown (gold and red - size 25mm x 20mm)		Shoulder straps - centrally, bottom edge of crown 10mm above shoulder seams
Captain rank badge: Embroidered Bath stars (green on gold - size 18mm x 18mm)		Shoulder straps - centrally, bottom edge of lowest star 10mm above shoulder seams (remaining stars positioned above each other to fit on shoulder strap)
Lieutenant rank badge: Embroidered Bath stars (green on gold - size 18mm x 18mm)		Shoulder straps - centrally, bottom edge of lowest star 10mm above shoulder seams (remaining star positioned above the first)
WO1 rank badge: Embroidered Royal Arms (gold on dark blue)		Lower right arm - centrally, bottom edge of badge 10mm above point of sleeve slash

'ROYAL BAND' shoulder flash: Embroidered letters surmounted by a crown (gold on dark blue)



Below right shoulder (Note 1) centrally, top edge of badge **20mm** below shoulder seam

Prince's Badge: Embroidered royal cypher 'PP' in a lyre surmounted by a coronet (silver on dark blue)



Upper left arm - centrally, top edge of badge **50mm** below shoulder seam

18. 1A/1AS Dress – Regimental Blue Dress

Description	Image	Location and Measurements
Letters 'RM': (anodised)	RM	Shoulder straps - centrally, bottom edge of letters 10mm above shoulder seams
Globe & Laurel: Officer (silver globe in anodized laurel)		Collar step - centrally, on the step of the collar, bottom of the laurel wreath 10mm above the edge of the step
Globe & Laurel: WO1 (silver globe anodized laurel)		Stand-up collar - either side of the collar fastening edge set 5mm above the collar seam with the centre of the badge 50mm from outside edge of the collar
Globe & Laurel: WO2 and below (anodized)		Stand-up collar - either side of the collar fastening edge set 5mm above the collar seam with the centre of the badge 50mm from outside edge of the collar
Major rank badge: Crown (anodized and red - size 22mm)	RM RM	Shoulder straps - centrally, bottom edge of crown 5mm above 'RM'
Captain rank badge: Bath stars (anodized and red - size 16mm)	RM	Shoulder straps - centrally, bottom edge of lowest star 5mm above 'RM' (remaining stars positioned 5mm above each)

Effective October 2017

Lieutenant rank badge: Bath stars (anodized and red - size 16mm)	RIM	Shoulder straps - centrally, bottom edge of lowest star 5mm above 'RM' (remaining star positioned 5mm above the first)
WO1 rank badge: Embroidered Royal Arms (gold on dark blue)		Lower right arm - centrally, bottom edge of badge 10mm above point of sleeve slash
Bandmaster rank badge: Embroidered lyre in laurel wreath, surmounted by crown (gold on dark blue)		Lower right arm - centrally, bottom edge of badge 10mm above point of sleeve slash
Drum Major appointment badge: Four inverted chevrons (gold on red) surmounted by an embroidered drum (gold on dark blue)		Lower right arm - centrally, inner angle of lowest chevron 10mm above point of sleeve slash. Chevrons to be separated by 8mm . Drum badge 8mm above top chevron point
Bugle Major appointment badge: Four inverted chevrons (gold on red) surmounted by an embroidered bugle (gold on dark blue)	*	Lower right arm - centrally, inner angle of lowest chevron 8mm above point of sleeve slash. Chevrons to be separated by 8mm . Bugle badge 8mm above top chevron point
CSgt Bugler/Bd CSgt rank badges: Chevrons (gold on red) surmounted by an embroidered globe on crossed flags with a fouled anchor below in a laurel wreath surmounted by a crown (gold on dark blue)	TO SECOND	Upper right arm (Note 2) - centrally, point of lowest chevron 270mm below shoulder seam. Bottom edge of CSgt badge immediately above inside angle of upper chevron

CSgt Bugler rank badge (drum): Embroidered (gold on dark blue)	Lower right arm - centrally, bottom edge of badge 10mm above point of sleeve slash
Sgt Bugler rank badge: Chevrons (gold on red) surmounted by an embroidered drum (gold on dark blue)	Upper right arm - centrally, point of lowest chevron 270mm below shoulder seam. Lyre badge immediately above inside angle of upper chevron
Cpl Bugler rank badge: Chevrons (gold on red) surmounted by an embroidered drum (gold on dark blue)	Upper right arm - centrally, point of lowest chevron 270mm below shoulder seam. Drum badge immediately above inside angle of upper chevron
LCpl Bugler rank badge: Chevrons (gold on red) surmounted by an embroidered drum (gold on dark blue)	Upper right arm - centrally, point of lowest chevron 270mm below shoulder seam. Drum badge immediately above inside angle of upper chevron
Bugler SQ badge (drum): Embroidered (gold on dark blue)	Upper right arm - centrally, top edge of badge 150mm below shoulder seam
Bd CSgt rank badge (lyre): Embroidered (gold on dark blue)	Lower right arm - centrally, bottom edge of badge 10mm above point of sleeve slash

Effective October 2017

Bd Sgt rank badge: Chevrons (gold on red) surmounted by an embroidered lyre (gold on dark blue)		Upper right arm - centrally, point of lowest chevron 270mm below shoulder seam. Lyre badge immediately above inside angle of upper chevron
Bd Cpl rank badge: Chevrons (gold on red) surmounted by an embroidered lyre (gold on dark blue)		Upper right arm - centrally, point of lowest chevron 270mm below shoulder seam. Lyre badge immediately above inside angle of upper chevron
Bd LCpl rank badge: Chevrons (gold on red) surmounted by an embroidered lyre (gold on dark blue)		Upper right arm - centrally, point of lowest chevron 270mm below shoulder seam. Lyre badge immediately above inside angle of upper chevron
Musician SQ badge (lyre): Embroidered (gold on dark blue)	HERE S	Upper right arm - centrally, top edge of badge 150mm below shoulder seam
Good Conduct Badge (4 years' qualifying service): Inverted chevrons (gold on red)		Lower left arm - centrally, inner angle of the lowest chevron 10mm above the point of the sleeve slash.
Good Conduct Badge (8 years' qualifying service): Inverted chevrons (gold on red)		Lower left arm - centrally, inner angle of the lowest chevron 10mm above the point of the sleeve slash.

Good Conduct Badge (12 Lower left arm - centrally, inner angle of years' qualifying service): I the lowest chevron 10mm above the Inverted chevrons (gold on red) point of the sleeve slash. "ROYAL BAND" shoulder flash: Below right shoulder (Note 1) centrally, top edge of badge 20mm **Embroidered letters** surmounted by a crown (gold below shoulder seam on dark blue) Prince's badge: Upper left arm - centrally, top edge of Embroidered royal cypher 'PP' badge **50mm** below shoulder seam in a lyre surmounted by a coronet (silver on dark blue)

19. 1AW Dress - Tropical Ceremonial Dress

Description	Image	Location & Measurements
Letters 'RM': (anodised)	RIM	Shoulder straps - centrally, bottom edge of letters 10mm above shoulder seams
Globe & Laurel: Officer and WO1 (silver globe anodized laurel)		Stand-up collar - either side of the collar fastening edge set 5mm above the collar seam with the centre of the badge 50mm from outside edge of the collar
Globe & Laurel: WO2 and below (anodized)		Stand-up collar - either side of the collar fastening edge set 5mm above the collar seam with the centre of the badge 50mm from outside edge of the collar
Rank Slide: White cotton fabric rank slide for shoulder strap - hemmed edges	60	Dimensions: Width = 60mm Length = 100mm RM holes: Distance apart = 20mm Distance from sides = 20mm Distance from bottom = 10mm
Major rank badge: Crown (anodized and red - size 22mm)	RM	Shoulder straps (rank slide) - centrally, bottom edge of crown 5mm above 'RM'

Captain rank badge: Shoulder straps (rank slide) - centrally, Bath stars (anodized and red bottom point of lowest star 5mm above size 16mm) 'RM' (remaining stars positioned above the first to fit onto slide) Lieutenant rank badge: Shoulder straps (rank slide) - centrally, Bath stars (anodized and red bottom point of lowest star 5mm above size 16mm) 'RM' (remaining star positioned 5mm above the first) Lower right arm (attached by Velcro) -WO1 badge: Embroidered Royal Arms (gold centrally, bottom edge of badge 100mm on dark blue) above point of sleeve slash Bandmaster rank badge: Lower right arm (attached by Velcro) -Embroidered lyre in laurel centrally, bottom edge of badge 100mm wreath, surmounted by crown above point of sleeve slash (gold on dark blue) Drum Major appointment Lower right arm (sewn to white backing badge: and attached by Velcro) - centrally, lowest chevron points 100mm above Four inverted chevrons (gold point of sleeve slash. Chevrons to be on red) surmounted by an embroidered drum (gold on separated by 5mm. Drum badge dark blue) **10mm** above top chevron point **Bugle Major appointment** Lower right arm (sewn to white backing and attached by Velcro) - centrally, badge: Four inverted chevrons (gold lowest chevron points 100mm above on red) surmounted by an point of sleeve slash. Chevrons to be embroidered bugle (gold on separated by 5mm. Bugle badge 10mm above top chevron point dark blue)

Effective October 2017

Brassard: White cotton fabric with shoulder strap loop and elastic strap - hemmed edges	110 140 120 280	Dimensions: Full height = 220mm (Note 6), Full width = 280mm, Top width = 90mm, Upper angles = 140mm, Lower sides = 120mm, Top loop = 110mm, Elastic = 170mm
CSgt Bugler / Bd CSgt rank badge: Embroidered globe on crossed flags with a fouled anchor below in a laurel wreath surmounted by a crown (gold on dark blue)	an .	Upper right arm - sewn to brassard (Note 6) - centrally, lowest point of chevron 10mm above bottom edge of brassard. Bottom of CSgt badge immediately above inside angle of upper chevron
CSgt Bugler rank badge (drum): Embroidered drum (gold on dark blue)		Lower right arm (attached by Velcro) - centrally, bottom edge of badge 100mm above point of sleeve slash
Sgt Bugler rank badge: Chevrons (gold on dark blue)		Upper right arm - sewn to brassard - centrally, lowest point of chevron 10mm above bottom edge of brassard. Bottom of drum badge 10mm above inside angle of upper chevron
Cpl Bugler rank badge: Chevrons (gold on dark blue)		Upper right arm - sewn to brassard - centrally, lowest point of chevron 10mm above bottom edge of brassard. Bottom of drum badge 8mm above inside angle of upper chevron
LCpl Bugler rank badge: Chevrons (gold on dark blue)		Upper right arm - sewn to brassard - centrally, lowest point of chevron 10mm above bottom edge of brassard. Bottom of drum badge 10mm above inside angle of upper chevron

Bugler SQ badge (drum): Embroidered (gold on dark blue)	RM .	Upper right arm - sewn to brassard - centrally, lowest point of drum badge 20mm above bottom edge of brassard
Bd Sgt rank badge: Chevrons (gold on dark blue)	-	Upper right arm - sewn to brassard - centrally, lowest point of chevron 10mm above bottom edge of brassard
Bd Cpl rank badge: Chevrons (gold on dark blue)		Upper right arm - sewn to brassard - centrally, lowest point of chevron 10mm above bottom edge of brassard
Bd LCpl rank badge: Chevrons (gold on dark blue)		Upper right arm - sewn to brassard - centrally, lowest point of chevron 10mm above bottom edge of brassard
'ROYAL BAND' shoulder flash: Embroidered letters surmounted by a crown (gold on dark blue)		Below right shoulder - sewn to brassard (Note 1) - centrally, top edge of badge immediately below top edge of brassard
Prince's Badge: Embroidered royal cypher 'PP' in a lyre surmounted by a coronet (silver on dark blue)		Upper left arm (attached by Velcro) - centrally, top edge of badge 50mm below shoulder seam

20. 1B/1C Dress - Lovat Dress/Undress

Description	Image	Location and Measurements
Letters 'RM': (bronze)	IN	Shoulder straps - centrally, bottom edge of letters 10mm above shoulder seams
Globe & Laurel badges: (bronze)		Collar steps - centrally, on the steps of the collar, the bottom of the laurel wreath 5mm above the edge of the step
Major rank badge: Crown (size 22mm) (bronze)	RM	Shoulder straps - centrally, bottom edge of crown 5mm above 'RM'
Captain rank badge: Bath stars (size 16mm) (bronze)	RM	Shoulder straps - centrally, bottom edge of lowest star 5mm above 'RM' (remaining stars positioned 5mm above each)
Lieutenant rank badge: Bath stars (size 16mm) (bronze)	RM	Shoulder straps - centrally, bottom edge of lowest star 5mm above 'RM' (remaining star positioned 5mm above the first)
WO1 rank badge: Embroidered Royal Arms (gold on green)		Lower right arm - centrally, bottom edge of badge 10mm above top of sleeve slash

Bandmaster rank badge: Lower right arm - centrally, bottom edge Embroidered lyre in laurel of badge 10mm above top of sleeve wreath, surmounted by crown slash (gold on green) Drum Major appointment Lower right arm - centrally, lowest chevron points 10mm above point of badge: Four inverted chevrons sleeve slash. Drum badge 10mm surmounted by an embroidered above top chevron point (chevrons are drum (gold on green) not separated) Bugle Major appointment Lower right arm - centrally, lowest chevron points 10mm above point of badge: Four inverted chevrons sleeve slash. Bugle badge 10mm above top chevron point (chevrons are surmounted by an embroidered not separated) bugle (gold on green) CSgt rank badge: Upper right arm - centrally, point of Embroidered crown (gold on lowest chevron **270mm** below shoulder seam. Bottom edge of badge green) immediately above inside angle of top chevron (Note 7) Upper right arm - centrally, point of Sgt rank badge: Chevrons (gold on green) lowest chevron **270mm** below shoulder seam (Note 7) Cpl rank badge: Upper right arm - centrally, point of Chevrons (gold on green) lowest chevron 270mm below shoulder seam (Note 7)

LCpl rank badge: Upper right arm - centrally, point of Chevron (gold on green) lowest chevron **270mm** below shoulder seam (Note 7) 'ROYAL BAND' shoulder flash: Below right shoulder (Note 1) centrally, top edge of badge 20mm **Embroidered letters** surmounted by a crown (gold below shoulder seam on green) Prince's Badge: Upper left arm - centrally, top edge of Embroidered royal cypher 'PP' badge 50mm below shoulder seam in a lyre surmounted by a coronet (silver on green)

21. 2A/2B Dress – Formal/Semi-Formal Evening Dress 'Mess Dress/Undress'

Description	Image	Location and Measurements
Globe & Laurel badges: (silver globe in gold laurel wreath on circular black velvet backing)		Lapels - centrally, on the lapels, with the centre of the badge 170mm below the neck seam on the shoulder
Major rank badge: Crown (size 13mm) (anodized)		Left and right lapels - centrally, bottom of crown 10mm above Globe & Laurel
Captain rank badge: Bath stars (size 13mm) (anodized)		Left and right lapels - centrally, bottom point of lowest star 10mm above Globe & Laurel (remaining stars positioned 10mm above the first)
Lieutenant rank badge: Bath stars (size 13mm) (anodized)		Left and right lapels - centrally, bottom point of lowest star 10mm above Globe & Laurel (remaining star positioned 10mm above the first)
WO1 rank badge: Embroidered Royal Arms (gold on scarlet)		Lower right arm - centrally, bottom edge of badge 10mm above top of sleeve slash
Bandmaster rank badge: Embroidered lyre in laurel wreath, surmounted by crown (gold on scarlet)		Lower right arm - centrally, bottom edge of badge 10mm above top of sleeve slash

Drum Major appointment badge: Four inverted chevrons surmounted by an embroidered drum (gold on scarlet)		Lower right arm - centrally, lowest point of chevron 10mm above top of sleeve slash. Drum badge 10mm above top chevron point
Bugle Major appointment badge: Four inverted chevrons surmounted by an embroidered bugle (gold on scarlet)		Lower right arm - centrally, lowest point of chevron 10mm above top of sleeve slash. Bugle badge 10mm above top chevron point
CSgt rank badge: Embroidered crown (gold on scarlet)		Upper right arm - centrally, point of lowest chevron 170mm below shoulder seam. Bottom edge of crown immediately above inside angle of top chevron
Sgt rank badge: Chevrons (gold on scarlet)		Upper right arm - centrally, point of lowest chevron 170mm below shoulder seam
'ROYAL BAND' shoulder flash: Embroidered letters surmounted by a crown (gold on scarlet)	GOYAL BAVO	Below right shoulder (Note 1) - centrally, top edge of badge 20mm below shoulder seam
Prince's Badge: Embroidered royal cypher 'PP' in a lyre surmounted by a coronet (silver on scarlet)		Upper left arm - centrally, top edge of badge 50mm below shoulder seam

22. 2C (Band) Dress – Informal Evening Dress 'Red Sea Rig'

Description	Image	Location and Measurements
Rank Slide: White cotton fabric rank slide for shoulder strap - hemmed edges	€ 60 → 100 100	Dimensions: Width = 60mm Length = 100mm RM holes: Distance apart = 20mm Distance from sides = 20mm Distance from bottom = 10mm
Letters 'RM': (anodized)	RM	Shoulder straps (rank slide) - centrally, using holes provided (bottom edge of letters 10mm above shoulder seams)
Major rank badge: Crown (anodized and red - size 22mm)		Shoulder straps (rank slide) - centrally, bottom edge of crown 5mm above 'RM'
Captain rank badge: Bath stars (anodized and red - size 16mm)	EM.	Shoulder straps (rank slide) - centrally, bottom point of lowest star 5mm above 'RM' (remaining stars positioned above the first to fit onto slide)
Lieutenant rank badge: Bath stars (anodized and red - size 16mm)	RM.	Shoulder straps (rank slide) - centrally, bottom point of lowest star 5mm above 'RM' (remaining star positioned 5mm above the first)

WO1 rank badge: Royal Arms (anodized) on a white wrist strap		Right wrist - badge to appear upright when stood to attention
WO2 rank badge: Crown in laurel wreath (anodized) on a white wrist strap (Note 4)		Right wrist - badge to appear upright when stood to attention
Drum Major appointment badge: Four inverted chevrons surmounted by a drum (chrome) on a white wrist strap		Right wrist - badge to appear upright when stood to attention
Bugle Major appointment badge: Four inverted chevrons surmounted by a bugle (chrome) on a white wrist strap		Right wrist - badge to appear upright when stood to attention
Brassard: White cotton fabric with shoulder strap loop and elastic strap - hemmed edges	110 ← 90 → 120 120 280	Dimensions: Full height = 220mm (Note 6), Full width = 280mm, Top width = 90mm, Upper angles = 140mm, Lower sides = 120mm, Top loop = 110mm, Elastic = 170mm
CSgt rank badge: Embroidered globe on crossed flags with a fouled anchor below in a laurel wreath surmounted by a crown (gold on red)	PM PM	Upper right arm - sewn to brassard (Note 5 and Note 6) - centrally, lowest point of chevron 10mm above bottom edge of brassard. Bottom of CSgt badge immediately above inside angle of upper chevron

Sgt rank badge: Chevrons (gold on red)	The state of the s	Upper right arm - sewn to brassard (Note 5) - centrally, lowest point of chevron 10mm above bottom edge of brassard
Cpl rank badge: Chevrons (gold on red)	234	Upper right arm - sewn to brassard (Note 5) - centrally, lowest point of chevron 10mm above bottom edge of brassard
LCpl rank badge: Chevrons (gold on red)	D.M.	Upper right arm - sewn to brassard (Note 5) - centrally, lowest point of chevron 10mm above bottom edge of brassard
'ROYAL BAND' shoulder flash: Embroidered letters surmounted by a crown (gold on dark blue)	NIM CONTRACTOR OF THE PARTY OF	Below right shoulder - sewn to brassard (Note 1) - centrally, top edge of badge immediately below top edge of brassard
Prince's Badge: Embroidered royal cypher 'PP' in a lyre surmounted by a coronet (silver on dark blue)		Upper left arm - attached by Velcro - centrally, top edge of badge 50mm below shoulder seam

23. 3A Dress – General Duty Dress 'Half Lovats' (Shirt Sleeve Order)

Description	Image	Location and Measurements
Letters 'RM': (bronze)		Shoulder straps - centrally, bottom edge of letters 10mm above shoulder seams
Rank Slide: Khaki cotton fabric rank slide for shoulder strap - hemmed edges	60 —> 100 20 0 0	Dimensions: Width = 60mm Length = 100mm RM holes: Distance apart = 20mm Distance from sides = 20mm Distance from bottom = 10mm
Major rank badge: Crown (size 22mm) (bronze)	SIM SIM	Shoulder straps (rank slide) - centrally, bottom edge of crown 5mm above 'RM'
Captain rank badge: Bath stars (size 16mm) (bronze)	RM	Shoulder straps (rank slide) - centrally, bottom point of lowest star 5mm above 'RM' (remaining stars positioned above the first to fit onto slide)
Lieutenant rank badge: Bath stars (size 16mm) (bronze)	RM	Shoulder straps (rank slide) - centrally, bottom point of lowest star 5mm above 'RM' (remaining star positioned 5mm above the first)

WO1 rank badge: Right wrist - badge to appear upright Royal Arms (anodized) on a when stood to attention brown wrist strap WO2 rank badge: Right wrist - badge to appear upright Crown in laurel wreath when stood to attention (anodized) on a brown wrist strap (Note 4) Drum Major appointment Right wrist - badge to appear upright when stood to attention badge: Four inverted chevrons surmounted by a drum (chrome) on a brown wrist strap **Bugle Major appointment** Right wrist - badge to appear upright badge: when stood to attention Four inverted chevrons surmounted by a bugle (chrome) on a brown wrist strap CSgt rank badge: Upper right arm (Note 2) - centrally, Crown (white on khaki drill) point of lowest chevron 170mm below shoulder seam. Bottom edge of crown immediately above inside angle of top chevron (bottom corners of crown backing material to be sewn behind chevrons) Sgt rank badge: Upper right arm - centrally, point of Chevrons (white on khaki drill) lowest chevron **170mm** below shoulder seam

Cpl rank badge: Chevrons (white on khaki drill)		Upper right arm - centrally, point of lowest chevron 170mm below shoulder seam
LCpl rank badge: Chevron (white on khaki drill)		Upper right arm - centrally, point of lowest chevron 170mm below shoulder seam
'ROYAL BAND' shoulder flash: Embroidered letters surmounted by a crown (blue on white)	ROYAL BAND	Below right shoulder (Note 1) - centrally, top edge of badge 20mm below shoulder seam
Prince's Badge: Embroidered royal cypher 'PP' in a lyre surmounted by a coronet (khaki on khaki drill)		Upper left arm - centrally, top edge of badge 50mm below shoulder seam

24. 3C Dress – General Duty Dress 'Half Lovats' (JWH Order)

Description	Image	Location and Measurements
Lieutenant Colonel rank badge: Crown (black on olive)	MARINES .	Shoulder straps (rank slide)
Major rank badge: Crown (black on olive)	MARINES .	Shoulder straps (rank slide)
Captain rank badge: Bath stars (black on olive)	MARINIS .	Shoulder straps (rank slide)
Lieutenant rank badge: Bath stars (black on olive)	MARINIA .	Shoulder straps (rank slide)
WO1 rank badge: Royal Arms (scarlet boarder on khaki)		Lower right arm - centrally, bottom edge of badge 100mm above turned up edge of cuff
Bandmaster rank badge: Lyre in laurel wreath, surmounted by crown (black on olive)		Lower right arm - centrally, bottom edge of badge 100mm above turned up edge of cuff

Effective October 2017

Drum Major appointment badge: Four inverted chevrons surmounted by a drum (black on olive)	Lower right arm - centrally, bottom edge of badge 100mm above turned up edge of cuff
Bugle Major appointment badge: Four inverted chevrons surmounted by a bugle (black on olive)	Lower right arm - centrally, bottom edge of badge 100mm above turned up edge of cuff
CSgt rank badge: Crown (black on olive)	Upper right arm (Note 2) - centrally, point of lowest chevron 170mm below shoulder seam bottom edge of crown immediately above chevrons
Sgt rank badge: Chevrons (black on olive)	Upper right arm - centrally, point of lowest chevron 170mm below shoulder seam
Cpl rank badge: Chevrons (black on olive)	Upper right arm - centrally, point of lowest chevron 170mm below shoulder seam
LCpl rank badge: Chevron (black on olive)	Upper right arm - centrally, point of lowest chevron 170mm below shoulder seam

'ROYAL MARINES BAND SERVICE' shoulder flashes: Embroidered letters (red on dark blue)



Below right and left shoulder - Centrally, top edge of badge immediately below shoulder seams

'ROYAL BAND' shoulder flash: Embroidered letters surmounted by a crown (red on dark blue)



Below right shoulder (Note 1) -Centrally, top edge of badge **20mm** below shoulder seam

Prince's Badge: Embroidered royal cypher 'PP' in a lyre surmounted by a coronet (black on olive)



Upper left arm - Centrally, top edge of badge **50mm** below shoulder seam

25. 3C Dress – General Duty Dress 'Half Lovats' (Raincoat)

Description	Image	Location and Measurements
Lieutenant Colonel rank badge: Crown (black on olive)		Shoulder straps (rank slide)
Major rank badge: Crown (black on olive)		Shoulder straps (rank slide)
Captain rank badge: Bath stars (black on olive)		Shoulder straps (rank slide)
Lieutenant rank badge: Bath stars (black on olive)		Shoulder straps (rank slide)
WO1 rank badge: Royal Arms on a slide (black on olive)		Shoulder straps (rank slide)
Bandmaster rank badge: Lyre in laurel wreath, surmounted by crown on a slide (black on olive)		Shoulder straps (rank slide)

Drum Major appointment badge: Four inverted chevrons (four) surmounted by a drum on a	Shoulder straps (appointment slide)
slide (black on olive)	
Bugle Major appointment badge: Four inverted chevrons surmounted by a bugle on a slide (black on olive)	Shoulder straps (appointment slide)
CSgt rank badge: Crown and chevrons on a slide (black on olive)	Shoulder straps (rank slide)
Sgt rank badge: Chevrons on a slide (black on olive)	Shoulder straps (rank slide)
Cpl rank badge: Chevrons on a slide (black on olive)	Shoulder straps (rank slide)
LCpl rank badge: Chevron on a slide (black on olive)	Shoulder straps (rank slide)

26. 3B/3D Dress – General Duty Dress Summer/Winter 'Training Rig'

Description	Image	Location and Measurements
Lieutenant Colonel rank badge: Crown (black on olive)		Shoulder straps (rank slide)
Major rank badge: Crown (black on olive)		Shoulder straps (rank slide)
Captain rank badge: Bath stars (black on olive)		Shoulder straps (rank slide)
Lieutenant rank badge: Bath stars (black on olive)		Shoulder straps (rank slide)
WO1 badge: Royal Arms on a slide (black on olive)		Shoulder straps (rank slide)
WO1 rank badge: Royal Arms (bronze) on a brown wrist strap		Right wrist - badge to appear upright when stood to attention

	Т	Τ
WO2 badge: Crown in laurel wreath on a slide (black on olive)		Shoulder straps (rank slide)
WO2 rank badge: Crown in laurel wreath (bronze) on a brown wrist strap		Right wrist - badge to appear upright when stood to attention
Bandmaster badge: Lyre in laurel wreath, surmounted by crown on a slide (black on olive)		Shoulder straps (rank slide)
Drum Major appointment badge: Four inverted chevrons surmounted by a drum on a slide (black on olive)		Shoulder strap (appointment slide) (Note 3)
badge: Four inverted chevrons surmounted by a drum on a slide		

Effective October 2017

Sgt rank badge: Chevrons on a slide (black on olive)		Shoulder straps (rank slide)
Cpl rank badge: Chevrons on a slide (black on olive)		Shoulder straps (rank slide)
LCpl rank badge: Chevron on a slide (black on olive)		Shoulder straps (rank slide)
'ROYAL MARINES BAND SERVICE' shoulder flashes: Embroidered letters (black on olive)	ROLL MARINES	Upper right and left arm - Centrally, top edge of badge immediately below shoulder seams
Prince's Badge: Embroidered royal cypher 'PP' in a lyre surmounted by a coronet (black on olive)	CONTRACTOR OF THE PARTY OF THE	Upper left arm - Centrally, immediately below 'ROYAL MARINES BAND SERVICE' shoulder flash

27. Maternity Uniform

a. Maternity Cardigan (Note 9)

Description	Image	Location and Measurements
Major rank badge: Crown (black on olive)	ROYAL MARINS	Shoulder straps (rank slide)
Captain rank badge: Bath stars (black on olive)		Shoulder straps (rank slide)
Lieutenant rank badge: Bath stars (black on olive)		Shoulder straps (rank slide)
WO1 rank badge: Royal Arms (scarlet boarder on khaki)		Lower right arm - centrally, bottom edge of badge 100mm above edge of cuff
Bandmaster rank badge: Lyre in laurel wreath, surmounted by crown (black on olive)		Lower right arm - centrally, bottom edge of badge 100mm above edge of cuff

Drum Major appointment badge: Four inverted chevrons surmounted by a drum (black on olive)		Lower right arm - centrally, bottom edge of badge 100mm above edge of cuff
Bugle Major appointment badge: Four inverted chevrons surmounted by a bugle (black on olive)		Lower right arm - centrally, bottom edge of badge 100mm above edge of cuff
CSgt rank badge: Crown (black on olive)	CONTRACTOR OF THE PARTY OF THE	Upper right arm (Note 2) - centrally, point of lowest chevron 170mm below shoulder seam bottom edge of crown immediately above chevrons
Sgt rank badge: Chevrons (black on olive)		Upper right arm - centrally, point of lowest chevron 170mm below shoulder seam
Cpl rank badge: Chevrons (black on olive)		Upper right arm - centrally, point of lowest chevron 170mm below shoulder seam
LCpl rank badge: Chevron (black on olive)		Upper right arm - centrally, point of lowest chevron 170mm below shoulder seam

'ROYAL MARINES BAND Below right and left shoulder - Centrally, SERVICE' shoulder flashes: top edge of badge immediately below **Embroidered letters** shoulder seams (red on dark blue) 'ROYAL BAND' shoulder flash: Below right shoulder (Note 1) -Centrally, top edge of badge 20mm **Embroidered letters** surmounted by a crown (red on below shoulder seam dark blue) Prince's Badge: Upper left arm - Centrally, top edge of Embroidered royal cypher 'PP' badge 50mm below shoulder seam in a lyre surmounted by a coronet (black on olive)

b. Maternity Dress

Description	Image	Location and Measurements
Letters 'RM': (bronze)		Shoulder straps - Centrally, bottom edge of letters 10mm above shoulder seams
Rank Slide: khaki cotton fabric rank slide for shoulder strap - hemmed edges	60	Dimensions: Width = 60mm Length = 100mm RM holes: Distance apart = 20mm Distance from sides = 20mm Distance from bottom = 10mm

Effective October 2017

Major rank badge: crown (size 22mm) (bronze)	244	Shoulder straps (rank slide) - centrally, bottom edge of crown 5mm above 'RM'
Captain rank badge: Bath stars (size 16mm) (bronze)		Shoulder straps (rank slide) - centrally, bottom point of lowest star 5mm above 'RM' (remaining stars positioned above the first to fit onto slide)
Lieutenant rank badge: Bath stars (size 16mm) (bronze)		Shoulder straps (rank slide) - centrally, bottom point of lowest star 5mm above 'RM' (remaining star positioned 5mm above the first)
WO1 rank badge: Royal Arms (anodized) on a brown wrist strap		Right wrist - badge to appear upright when stood to attention
WO2 rank badge: crown in laurel wreath (anodized) on a brown wrist strap (Note 4)		Right wrist - badge to appear upright when stood to attention
Drum Major appointment badge: Four inverted chevrons surmounted by a drum (chrome) on a brown wrist strap		Right wrist - badge to appear upright when stood to attention

Bugle Major appointment Right wrist - badge to appear upright when stood to attention badge: Four inverted chevrons surmounted by a bugle (chrome) on a brown wrist strap CSgt rank badge: Upper right arm (Note 2) - centrally, Crown (white on khaki drill) point of lowest chevron 170mm below shoulder seam. Bottom edge of crown immediately above inside angle of top chevron (bottom corners of crown backing material to be sewn behind chevrons) Sgt rank badge: Upper right arm - centrally, point of lowest chevron 170mm below shoulder Chevrons (white on khaki drill) seam Cpl rank badge: Upper right arm - centrally, point of lowest chevron 170mm below shoulder Chevrons (white on khaki drill) seam LCpl rank badge: Upper right arm - centrally, point of Chevron (white on khaki drill) lowest chevron **170mm** below shoulder seam 'ROYAL BAND' shoulder flash: Below right shoulder (Note 1) -Embroidered letters centrally, top edge of badge 20mm surmounted by a crown (blue below shoulder seam on white)

Prince's Badge: Embroidered royal cypher 'PP' in a lyre surmounted by a coronet (khaki on khaki drill)



Upper left arm - centrally, top edge of badge **50mm** below shoulder seam

Notes:

- 1. RM Band Portsmouth ranks only not worn in combat dress (the wearing of this badge is optional in 2A/2B Dress).
- 2. CSgts rank chevrons to be sewn **120mm** on JWH, **190mm** on stone shirt (short sleeves) and **290mm** on ceremonial/blue tunics when worn with 'ROYAL BAND' shoulder flash.
- 3. Optional rank or appointment badge depending on operational requirements (appointment badges not available in bronze).



- Worn by WO2 Bandmasters.
- 5. Drum badge not worn by Buglers (any rank).
- 6. Brassards to be an additional **40mm** higher when 'ROYAL BAND' shoulder flash worn with Bd CSgt/CSgt Bugler (Sgt Bugler with drum badgegold on dark blue only). Bottom of 'ROYAL BAND' shoulder flash sewn **10mm** above top of CSgt (drum) badge.
- 7. SQ badge (lyre/drum) not worn.
- 8. The exact location of badges may differ slightly from the measurements provided depending on the length of the arm.
- 9. Maternity shirt as for 3A Dress (Shirt Sleeve Order).

ANNEX 40E

ILLUSTRATIONS OF ROYAL MARINE BADGES OF RANK & OTHER INSIGNIA

- 1. Badges and Distinction Marks of Rank
 - a. Royal Marine Officers

Cap/Beret Badges

Fig 40E-1a. General Officer Fig 40E-1b. Brigadiers and Colonels

Fig 40E-1c. All Other Officers (Divided Badge) (Anodised or Bronze)







Cap/Peaks

Fig 40E-2a. General Officers

Fig 40E-2b. Brigadiers and Colonels, Lt Colonel and Major





Helmet Badge Fig 40E-3. Gilded Metal



Buttons (Anodised and Bronze)

Officers (used on **Gorget Patches**)

Fig 40E-4a. General Fig 40E-4b. Brigadiers and Colonels (used on **Gorget Patches)**

Fig 40E-4c. Chin Strap (Cap)

Fig 40E-4d. Corps **Button - All Ranks**









Collar Badge Fig 40E-5. Gilded Metal



Gorget Patches

Fig 40E-6a. General Officers

Fig 40E-6b. Brigadiers and Colonels







Shoulder Straps - Mess Jackets

Fig 40E-7a. General Officers

Fig 40E-7b. Brigadiers and Colonels





Officers Rank Badges

Fig 40E-8a. General Fig 40E-8b. Fig 40E-8d. Fig 40E-8c. **Lieutenant-General Major-General Brigadier**









Fig 40E-8e. Colonel

Fig 40E-8f. **Lieutenant-Colonel**



Fig 40E-8g. Major



Fig 40E-8j.

Fig 40E-8h. Captain



Fig 40E-8i. Lieutenant





Warrant Officers, NCOs and Men

Fig 40E-9a. W01 (Officers divided badge)



Cap/Beret Badges Fig 40E-9b. **WO2** (Divided badge)



Fig 40E-9c. **Ranks** (Composite badge)



Helmet Badge (Gilded metal)

Fig 40E-10.



Collar Badge

Fig 40E-11a.
Warrant Officer 1







Badge of Appointment Fig 40E-12.

Provost Sergeant



Good Conduct Badges

Fig 40E-13a. 4 Years

Fig 40E-13b. 8 Years









Rank Badges

Fig 40E-14a. **Warrant Officer 1**

Fig 40E-14b. **Warrant Officer 2**

Fig 40E-14c. Colour Fig 40E-14d. Colour Sergeant (for blue dress)

Sergeant (for lovat dress)









Fig 40E-14e. Sergeant

Fig 40E-14f. Corporal

Fig 40E-14g. Lance Corporal







Branch Badges

Fig 40E-15a. Telecommunication **Technician**

Fig 40E-15b. Other Tradesmen





Fig 40E-16a. Shoulder Flash

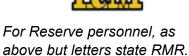
Shoulder Titles (All Ranks)

Fig 40E-16b. Letters (Anodised and Bronze)

Fig 40E-16c. Commando **Dagger Badge**











Buttons

Fig 40E-17a. Chin Strap (Cap)

Fig 40E-17b. Corps Button (All Ranks)





Armlets

Fig 40E-18a. RM Provost

Fig 40E-18b. RM Police





2. Specialist Badges

a. Qualification and Skill

Fig 40E-19a. Drill and Platoon Weapons

Fig 40E-19b. Driver

Fig 40E-19c. Signaller

Fig 40E-19d. Physical training



(X)





Fig 40E-19e. Sniper

Fig 40E-19f. Marksman

Fig 40E-19g. CGRM Shooting Badge

Fig 40E-19h. HW (see <u>Note 1</u>)









Fig 40E-19i. 1st Class Fig 40E-19j. 2nd Class (Star Fig 40E-19k. 3rd Class (Star (Crown above) (see Note 2) above and below) (see Note 2) above) (see Note 2)







Notes:

1. The letters in wreath denote specialisation:



AE Assault Engineer ML Mountain Leader
HW Heavy Weapons MP Provost

K Cook SC Swimmer Canoeist

LC Landing Craft

2. Stars and Crowns are included on the basic badge to denote grades within the specialist qualification.

b. Qualification and Skill - All Ranks

Fig 40E-20a. Army Parachute jump Instructor

Fig 40E-20b. Observer Unit Light Aircraft

Fig 40E-20c. Air Gunner unit Light Aircraft







3. Naval Careers Service

Fig 40E-21. Careers Service Officers and Careers Advisers (see Note.)

NAVAL CAREERS
SERVICE

Forename SURNAME
Employment Title
Location



Note. Worn centrally above the left breast pocket with the lower edge 3mm above the top seam or medal ribbon(s) when worn immediately above the pocket. If necessary, the badge may be displaced towards the left arm sufficient to prevent concealment by the left lapel. **Not to be worn with medals.**

4. Band Service

Royal Marine Band Service personnel wear the same badges as Officers, Warrant Officers, NCOs and Men with the following exceptions:

Fig 40E-22. Cap Badge

Fig 40E-23a. Royal Cypher -Silver

Fig 40E-23b. Royal Cypher -Silver

Fig 40E-24. Prince of Wales Plume - CTCRM









Grenade

Worn above 'Grenade' cap badge and (without crown) on helmet plate

Worn on helmet plate

Silver (worn with anodised cap badge)

Collar Badge Fig 40E-25.

Shoulder Titles Fig 40E-26. Special Badge Fig 40E-27.







Worn with No 1 dress below Band Sergeant, only on ceremonial tunic

Prince's Badge

Rank Badge Fig 40E-28. WO2 Bandmaster



Fig 40E-29a. Drum Major Fig 40E-29b. Bugle Major







40E-8 June 2016 Version 1

Branch Badge

Fig 40E-30a. Band Ranks

Fig 40E-30b. Bugle





Royal Band

Fig 40E-31. Ranks serving in Portsmouth Band



ANNEX 40F

SPECIAL BOAT SERVICE

1. 1B Dress - Formal Dress "Parade Lovats"

a. Occasions for Wear

- (1) When receiving The Sovereign, other crowned heads or heads of state.
- (2) When receiving royalty unless ordered to the contrary by the relevant Service Chief.
- (3) Full ceremonial state events as ordered.
- (4) Inspections by Flag and General Officers.
- (5) Funerals, parades and other appropriate ceremonial events.

b. **Description**

Officers	WOs and SNCOs	Corporals and Marines
Beret and SBS cloth badge	Beret and SBS cloth badge	Beret and SBS cloth badge
Lovat suit	Lovat suit	Lovat suit
Lanyards (<u>Note 1</u>)	SBS Lanyard	SBS Lanyard
Stone long sleeved shirt	Stone long sleeved shirt	Stone long sleeved shirt
Light khaki braided tie	Khaki drab braided tie (Note 8)	Khaki drab braided tie
Socks combat general service	Socks combat general service	Socks combat general service
Sam Browne (Note 2)	Sam Browne/Sword belt/White belt (Note 4)	White belt (Note 4)
Sword (Note 3)	Sword/rifle (Note 3)	Rifle (Note 3)
Officer pattern boots	Army/Officer pattern boots (Note 5)	Army pattern boots (Note 5)
Brown cape gloves	Gloves (Note 6)	White gloves
SBS Para Wings (Note 9)	Sash (Note 7)	SBS Para Wings (Note 9)
	SBS Para Wings (Note 9)	

c. **Decorations/Medals**

- (1) Up to 2 stars of orders.
- (2) 1 neck decoration.
- (3) Medals.

Notes:

- 1. Blue officer pattern lanyard on left shoulder, SBS lanyard on the right shoulder.
- 2. Sam Browne always worn with a frog, whether with sword or not.
- 3. Sword/rifles are carried on parade when ordered.



- 4. WO1s wear Sam Browne, WOs2 wear sword belt, badged SNCOs and ORs wear band service white belt and SBS locket union.
- WO2s and below wear Army pattern boots.
- 6. WO2s and above wear brown cape gloves, the remainder wear white gloves.
- 7. WO2s and below wear a scarlet sash.
- 8. WO1s wear light khaki braided tie.
- 9. For badged ranks and Special Forces Communicators.

Fig 40F-1a. Officers

Fig 40F-1b. WOs and SNCOs





Fig 40F-1c. Corporals and Marines



2. 1B Dress - Semi Formal Dress "Lovats"

a. Occasions for Wear. Occasions of duty or minor ceremonial.

b. **Description**

Officers	WOs and SNCOs	Corporals and Marines
Beret and SBS cloth badge	Beret and SBS cloth badge	Beret and SBS cloth badge
Lovat suit	Lovat suit	Lovat suit
Cloth belt	Cloth belt	Cloth belt
Lanyards (Note 1)	SBS Lanyard (Note 2)	SBS Lanyard
Stone long sleeved shirt	Stone long sleeved shirt	Stone long sleeved shirt
Light khaki braided tie	Khaki drab braided tie (Note 3)	Khaki drab braided tie
Socks combat general service	Socks combat general service	Socks combat general service
Officer pattern shoes	Black shoes (Note 4)	Black shoes
SBS Para Wings (Note 6)	Sash (Note 5)	SBS Para Wings (Note 6)
	SBS Para Wings (Note 6)	

c. **Decorations/Medals.** Negative medals

Notes:

1. Blue officer pattern lanyard on left shoulder, SBS lanyard on the right shoulder.



- 2. WO1s to wear officer pattern lanyard on left shoulder.
- 3. WO1s wear light khaki braided tie.
- 4. WO1s wear officer pattern shoes.
- 5. WO2s and below wear scarlet sash.
- 6. SBS Para Wings for badged ranks and Special Forces Communicators.

Fig 40F-2a. Officers

Fig 40F-2b. WOs and SNCOs





Fig 40F-2c. Corporals and Marines



3. 3A Dress - General Duty Dress "Half Lovats"

a. Occasions for Wear. Semi formal day rig worn in camp and for day to day duties.

b. **Description**

Officers	WOs and SNCOs	Corporals and Marines
Beret and SBS cloth badge	Beret and SBS cloth badge	Beret and SBS cloth badge
Lovat trousers	Lovat trousers	Lovat trousers
Cloth belt	SBS stable belt (Note 3)	SBS stable belt (Note 3)
Lanyards (Note 1)	SBS lanyard (Note 4)	SBS lanyard (Note 4)
Stone short sleeved shirt	Stone short sleeved shirt	Stone short sleeved shirt
Bronze SBS insignia (Note 2)	Bronze SBS insignia (Note 2)	Bronze SBS insignia (Note 2)
SBS stable belt (Note 3)	Socks combat general service	Socks combat general service
Socks combat general service	Black shoes	Black shoes
Officer pattern shoes	SBS Para Wings (Note 5)	SBS Para Wings (Note 5)
SBS Para Wings (Note 5)		•

c. Decorations/Medals. None

Notes:

1. Blue officer pattern lanyard on left shoulder, SBS lanyard on the right shoulder.



- 2. All badged SBS ranks.
- 3. All badged SBS ranks.
- 4. All personnel serving with SBS.
- 5. SBS Para Wings for badged ranks and Special Forces Communicators.

Fig 40F-3a. Officers

Fig 40F-3b. WOs and SNCOs





Fig 40F-3c. Corporals and Marines



4. 3D Dress - General Duty Dress "Training Rig"

a. Occasions for Wear. Informal day rig worn in camp and for day to day duties.

b. **Description**

Officers	WOs and SNCOs	Corporals and Marines
Beret (Note 1)	Beret (Note 1)	Beret (Note 1)
Combat 95 shirt	Combat 95 shirt	Combat 95 shirt
Rank Slide (Note 4)	Rank Slide (Note 4)	Rank Slide (Note 4)
Combat 95 trousers	Combat 95 trousers	Combat 95 trousers
Bronze cap badge (Note 2)	Bronze cap badge (Note 2)	Bronze cap badge (Note 2)
Green belt (Note 3)	Green belt (Note 3)	Green belt (Note 3)
Socks combat general service	Socks combat general service	Socks combat general service
Boots high leg combat	Boots high leg combat	Boots high leg combat

c. Decorations/Medals. None

Notes:

- 1. Officers/WO Split Badge.
- 2. SBS ranks cloth badge.



- 3. SBS ranks Stable Belt.
- 4. Black on Green.
- 5. T-shirt may be worn under CS95 shirt in cold weather.
- 6. Combat jacket/waterproofs may be worn in inclement weather.

ANNEX 40G

ROYAL MARINES BAND SERVICE DRESS TABLES

1. 1 Dress - Ceremonial Blue Dress

a. Occasions for Wear

- (1) When receiving The Sovereign, other crowned heads or heads of state.
- (2) When receiving royalty unless ordered to the contrary by the relevant senior officer.
- (3) Full ceremonial state events as ordered.
- (4) Inspections by Flag and General Officers.
- (5) Funerals, parades and other appropriate ceremonial events.

b. **Description**

(1) Officers

Director of Music
Helmet, Wolseley pattern
Plate, helmet, officers' pattern (Note 1)
Ball ornament, officers' pattern
Chain (stay), chin, gold plated
Tunic, gold braid (officers' pattern) (Note 2)
T-shirt
Trousers, overalls, blue (thick stripe)
Braces
Gloves, white
Baton
Sash, waist, crimson
Sword & scabbard, steel (short sword knot - gold) (Note 3)
Sword straps (1 short, 1 long - gold)
Sword waist belt (worn under crimson sash)
Socks, black
Wellington boots (Note 3)

(2) WO1s & Appointed Ranks

Warrant Officer (Class 1)	Bandmaster	Drum Major	Bugle Major
Helmet, Wolseley pattern	Helmet, Wolseley pattern	Helmet, Wolseley pattern	Helmet, Wolseley pattern
Plate, helmet, officers' pattern (Note 1)	Plate, helmet, gold plated (Note 1)	Plate, helmet, gold plated (Note 1)	Plate, helmet, gold plated
Ball ornament, officers' pattern	Ball ornament, gold plated	Ball ornament, gold plated	Ball ornament, gold plated
Chain (stay), chin, gold plated	Chain (stay), chin, gold plated	Chain (stay), chin, gold plated	Chain (stay), chin, gold plated
Tunic, gold braid (officers' pattern) (Note 2 & Note 4)	Tunic, gold braid (SNCOs' pattern) (Note 2)	Tunic, gold braid (Drum Majors' pattern) (<u>Note 2</u>)	Tunic, gold braid (SNCOs' pattern) (<u>Note 2</u>) & <u>Note 4</u>
T-shirt	T-shirt	T-shirt	T-shirt
Trousers, No 1, blue (thick or thin stripe)	Trousers, No 1, blue (thick stripe)	Trousers, overalls, blue (thick stripe)	Trousers, No 1, blue (thin stripe)
Braces	Braces	Braces	Braces
Gloves, white	Gloves, white	Gauntlets, white gauntlets (Drum Majors' pattern)	Gloves, white
Baton	Baton	Dress belt (Note 5)	Baton
Sash, waist, crimson	Sash, worsted, scarlet	Sash, worsted, scarlet	Sash, worsted, scarlet
Sword belt, waist (worn under crimson sash)	Sword belt and straps (1 short, 1 long - white)	Sword belt, waist (worn under tunic)	Sword belt and straps (1 short, 1 long - white)
Sword & scabbard, steel (short sword knot - gold)	Sword & scabbard, steel (sword knot - white)	Sword & scabbard, steel (short sword knot - white)	Sword & scabbard, steel (sword knot - white)
Sword straps (1 short, 1 long - gold)	Socks, black	Sword straps (1 short, 1 long - white)	Dress cords, silk
Socks, black	George boots	Socks, black	Socks, black
Parade boots (officers' pattern)		Wellington boots	George boots

(3) Other Ranks

Band SNCO	SNCO Bugler	Band Corporal and Musician	Corporal Bugler and Bugler
Mu	sical instrument(s) acco	ording to category (Note 6)	
Helmet, Wolseley pattern	Helmet, Wolseley pattern	Helmet, Wolseley pattern	Helmet, Wolseley pattern
Plate, helmet, gold plated (Note 1)	Plate, helmet, gold plated	Plate, helmet, gold plated (Note 1)	Plate, helmet, gold plated
Ball ornament, gold plated	Ball ornament, gold plated	Ball ornament, gold plated (Note 1)	Ball ornament, gold plated
Chain (stay), chin, gold plated	Chain (stay), chin, gold plated	Chain (stay), chin, gold plated	Chain (stay), chin, gold plated
Tunic, gold braid (SNCOs' pattern) (Note 2)	Tunic, gold braid (SNCOs' pattern) (Note 2)	Tunic, yellow braid (Note 2)	Tunic, yellow braid (Note 2)
T-shirt	T-shirt	T-shirt	T-shirt
Trousers, No 1, blue (thick stripe)	Trousers, No 1, blue (thin stripe)	Trousers, No 1, blue (thick stripe)	Trousers, No 1, blue (thin stripe)
Braces	Braces	Braces	Braces
Locket union (gold plated)	Locket union (gold plated)	Locket union (gold plated)	Locket union (gold plated)
Belt, white (plastic)	Belt, white (plastic)	Belt, white (plastic)	Belt, white (plastic)
Sash, worsted, scarlet	Dress cords, worsted	Cross strap and pouch (Note 7)	Dress cords, worsted
Socks, black	Sash, worsted, scarlet	Socks, black	Gloves, white
George boots	Gloves, white	George boots	Leg apron (white)
	Leg apron (white)		Drum sling
	Drum sling		Bugle cord
	Bugle cord		Drum traces (white)
	Drum traces (white)		Drum sticks (white)
	Drum sticks (white)		Socks, black
	Socks, black		George boots
	George boots		

c. **Decorations/Medals.** Medals.

Notes:

- 1. Directors of Music, Bandmasters and all Musicians serving in Portsmouth and CTCRM Bands are to wear the appropriate helmet plate with royal cyphers (not Buglers).
- 2. Prince's badge to be worn by all ranks in receipt of the award. All Musicians and Buglers serving in Portsmouth Band (including the Director of Music, Bandmaster and (Corps) Drum Major) to wear the "Royal Band" flash.



- 3. Principal Director of Music and any other RMBS Officers of Lt Col rank to wear spurs and long sword knot gold.
- 4. Bugle Majors (including WO1 Bugle Majors) to wear silk dress cords.
- 5. Drum Majors to wear miniature medals on dress belt.
- 6. Bass drummers to wear tiger skin and gauntlets. Tenor drummers to wear leopard skin and gauntlets. Tuba and euphonium players to wear blue bass apron with gold braid.
- 7. With the exception of SNCOs, bass players, bass drummers, tenor drummers and Buglers, all Band Corporals and Musicians are to wear cross strap & pouch.

d. Images

Fig 40G-1a. Director of Music







40G-4 June 2016 Version 4

Fig 40A-1b. WO2 Bandmaster







Fig 40G-1c. Drum Major







Fig 40G-1d. Bugle Major







40G-5 June 2016 Version 4

Fig 40G-1e. Band Colour Sergeant







Fig 40G-1f. Sergeant Bugler







Fig 40G-1g. Musician







40G-6 June 2016 Version 4

Fig 40G-1h. Bugler (Funerals Rig)







Fig 40G-1i. Bass Drummer







Fig 40G-1j. Tenor Drummer







40G-7 June 2016 Version 4

Fig 40G-1k. Sword Positions (Director of Music)







Fig 40G-1I. Sword Positions (Band Master & Bugle Major)







Fig 40G-1m. Sword Positions (Drum Major)







Fig 40G-5a. Ceremonial Equipment

(a) Helmet Plate (Officers' Pattern)







(c) Helmet Plate (Portsmouth Band)

(d) Helmet Plate (CTCRM Band)





(e) Ball Ornament: Rear View (Officers' Pattern)



(f) Ball Ornament: Rear View (Other Ranks)



(g) Locket Union & Belt



(h) Cross Strap & Pouch



Fig 40G-1o. Footwear
(a) George Boot



(b) Wellington Boot



2. 1F Dress - Formal Dress

a. Occasions for Wear

- (1) Inspections by Flag and General Officers.
- (2) Minor ceremonial occasions as an alternative to No 1 Ceremonial Dress (e.g. ushers, receptions following band engagements).
- (3) Other occasions as ordered (including band concerts).

b. **Description**

(1) Officers

Director of Music (<u>Note 1</u>)
Cap (officers' pattern) (Note 10)
Tunic, gold braid (officers' pattern) (Note 2)
T-shirt
Trousers, overalls, blue (thick stripe)
Braces
Gloves, white (Note 3)
Sword straps (1 short, 1 long - gold)
Sword waist belt (worn under crimson sash)
Baton (as required)
Sash, waist, crimson
Socks, black
Wellington boots (Note 4)

(2) WO1s & Appointed Ranks

Warrant Officer (Class 1) (Note 1)	Bandmaster (Note 1)	Drum Major	Bugle Major
Cap (officers' pattern)	Cap (<u>Note 6</u> & <u>Note</u> <u>10</u>)	Cap (<u>Note 6</u> & <u>Note</u> <u>10</u>)	Сар
Tunic, gold braid (officers' pattern) (Note 2 and Note 5)	Tunic, gold braid (SNCOs' pattern) (Note 2)	Tunic, gold braid (Drum Majors' pattern) (<u>Note 2</u>)	Tunic, gold braid (SNCOs' pattern) (Note 2 and Note 5)
T-shirt	T-shirt	T-shirt	T-shirt
Trousers, No 1, blue (thick or thin stripe)	Trousers, No 1, blue (thick stripe)	Trousers, overalls, blue (thick stripe)	Trousers, No 1, blue (thin stripe)
Braces	Braces	Braces	Braces
Baton	Baton	Dress belt (Note 8)	Baton
Sash, waist, crimson	Sash, worsted, scarlet	Sash, worsted, scarlet	Sash, worsted, scarlet
Sword belt, waist (worn under crimson sash)	Sword belt and straps (1 short, 1 long - white)	Sword belt, waist (worn under tunic)	Sword belt and straps (1 short, 1 long - white)
Sword straps (1 short, 1 long - gold)	Socks, black	Sword straps (1 short, 1 long - white)	Dress cords, silk
Gloves, white (Note 3)	Gloves, white (Note 3)	Gloves, white (Note 3)	Gloves, white (Note 3)
Socks, black	Shoes, black (Note 7)	Socks, black	Socks, black
Shoes (officers' pattern)		Wellington boots	Shoes, black (Note 7)

(3) Other Ranks

Band SNCO	SNCO Bugler	Band Corporal and Musician	Corporal Bugler and Bugler
Mu	sical instrument(s) acco	ording to category (Note	9)
Cap (<u>Note 6</u> & <u>Note</u> <u>10</u>)	Cap (Note 10)	Cap (Note 6 & Note 10)	Cap (Note 10)
Tunic, gold braid (SNCOs' pattern) (Note 2)	Tunic, gold braid (SNCOs' pattern) (Note 2)	Tunic, yellow braid (Note 2)	Tunic, yellow braid (Note 2)
T-shirt	T-shirt	T-shirt	T-shirt
Trousers, No 1, blue (thick stripe)	Trousers, No 1, blue (thin stripe)	Trousers, No 1, blue (thick stripe)	Trousers, No 1, blue (thin stripe)
Braces	Braces	Braces	Braces
Locket union (gold plated)	Locket union (gold plated)	Locket union (gold plated)	Locket union (gold plated)
Belt, white (plastic)	Belt, white (plastic)	Belt, white (plastic)	Belt, white (plastic)
Sash, worsted, scarlet	Dress cords, worsted	Socks, black	Dress cords, worsted
Gloves, white (Note 3)	Gloves, white (Note 3)	Gloves, white (Note 3)	Gloves, white (Note 3)
Socks, black	Sash, worsted, scarlet	Shoes, black (Note 6)	Socks, black
Shoes, black (Note 6)	Socks, black		Shoes, black (Note 7)
	Shoes, black (Note 7)		

Decorations/Medals. Medals.

Notes:

- 1. When conducting concerts, orchestras and ensembles etc, Directors of Music and Bandmasters are to wear Mess Dress or Frockcoat (WO1s only) as appropriate.
- 2. Prince's badge to be worn by all ranks in receipt of the award. All Musicians and Buglers serving in Portsmouth Band (including the Director of Music, Bandmaster and (Corps) Drum Major) to wear the "Royal Band" flash.
- To be worn if ordered.
- 4. Principal Director of Music to wear spurs and long sword knot gold.



- 5. Bugle Majors (including WO1 Bugle Majors) to wear silk dress cords.
- 6. WO2 Bandmasters, (Corps) Drum Majors and all Musicians serving in Portsmouth and CTCRM Bands are to wear the appropriate cap badges with royal cyphers (not Buglers).
- 7. Females may wear 'Gibson' shoes or male equivalent shoes at their discretion.
- 8. Drum Majors to wear miniature medals on dress belt.
- 9. Tuba and euphonium players to wear blue bass apron with gold braid when performing.
- 10. Caps not worn when performing inside unless ordered. Caps worn when performing outside (e.g. Royal Garden Parties).

d. Images

Fig 40G-2a. Musician







Fig 40G-2b. Caps

(a) Male (Other Ranks)





(c) Male (Portsmouth Band)



(d) Female (Portsmouth Band)



(e) Male (CTCRM Band)



(f) Female (CTCRM Band)





Fig 40G-2c. Footwear
(a) Gibson Shoe



(b) Court Shoe



3. 1 Dress - Ceremonial Blue Dress (Frockcoat Order)

a. Occasions for Wear. By Officers and WO1s only during the day when the wearing of No. 1 Dress - Ceremonial Blue Dress, would be inappropriate (eg. when conducting a concert band during an afternoon performance).

b. **Description**

Director of Music	Warrant Officer (Class 1)
Cap (officers' pattern)	Cap (officers' pattern)
Frockcoat (Note 1)	Frockcoat (Note 1)
T-shirt	T-shirt
Trousers, overalls, blue, thick stripe	Trousers, No. 1, blue, thick or thin stripe
Braces	Braces
Baton (as required)	Baton (as required)
Sash, waist, crimson	Sash, waist, crimson
Black socks	Black socks
Wellington boots (Note 2)	Parade boots (officers' pattern)

c. Decorations/Medals. Medal ribbons.

Notes:



- 1. Prince's badge to be worn by all ranks in receipt of the award. The Director of Music and WO1 Bandmaster of Portsmouth Band to wear the "Royal Band" flash.
- 2. Principal Director of Music and any other RMBS Officers of Lt Col rank to wear spurs.

d. Images

Fig 40G-3a. Director of Music







40G-18 June 2016 Version 4

4. 1 Dress - Ceremonial Blue Dress (Greatcoat Order)

a. Occasions for Wear

- (1) When receiving The Sovereign, other crowned heads or heads of state in winter when ordered.
- (2) When receiving royalty in winter unless ordered to the contrary by the relevant senior officer.
- (3) Full ceremonial state events in winter as ordered (including Remembrance Day parades).
- (4) Inspections in winter by Flag and General Officers.
- (5) All Service parades taking place outside between 1 Nov 31 Mar with the exception of BRNC, HMS RALEIGH and CTCRM Pass Out Parades. Other parades may also be exempt from the wearing of Greatcoats at the discretion of the Director of Music in consultation with HQBSRM.

b. **Description**

(1) Officers

Director of Music
Helmet, Wolseley pattern
Plate, helmet, officers' pattern (Note 1)
Ball ornament, officers' pattern
Chain (stay), chin, gold plated
Greatcoat (Note 2)
T-shirt, black
Trousers, overalls, blue, thick stripe
Braces
White gloves
Baton
Sword & steel scabbard (short sword knot - gold) (Note 3)
Black socks
Wellington boots (Note 3)

(2) WO1s & Appointed Ranks

Warrant Officer (Class 1)	Bandmaster	Drum Major	Bugle Major
Helmet, Wolseley pattern	Helmet, Wolseley pattern	Helmet, Wolseley pattern	Helmet, Wolseley pattern
Plate, helmet, officers' pattern (Note 1)	Plate, helmet, gold plated (Note 1)	Plate, helmet, gold plated (Note 1)	Plate, helmet, gold plated
Ball ornament, officers' pattern	Ball ornament, gold plated	Ball ornament, gold plated	Ball ornament, gold plated
Chain (stay), chin, gold plated	Chain (stay), chin, gold plated	Chain (stay), chin, gold plated	Chain (stay), chin, gold plated
Greatcoat (Note 2)	Greatcoat (Note 2)	Greatcoat (Note 2)	Greatcoat (Note 2)
T-shirt, black	T-shirt, black	Dress belt (Note 4)	T-shirt, black
Trousers, No 1, blue, thick or thin stripe	Trousers, No 1, blue, thick stripe	T-shirt, black	Trousers, No 1, blue, thin stripe
Braces	Braces	Trousers, overalls, blue, thick stripe	Braces
White gloves	White gloves	Braces	White gloves
Baton	Baton	White gauntlets (Drum Majors' pattern)	Baton
Sword & steel scabbard (short sword knot - gold)	Sash, worsted, scarlet	Sash, worsted, scarlet	Sash, worsted, scarlet
Black socks	Sword & steel scabbard (sword knot - white)	Sword & steel scabbard (short sword knot - white)	Sword & steel scabbard (sword knot - white)
Parade boots (officers' pattern)	Black socks	Sword waist belt (worn under tunic)	Black socks
	George boots	Black socks	George boots
		Wellington boots	

(3) Other Ranks

Band SNCO	SNCO Bugler	Band Corporal and Musician	Corporal Bugler and Bugler	
Musical instrument(s) according to category (Note 5)				
Helmet, Wolseley	Helmet, Wolseley	Helmet, Wolseley	Helmet, Wolseley	
pattern	pattern	pattern	pattern	
Plate, helmet, gold	Plate, helmet, gold	Plate, helmet, gold	Plate, helmet, gold	
plated (Note 1)	plated	plated	plated	
Ball ornament, gold	Ball ornament, gold	Ball ornament, gold	Ball ornament, gold	
plated	plated	plated (Note 1)	plated	
Chain (stay), chin,	Chain (stay), chin,	Chain (stay), chin,	Chain (stay), chin,	
gold plated	gold plated	gold plated	gold plated	
Greatcoat (Note 2)	Greatcoat (Note 2)	Greatcoat (Note 2)	Greatcoat (Note 2)	
T-shirt, black	T-shirt, black	T-shirt, black	T-shirt, black	
Trousers, No 1, blue,	Trousers, No 1, blue,	Trousers, No 1, blue,	Trousers, No 1, blue,	
thick stripe	thin stripe	thick stripe	thin stripe	
Braces	Braces	Braces	Braces	
Sash, worsted, scarlet	Sash, worsted, scarlet	Black socks	Drum sling	
Black socks	Drum sling	George boots	Bugle cord	
George boots	Bugle cord		Drum traces (white)	
	Drum traces (white)		Drum sticks (white)	
	Drum sticks (white)		Black socks	
	Black socks		George boots	
	George boots			

c. **Decorations/Medals.** None.

Notes:

- 1. Directors of Music, Bandmasters and all Musicians serving in Portsmouth and CTCRM Bands are to wear the appropriate helmet plate with royal cyphers (not Buglers).
- 2. Greatcoat hem to be 457mm (18") from the ground. "Royal Band" flash, Prince's badge and Drum badge not worn. Anodized letters "RM" and collar badges to be worn (officers and WO1s wear anodized & silver collar badges).
- 3. Principal Director of Music and any other RMBS Officers of Lt Col rank to wear spurs and long sword knot gold.
- 4. Drum Majors will wear miniature medals on dress belt.
- 5. Tuba and euphonium players to wear blue bass apron. Cross strap & pouch and tiger/leopard skin are not worn (bass drummers to wear collar open).

d. **Images**

Fig 40G-4a. Director of Music








Fig 40G-4b. Other Ranks

(a) Drum Major







(c) Bass Drummer



(d) Band Corporal



5. 1A Dress - Regiment Blue Dress

a. Occasions for Wear

- (1) Inspections by Flag and General Officers.
- (2) Minor ceremonial occasions as an alternative to No. 1 Dress Ceremonial Blue Dress.
- (3) Other occasions as ordered.

b. **Description**

(1) Officers

Director of Music				
Cap (officers' pattern)				
Tunic, (officers' pattern) (Note 1)				
Trousers, blue (thick stripe)				
Braces				
Gloves, brown, cape (Note 2)				
Sam Browne (with Frog)				
Sword and scabbard, leather, brown (Note 3)				
Lanyard, blue (officers' pattern)				
Shirt, white, long sleeved				
Tie, black				
Socks, black				
Boots (officers' pattern)				

(2) WO1s & Appointed Ranks

Warrant Officer (Class 1)	Bandmaster	Drum Major	Bugle Major
Cap (officers' pattern)	Cap (Note 4)	Cap (Note 4)	Сар
Tunic, (WO1 pattern) (Note 1)	Tunic (Note 1)	Tunic (Note 1)	Tunic (Note 1 and Note 5)
T-shirt	T-shirt	T-shirt	T-shirt
Trousers, blue (thick or thin stripe)	Trousers, blue (thick stripe)	Trousers, blue (thin stripe)	Trousers, blue (thin stripe)
Braces	Braces	Braces	Braces

BRd 3(1)

Gloves, brown, cape (Note 2)	Gloves, brown, cape (Note 2)	Gloves, brown, cape (Note 2)	Gloves, brown, cape (Note 2)
Sam Browne (with Frog)	Sword belt, brown	Sword belt, brown	Sword belt, brown
Sword and scabbard, leather, brown (Note 3)	Sword and scabbard, leather, brown (Note 3)	Sword and scabbard, leather, brown (Note 3)	Sword and scabbard, leather, brown (Note 3)
Lanyard, blue (officers' pattern)	Sword straps (1 short, 1 long – brown)	Sword straps (1 short, 1 long – brown)	Sword straps (1 short, 1 long – brown)
Socks, black	Sash, worsted, scarlet	Sash, worsted, scarlet	Sash, worsted, scarlet
Boots (officers' pattern)	Socks, black	Socks, black	Dress cords, silk
	George boots	George boots	Socks, black
			George boots

(3) Other Ranks

Band SNCO	SNCO Bugler	Band Corporal and Musician	Corporal Bugler and Bugler
Cap (Note 4)	Сар	Cap (Note 4)	Сар
Tunic (Note 1)	Tunic (Note 1)	Tunic (Note 1)	Tunic (Note 1)
T-shirt	T-shirt	T-shirt	T-shirt
Trousers, blue (thick stripe)	Trousers, blue (thin stripe)	Trousers, blue (thick stripe)	Trousers, blue (thin stripe)
Braces	Braces	Braces	Braces
Gloves, white (Note 2)	Gloves, white (Note 2)	Gloves, white (Note 2)	Gloves, white (Note 2)
Locket union (gold plated)	Locket union (gold plated)	Locket union (gold plated)	Locket union (gold plated)
Belt, white (plastic)	Belt, white (plastic)	Belt, white (plastic)	Belt, white (plastic)
Sash, worsted, scarlet	Sash, worsted, scarlet	Socks, black	Dress cords, worsted
Socks, black	Dress cords, worsted	George boots	Socks, black
George boots	Socks, black		George boots
	George boots		

c. **Decorations/Medals**

- (1) Collar and/or broad riband.
- (2) Up to 4 stars of orders.
- (3) Up to 3 neck decorations.
- (4) Medals.

- 1. Prince's badge to be worn by all ranks in receipt of the award. All Musicians and Buglers serving in Portsmouth Band (including the Director of Music, Bandmaster and (Corps) Drum Major) to wear the "Royal Band" flash. Anodized letters "RM" and collar badges to be worn (officers and WO1s wear anodized & silver collar badges).
- 2. Gloves may be omitted in summer if ordered by the Senior Officer present.
- 3. Swords are carried on parade or when ordered.
- 4. WO2 Bandmasters, (Corps) Drum Majors and all Musicians serving in Portsmouth and CTCRM Bands are to wear the appropriate cap badges with royal cyphers (not Buglers).
- 5. Bugle Majors to wear silk dress cords (not WO1 Buglers).
- 6. Additional information regarding No. 1A Dress is located at Annex 40G.









Fig 40G-5b. Sergeant Bugler







40G-28 June 2016 Version 4

6. 1AS Dress - Regimental Blue Dress

a. Occasions for Wear

- (1) Occasions of duty or minor ceremonial.
- (2) Other occasions as ordered (including orchestras, small ensembles etc).

b. **Description**

(1) Officers

Director of Music (Note 1)
Cap (officers' pattern) (<u>Note 8</u>)
Tunic, No 1 Blues (officers' pattern) (Note 2)
Trousers, blue (thick stripe)
Braces
Lanyard, blue (officers' pattern)
Sam Browne (with Frog) (Note 3)
Shirt, white, long sleeved
Tie, black
Socks, black
Shoes (officers' pattern)
Gloves, brown, cape (Note 4)

(2) WO1s & Appointed Ranks

Warrant Officer (Class 1) (Note 1)	Bandmaster (Note 1)	Drum Major	Bugle Major
Cap (officers' pattern) (Note 8)	Cap (<u>Note 5</u> & <u>Note</u> <u>8</u>)	Cap (Note 5 & Note 8)	Cap (Note 8)
Tunic (WO1 pattern) (Note 2)	Tunic (Note 2)	Tunic (Note 2)	Tunic (Note 2 and Note 9)
T-shirt	T-shirt	T-shirt	T-shirt
Trousers, blue (thick or thin stripe)	Trousers, blue (thick stripe)	Trousers, blue (thin stripe)	Trousers, blue (thin stripe)
Braces	Braces	Braces	Braces
Sam Browne (with Frog) (Note 3)	Sword belt, brown (Note 3)	Sword belt, brown (Note 3)	Sword belt, brown (Note 3)
Lanyard, blue (officers' pattern)	Sash, worsted, scarlet	Sash, worsted, scarlet	Sash, worsted, scarlet
Socks, black	Socks, black	Socks, black	Dress cords, silk

BRd 3(1)

| Gloves, brown, cape (Note 4) |
|------------------------------|------------------------------|------------------------------|------------------------------|
| Shoes (officers' pattern) | Shoes, black
(Note 6) | George boots | Socks, black |
| | | | Shoes, black (Note 6) |

(3) Other Ranks

Band SNCO	SNCO Bugler	Band Corporal and Musician	Corporal Bugler and Bugler
Mu	sical instrument(s) acco	rding to category (Note	<u>7</u>)
Cap (<u>Note 5</u> & <u>Note</u> <u>8</u>)	Cap (Note 8)	Cap (<u>Note 5</u> & <u>Note</u> <u>8</u>)	Cap (Note 8)
Tunic (Note 2)	Tunic (Note 2)	Tunic (Note 2)	Tunic (Note 2)
T-shirt	T-shirt	T-shirt	T-shirt
Trousers, blue (thick stripe)	Trousers, blue (thin stripe)	Trousers, blue (thick stripe)	Trousers, blue (thin stripe)
Braces	Braces	Braces	Braces
Belt, cloth	Belt, cloth	Belt, cloth	Belt, cloth
Sash, worsted, scarlet	Sash, worsted, scarlet	Socks, black	Dress cords, worsted
Gloves, white (Note 4)	Gloves, white (Note 4)	Gloves, white (Note 4)	Gloves, white (Note 4)
Socks, black	Dress cords, worsted	Shoes, black (Note 6)	Socks, black
Shoes, black (Note 6)	Socks, black		Shoes, black (Note 6)
	Shoes, black (Note 6)		

c. **Decorations/Medals.** Medal ribbons.

- 1. When conducting concerts, orchestras and ensembles etc, Directors of Music and Bandmasters are to wear Mess Dress or Frockcoat.
- 2. Prince's badge to be worn by all ranks in receipt of the award. All Musicians and Buglers serving in Portsmouth Band (including the Director of Music, Bandmaster and (Corps) Drum Major) to wear the "Royal Band" flash. Anodized letters "RM" and collar badges to be worn (officers and WO1s wear anodized & silver collar badges).
- 3. Cloth belt (blue) to be worn if ordered.



- 4. Gloves may be worn outdoors in winter.
- 5. WO2 Bandmasters, (Corps) Drum Majors and all Musicians serving in Portsmouth and CTCRM Bands are to wear the appropriate cap badges with royal cyphers (not Buglers).
- 6. Females may wear 'Gibson' shoes or male equivalent shoes at their own discretion.
- 7. Tuba and euphonium players to wear blue bass apron with gold braid.
- 8. Caps not worn when performing inside unless ordered. Caps worn when performing outside (e.g. Royal Garden Parties).
- 9. Bugle Majors to wear silk dress cords (not WO1 Buglers).

Fig 40G-6a. Musician







Fig 40G-6b. Musician (Violin/Viola)

(a) Without Left Collar Badge

(b) Playing Position





7. 1AW Dress - Tropical Ceremonial Dress

a. Occasions for Wear

- (1) When receiving The Sovereign, other crowned heads or heads of state.
- (2) When receiving royalty unless ordered to the contrary by the relevant senior officer.
- (3) Full ceremonial state events as ordered.
- (4) Inspections by Flag and General Officers.
- (5) Funerals, Courts Martial, parades and other appropriate ceremonial events.

b. **Description**

(1) Officers

Director of Music
Helmet, Wolseley pattern
Plate, helmet, officers' pattern (Note 1)
Ball ornament, officers' pattern
Chain (stay), chin, gold plated
Tunic, white (officers' pattern) (Note 2 & Note 3)
T-shirt, plain, white
Trousers, ceremonial dress, white
Braces, white
White gloves
Baton
Sash, waist, crimson
Sword & steel scabbard (short sword knot - gold) (Note 3)
Sword straps (1 short, 1 long - gold)
Sword waist belt (worn under crimson sash)
Socks, white
Shoes, white

(2) WO1s & Appointed Ranks

Warrant Officer (Class 1)	Bandmaster	Drum Major	Bugle Major
Helmet, Wolseley pattern	Helmet, Wolseley pattern	Helmet, Wolseley pattern	Helmet, Wolseley pattern
Plate, helmet, officers' pattern (Note 1 & Note 4)	Plate, helmet, gold plated (Note 1)	Plate, helmet, gold plated (Note 1)	Plate, helmet, gold plated
Ball ornament, officers' pattern	Ball ornament, gold plated	Ball ornament, gold plated	Ball ornament, gold plated
Chain (stay), chin, gold plated	Chain (stay), chin, gold plated	Chain (stay), chin, gold plated	Chain (stay), chin, gold plated
Tunic, white (officers' pattern) (Note 2 & Note 3)	Tunic, white (Note 2 & Note 3)	Tunic, white (Note 2 & Note 3)	Tunic, white (Note 2, Note 3 & Note 4)
T-shirt, plain, white	T-shirt, plain, white	Dress belt (Note 5)	Dress cords, silk
Trousers, ceremonial dress, white	Trousers, ceremonial dress, white	T-shirt, plain, white	T-shirt, plain, white
Braces, white	Braces, white	Trousers, ceremonial dress, white	Trousers, ceremonial dress, white
White gloves	White gloves	Braces, white	Braces, white
Baton	Baton	White gauntlets (Drum Majors' pattern)	White gloves
Sash, waist, crimson	Sash, worsted, scarlet	Sash, worsted, scarlet	Baton
Sword & steel scabbard (short sword knot - gold)	Sword & steel scabbard (sword knot - white) (Note 7)	Sword & steel scabbard (short sword knot - white)	Sash, worsted, scarlet
Sword straps (1 short, 1 long - gold)	Sword belt and straps (1 short, 1 long - white)	Sword straps (1 short, 1 long - white)	Sword & steel scabbard (sword knot - white)
Sword waist belt (worn under crimson sash)	Socks, white	Sword waist belt (worn under tunic)	Sword belt and straps (1 short, 1 long - white) (Note 7)
Socks, white	Shoes, white	Socks, white	Socks, white
Shoes, white		Shoes, white	Shoes, white

(3) Other Ranks

Band SNCO	SNCO Bugler	Band Corporal and Musician	Corporal Bugler and Bugler
Mu	sical instrument(s) acco	ording to category (Note	<u>e 6</u>)
Helmet, Wolseley pattern	Helmet, Wolseley pattern	Helmet, Wolseley pattern	Helmet, Wolseley pattern
Plate, helmet, gold plated (Note 1)	Plate, helmet, gold plated	Plate, helmet, gold plated	Plate, helmet, gold plated
Ball ornament, gold plated	Ball ornament, gold plated	Ball ornament, gold plated (Note 1)	Ball ornament, gold plated
Chain (stay), chin, gold plated	Chain (stay), chin, gold plated	Chain (stay), chin, gold plated	Chain (stay), chin, gold plated
Tunic, white (Note 2 & Note 3)	Tunic, white (Note 2 & Note 3)	Tunic, white (Note 2 & Note 3)	Tunic, white (Note 2 & Note 3)
T-shirt, plain, white	Dress cords, worsted	T-shirt, plain, white	Dress cords, worsted
Trousers, ceremonial dress, white	T-shirt, plain, white	Trousers, ceremonial dress, white	T-shirt, plain, white
Braces, white	Trousers, ceremonial dress, white	Braces, white	Trousers, ceremonial dress, white
Sash, worsted, scarlet	Braces, white	Belt, cloth, white	Braces, white
Belt, cloth, white	Sash, worsted, scarlet	Socks, white	Belt, cloth, white
Socks, white	Belt, cloth, white	Shoes, white	Drum sling
Shoes, white	Drum sling		Bugle cord
	Bugle cord		Drum traces (white)
	Drum traces (white)		Drum sticks (white)
	Drum sticks (white)		Socks, white
	Socks, white		Shoes, white
	Shoes, white		

c. **Decorations/Medals**

- (1) Collar and/or broad riband.
- (2) Up to 4 stars of orders.
- (3) Up to 3 neck decorations.
- (4) Medals.

- 1. Directors of Music, Bandmasters and all Musicians serving in Portsmouth and CTCRM Bands are to wear the appropriate helmet plate with royal cyphers (not Buglers).
- 2. Gold on dark blue rank badges on white brassards (as appropriate), brass belt hooks, anodised buttons, letters "RM" and collar badges to be worn (officers and WO1s wear anodized & silver collar badges).



- 3. Prince's badge to be worn by all ranks in receipt of the award. All Musicians and Buglers serving in Portsmouth Band (including the Director of Music, Bandmaster and (Corps) Drum Major) to wear the "Royal Band" flash (brassard as appropriate).
- 4. Bugle Majors to wear silk Dress cords (not WO1 Buglers).
- 5. Drum Majors to wear miniature medals on dress belt.
- 6. Bass drummers to wear tiger skin and gauntlets. Tenor drummers to wear leopard skin and gauntlets. Tuba and euphonium players to wear white bass apron.
- 7. Cloth belt is optional.

Fig 40G-7a. Director of Music







Fig 40G-7b. Drum Major







Fig 40G-7c. Drum Major (Sword Position)







Fig 40G-7d. Band Corporal







Fig 40G-7e. Bugler







8. 1B Dress - Lovat Dress

a. Occasions for Wear

- (1) Inspections by Flag and General Officers.
- (2) Minor ceremonial occasions as an alternative to No. 1A Dress.
- (3) Courts Martial as appropriate.
- (4) Other occasions as ordered (Note 1).

b. **Description**

(1) Officers

Director of Music
Cap (officers' pattern)
Lovat suit (jacket and trouser) (Note 2)
Braces
Shirt, stone, long sleeved
Tie, braided, light khaki
Gloves, brown, cape (Note 3)
Sam Browne (with Frog)
Sword and scabbard, leather, brown (Note 3)
Lanyard, blue (officers' pattern)
Socks, black (Note 4)
Boots (officers' pattern)

(2) WO1s & Appointed Ranks

Warrant Officer (Class 1)	Bandmaster	Drum Major	Bugle Major
Cap (officers' pattern)	Cap (Note 5)	Cap (Note 5)	Cap (Note 5)
Lovat suite (jacket and trouser) (Note 2)	Lovat suite (jacket and trouser) (Note 2)	Lovat suite (jacket and trouser) (Note 2)	Lovat suite (jacket and trouser) (Note 2)
Braces	Braces	Braces	Braces
Shirt, stone, long sleeved	Shirt, stone, long sleeved	Shirt, stone, long sleeved	Shirt, stone, long sleeved
Tie, braided, light khaki	Tie, worsted, drab	Tie, worsted, drab	Tie, worsted, drab
Gloves, brown, cape (Note 3)	Gloves, brown, cape (Note 3)	Gloves, brown, cape (Note 3)	Gloves, brown, cape (Note 3)
Sam Browne (with Frog)	Sword belt, brown	Sword belt, brown	Sword belt, brown
Sword and scabbard, leather, brown (Note 3)	Sword straps (1 short, 1 long – brown)	Sword straps (1 short, 1 long – brown)	Sword straps (1 short, 1 long – brown)
Lanyard, blue (officers' pattern)	Sash, worsted, scarlet	Sash, worsted, scarlet	Sash, worsted, scarlet
Socks, black (Note 4)	Sword and scabbard, leather, brown (Note 3)	Sword and scabbard, leather, brown (Note 3)	Sword and scabbard, leather, brown (Note 3)
Boots (officers' pattern)	Socks, black	Socks, black	Dress cords, silk
	George boots	George boots	Socks, black
			George boots

(3) Other Ranks

Band SNCO	SNCO Bugler
Cap (Note 5)	Cap (Note 5)
Lovat suite (jacket and trouser) (Note 2)	Lovat suite (jacket and trouser) (Note 2)
Braces	Braces
Shirt, stone, long sleeved	Shirt, stone, long sleeved
Tie, worsted, drab	Tie, worsted, drab
Gloves, white (Note 3)	Gloves, white (Note 3)
Locket union (gold plated)	Locket union (gold plated)
Belt, white (plastic)	Belt, white (plastic)
Sash, worsted, scarlet	Sash, worsted, scarlet
Socks, black	Dress cords, worsted
George boots	Socks, black
	George boots

c. Decorations/Medals

- (1) Up to 2 stars of orders.
- (2) 1 neck decoration.
- (3) Medals.

- 1. No. 1B Dress is only to be worn by Directors of Music, Bandmasters, Drum Majors, Bugle Majors (Dress cords to be worn), HQBSRM SNCOs, Volunteer Band Instructors and designated RMBS personnel with authority from SO2 Band.
- 2. Prince's badge to be worn by all ranks in receipt of the award. All Musicians and Buglers serving in Portsmouth Band (including the Director of Music, Bandmaster and (Corps) Drum Major) to wear the "Royal Band" flash. Bronze letters "RM" and collar badges to be worn.
- 3. Swords are carried on parade or when ordered. Gloves are normally worn on parade and in winter but may be omitted in summer if ordered.
- 4. Lovat coloured socks may be worn purchased at own expense.
- 5. WO2 Bandmasters, (Corps) Drum Majors and all Musicians serving in Portsmouth and CTCRM Bands are to wear the appropriate cap badges with royal cyphers (not Buglers).

Fig 40G-8a. Bugle Major







9. 1C Dress - Lovat Undress

a. Occasions for Wear. Occasions of duty or minor ceremonial (Note 1).

b. **Description**

(1) Officers

Director of Music
Cap (officers' pattern)
Lovat suit (jacket and trouser) (Note 2)
Braces
Shirt, stone, long sleeved
Tie, braided, light khaki
Belt, cloth, lovat
Lanyard, blue (officers' pattern)
Socks, black (Note 3)
Shoes (officers' pattern)

(2) WO1s & Appointed Ranks

Warrant Officer (Class 1)	Bandmaster	Drum Major	Bugle Major
Cap (officers' pattern)	Cap (Note 4)	Cap (Note 4)	Cap (Note 4)
Lovat suite (jacket and trouser) (Note 2)			
Braces	Braces	Braces	Braces
Shirt, stone, long sleeved			
Tie, braided, light khaki	Tie, worsted, drab	Tie, worsted, drab	Tie, worsted, drab
Belt, cloth, lovat	Belt, cloth, lovat	Belt, cloth, lovat	Belt, cloth, lovat
Lanyard, blue (officers' pattern)	Sash, worsted, scarlet	Sash, worsted, scarlet	Sash, worsted, scarlet
Socks, black (Note 3)	Socks, black	Socks, black	Dress cords, silk
Shoes (officers' pattern)	George boots	George boots	Socks, black
			George boots

(3) Other Ranks

Band SNCO	SNCO Bugler
Cap (Note 4)	Cap (Note 4)
Lovat suite (jacket and trouser) (Note 2)	Lovat suite (jacket and trouser) (Note 2)
Braces	Braces
Shirt, stone, long sleeved	Shirt, stone, long sleeved
Tie, worsted, drab	Tie, worsted, drab
Belt, cloth, lovat	Belt, cloth, lovat
Sash, worsted, scarlet	Sash, worsted, scarlet
Socks, black	Dress cords, worsted
George boots	Socks, black
	George boots

c. Decorations/Medals: Medal Ribbons (Note 5)

- (1) Up to 2 stars of orders.
- (2) 1 neck decoration.
- (3) Medal ribbons.

- 1. No. 1C Dress is only to be worn by Directors of Music, Bandmasters, Drum Majors, Bugle Majors (Dress cords to be worn), HQBSRM SNCOs, Volunteer Band Instructors and designated RMBS personnel with authority from SO2 Band.
- 2. Prince's badge to be worn by all ranks in receipt of the award. All Musicians and Buglers serving in Portsmouth Band (including the Director of Music, Bandmaster and (Corps) Drum Major) to wear the "Royal Band" flash. Bronze letters "RM" and collar badges to be worn.
- 3. Lovat coloured socks may be worn purchased at own expense.
- 4. WO2 Bandmasters, (Corps) Drum Majors and all Musicians serving in Portsmouth and CTCRM Bands are to wear the appropriate cap badges with royal cyphers (not Buglers).
- 5. Medal Order: Medals may be worn for certain occasions eg. media events if ordered by the relevant senior officer.

Fig 40G-9a. Band Colour Sergeant - Female



10. 2A Dress - Formal Evening Dress "Mess Dress"

a. Occasions for Wear:

- (1) Official or public balls, dinners and evening receptions of a formal nature.
- (2) Full ceremonial evening events (Note 1).

b. **Description**

(1) Officers

Directors of Music
Cap/Side hat (Note 2)
Mess jacket, scarlet (Note 3)
Mess waistcoat, blue
Shirt, Marcella, white
Bow tie, black
Mess trousers, blue (thick stripe) (Note 4)
Socks, black
Wellington boots (Note 4)

(2) WOs & SNCOs

WOs & SNCOs (Males)	WOs & SNCOs (Females)
Cap (Note 5)	Cap (Note 5)
Mess jacket, scarlet (Note 3)	Mess jacket, scarlet (Note 3)
Mess waistcoat, blue	Cummerbund, black
Shirt, Marcella, white	Shirt, Marcella, white
Bow tie, black	Bow tie, black
Mess trousers, blue (thick or thin stripe)	Mess skirt, blue (Note 7)
Socks, black	Tights, black
Shoes, black (Note 6)	Shoes, court, black (Note 8)

(3) JNCOs, Musicians & Buglers

JNCOs, Musicians & Buglers	
Cap (Note 4)	
Tunic, No 1 Blues (Note 9)	
T-shirt	
Trousers, blue (thick or thin stripe)	

BRd 3(1)

Braces
Cloth belt
Dress cords, worsted (Buglers only)
Socks, black
Shoes, black (Note 10)

c. **Decorations/Medals**

- (1) Broad riband.
- (2) Up to 4 stars of orders.
- (3) One neck decoration.
- (4) Miniature medals.

- 1. Civilian equivalent is White Tie evening dress with medals and decorations as above.
- Side hat is an optional alternative for officers.
- 3. Prince's badge to be worn by all ranks in receipt of the award. All Musicians and Buglers serving in Portsmouth Band (including the Director of Music, Bandmaster and (Corps) Drum Major) may wear the "Royal Band" flash at their discretion.
- 4. Principal Director of Music and any other RMBS officers of Lt Col rank to wear overalls and spurs.



- 5. WO2 Bandmasters, (Corps) Drum Majors and all Musicians serving in Portsmouth and CTCRM Bands are to wear the appropriate cap badges with royal cyphers (not WO1s or Buglers).
- 6. Patent leather shoes may only be worn by male RMBS personnel when attending Mess functions. Not to be purchased at Crown expense.
- 7. Female Mess Undress skirt hem to be 5 cm from the floor 'black' tights to be worn.
- 8. Patent leather court shoes may only be worn by female RMBS personnel when attending Mess functions. Not to be purchased at Crown expense.
- 9. All Musicians and Buglers serving in Portsmouth Band to wear the "Royal Band" flash. Prince's badge to be worn by all ranks in receipt of the award.
- 10. Females may wear 'Gibson' shoes or male equivalent shoes at their own discretion.

Fig 40G-10a. Male







Fig 40G-10b. Female







40G-50 June 2016 Version 4

11. 2B Dress - Semi-Formal Evening Dress "Mess Undress"

a. Occasions For Wear

- (1) Dinner when 2A dress is not appropriate (Note 1).
- (2) Evening dances and entertainments (Note 2).

b. **Description**

- (1) **Officers**. As for No. 2A Mess except that Officers of Lt Col rank do not wear overalls or spurs but wear blue mess trousers instead (Note 2).
- (2) WOs, NCOS, Musicians and Buglers. As for No. 2A Mess Dress.

c. **Decorations/Medals**

- (1) Up to 2 stars of orders.
- (2) One neck decoration.
- (3) Miniature medals.



- 1. Civilian equivalent is black tie with medals and decorations as above.
- 2. Kilt with accourrements may, optionally, be worn by male personnel in place of blue mess trousers, black socks and shoes.
- 3. Overalls and spurs for entitled Officers are optional.

12. 2C (Band) Dress - Informal Evening Dress "Red Sea Rig"

a. Occasions for Wear. As an alternative to No. 1AS Dress when performing on band engagements (temperate or tropical climates) where guests are wearing No. 2B Mess Undress, No. 2C Red Sea Rig or civilian dress if authorised by the Mess President (Note 7).

b. **Description**

(1) Directors of Music & Warrant Officers (Note 1):

Directors of Music & Warrant Officers	
Shirt, short sleeved, white (Note 4)	
Shoulder Straps, white with anodised Letters 'RM' and badges of rank	
Cummerbund, red	
Mess trousers, blue (thick or thin stripe)	
Socks, black	
Shoes, black (Note 2)	
Cap (Note 6)	

(2) Other Ranks

Other Ranks (Note 3)	
Shirt, short sleeved, white (Note 4)	
Slides, shoulder strap, white (for letters "RM")	
Brassard, rank, white (<u>Note 5</u>)	
Cummerbund, red	
Blue trousers	
Socks, black	
Shoes, black (Note 2)	
Cap (Note 6)	

c. Decorations/Medals. None.

- 1. Directors of Music and Warrant Officers may wear Mess Undress if appropriate.
- Patent leather shoes are not to be worn.
- 3. SNCOs may wear No. 2C Dress in place of Mess Dress if performing as part of the ensemble at the discretion of the Director of Music.



- 4. Prince's badge to be worn by all ranks in receipt of the award (attached by Velcro).
- 5. Gold on red rank badges on white brassards to be worn (as appropriate). All Musicians and Buglers serving in Portsmouth Band to wear the "Royal Band" flash. Buglers do not wear the Drum badge.
- 6. Cap worn outdoors except when performing in an ensemble.
- 7. Refer to regarding wearing of "Red Sea Rig" during non-band performance setting.

Fig 40G-12a. NCOs, Musicians & Buglers



Fig 40G-12b. Musicians and Buglers (Portsmouth Band)



13. 3A Dress - Summer General Duty Dress "Half Lovats" (Shirt Sleeve Order)

a. Occasions for Wear

- (1) Semi formal day rig worn in camp and for day to day duties.
- (2) Worn by RMBS personnel as normal 'Daily Working Dress' in summer.

b. **Description**

Officers & WO1s	Other Ranks
Cap (officers' pattern)	Cap (Note 6)
Shirt, short sleeved, stone (Note 1)	Shirt, short sleeved, stone (Note 1)
Trousers, Lovat (not from Lovat suit)	Trousers, Lovat (not from Lovat suit)
Letters "RM", bronze (Note 2)	Letters "RM", bronze (Note 2)
Skirt, Lovat (females only)	Skirt, Lovat (females only)
Corps pattern belt (Note 3)	Corps pattern belt (Note 3)
Lanyard (officers' pattern)	Socks, black (Note 4)
Socks, black (Note 4)	Shoes, black (<u>Note 5</u>)
Shoes, black (officers' pattern) (Note 5)	

c. **Decorations/Medals.** None.

- 1. Prince's badge to be worn by all ranks in receipt of the award. All Musicians and Buglers serving in Portsmouth Band (including the Director of Music, Bandmaster and (Corps) Drum Major) to wear the "Royal Band" flash. Stone Shirts may be tailored at Crown expense for the following alterations:
- 2. Epaulette holes for letters 'RM'.
- 3. Shorten Shirt and/or Darts and Fitting (females only).



- 4. Worn in shoulder strap. Officers to wear bronze letters "RM" and rank insignia on slides.
- 5. Corps pattern belt to be worn with leather buckle over the left hip and silver buckle adjusted to fit centrally.
- 6. Females to wear 'barely black' tights with Lovat skirt.
- 7. Females may wear 'Gibson' shoes or male equivalent shoes at their own discretion. Court shoes may only be worn by female RMBS personnel (trained ranks only) with Lovat skirt.
- 8. WO2 Bandmasters, (Corps) Drum Majors and all Musicians serving in Portsmouth and CTCRM Bands are to wear the appropriate cap badges with royal cyphers (Buglers).






Fig 40G-13b. Skirt (Shirt Sleeves)



14. 3C Dress - General Duty Dress "Half Lovats" (Jersey Order)

a. Occasions for Wear

- (1) Semi formal day rig worn in camp and for day to day duties.
- (2) Worn by RMBS personnel as normal 'Daily Working Dress' in winter.

b. **Description**

Officers & WO1s	Other Ranks
Cap (officers' pattern)	Cap (Note 5)
Shirt, long sleeved, stone	Shirt, long sleeved, stone
Trousers, Lovat (not from Lovat suit)	Trousers, Lovat (not from Lovat suit)
Jersey, woollen, heavy (Note 1)	Jersey, woollen, heavy (Note 1)
Skirt, Lovat (females only)	Skirt, Lovat (females only)
Corps pattern belt (Note 2)	Corps pattern belt (Note 2)
Socks, black (Note 3)	Socks, black (Note 3)
Shoes, black (officers' pattern) (Note 4)	Shoes, black (Note 4)

c. **Decorations/Medals.** None.

- 1. Prince's badge to be worn by all ranks in receipt of the award. All Musicians and Buglers serving in Portsmouth Band (including the Director of Music, Bandmaster and (Corps) Drum Major) to wear the "Royal Band" flash. All other RMBS personnel to wear "Royal Marines Band Services" flashes.
- 2. Corps pattern belt to be worn with leather buckle over the left hip and silver buckle adjusted to fit centrally.



- 3. Females to wear 'barely black' tights with Lovat skirt.
- 4. Females may wear 'Gibson' shoes or male equivalent shoes at their own discretion. Court shoes may only be worn by female RMBS personnel (trained ranks only) with Lovat skirt.
- 5. WO2 Bandmasters, (Corps) Drum Majors and all Musicians serving in Portsmouth and CTCRM Bands are to wear the appropriate cap badges with royal cyphers (Buglers).
- 6. Raincoat worn when ordered (black on green rank/appointment slides to be worn on shoulder straps. Buglers/percussionists may only wear raincoats tucked in when carrying a Military Side Drum or Tenor Drum.









Fig 40G-14b. Skirt (JWH)







Fig 40G-14c. Raincoat



15. Maternity Uniform

a. Occasions for Wear

- (1) Maternity uniform is to be worn in place of Half Lovats when required.
- (2) Clothing options to be issued in accordance with Para 3814.

b. **Description**

Maternity Dress	Maternity Trousers
Cap (Note 1)	Cap (Note 1)
Dress (Note 2)	Shirt, maternity (Note 4)
Tights, 'barely black' or 'nude maternity'	Cardigan, maternity (<u>Note 5</u>)
Shoes, black (Note 3)	Trousers, Lovat (Note 6)
	Socks, black
	Shoes, black (Note 7)

c. **Decorations/Medals.** None.

- 1. WO2 Bandmasters and all Musicians serving in Portsmouth and CTCRM Bands are to wear the appropriate cap badge with cyphers (not Buglers).
- 2. Letters "RM" (bronze), rank and Prince's badge (white on khaki) only to be worn on the maternity dress (no shoulder flashes).
- 3. Gibson or court shoes may be worn.



- 4. Letters "RM" (bronze), rank and Prince's badge (white on khaki) to be worn on maternity shirts.
- 5. Rank, Prince's badge (black on green) and "Royal Marines Band Service" shoulder flashes or "Royal Band" flash (red on blue) to be worn on the maternity cardigan.
- 6. Previously issued Lovat trousers are to be altered to fit with elasticated panel. Replacement trousers to be issued on return to work following pregnancy.
- 7. Gibson shoes or male equivalent may be worn.

Fig 40G-15a. Maternity Dress







Fig 40G-15b. Maternity Trousers (Shirt)







Fig 40G-15c. Maternity Trousers (Cardigan)







40G-62 June 2016 Version 4